
THE ONE PAGE DUNGEON CODEX



Edited by Philippe-Antoine "Chatty DM" Ménard and Michael "Chgowiz" Shorten

Secrets of the Old City - A One Page Dungeon Level by Waysoftheearth

Background

Almost every inhabitant of The City has heard that it was built upon the ruins of an older place – indeed, evidence of the Old City is everywhere. And rumors of its hidden treasures persist, even now.

The histories recount that the Old City was buried by cataclysmic ashes long before The Kingdom grew up to resume the industry of these parts.

However, few among the wisest scholars know that the Old City was itself founded upon an even deeper ruin – a far more ancient and treacherous place. None now recall who the *Ancients* were, or what disaster befell them...

The Old City

The Old City now lies buried some 30' below The City, above. Its dilapidated streets now serve as a drainage system. The stink of rubbish and sewerage is pervasive throughout the dank tunnels, as are rats and centipedes.

Most of the Old City buildings are at least partially collapsed, and filled with rubble. Some few may yet be entered – as may scores of unexplored crawlways.

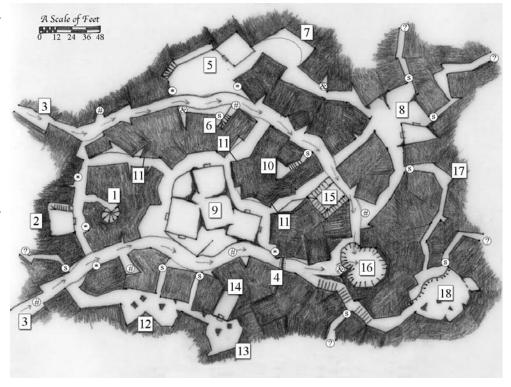
The two principal causeways have been shored-up by dubious stone work, and are dimly lit through the overhead sluice grates and by torches maintained by the City Guard. The remainder of the Old City is of far older stone work, and is unlit.

Map Legend

- (*) **Torch**. 1-2 lit, 3-4 guttering, 5-6 spent.
- (S) Secret Entrance. Hidden in the broken stonework.
- (?) **Unexplored Crawlway**. An opportunity for the referee to extend the Old City.
- (#) **Sluice Grate**. Drainage from The City's streets 20' to 30' overhead. A narrow grate that admits sewerage, storm water, and a dim shaft of daylight (or moonlight).
- (&) Yellow Mold. This hazardous growth is almost indistinguishable from other filth in the dark sewers.

Keyed Areas

- [1] **Entrance**. Spiral stair descends from the surface to a locked door. A sign on the door says "Keep Out".
- [2] **Guard House**. 3 bored **City Guards** are here, shuffling work rosters, cleaning gear, drinking coffee, and playing cards. They will object to PCs trespassing in the sewers, and may even try to arrest them.
- [3] Causeways. A foul 9" deep slick of city waste crawls toward area 16. Luckily, a 2' wide ledge is raised 3" above the filth along either side. Unluckily, it is slippery and broken in many places. Fallen stones make tiny, unsteady islands amid the horrid flow.
- [4] **Submerged Pit Trap**. The ledges are badly broken hereabouts, and a number of slippery "stepping stones" may tempt explorers. Hidden by the filthy runoff is a 10' deep, 6' wide fissure. Anyone slipping into it will vanish into the foul muck and risk drowning.
- [5] **Works Depot**. A large area mostly cleared of rubble. Tools and equipment suitable for maintaining the sewers is stored in a locked, dilapidated building.
- [6] **Thieves' Entry**. An unsteady stair hidden within a ruined building leads right up to a loose sluice grate. Shifting the grate aside a slim PC may access the sewer.
- [7] **Toad's Grotto**. A **Giant Toad** lurks beneath the filthy mire, likely attacking by surprise, and possibly swallowing whole. It submerges itself for protection. The grotto contains evidence of a recently eaten Goblin.




- [8] **Goblin Foothold**. A band of 12 **Goblins** have recently arrived in the sewers, but have already sent word to summon their cousins. They know of the toad and of the thieves. Their treasure is limited to the result of today's minor mischiefs in The City, above.
- [9] **Thieves' Den**. A gang of 7 **Thieves** hide out in this ruinous knot of free-standing Old City buildings. They may feign cooperation, but betray and rob the PCs given half a chance. They have amassed a modest hoard which is hidden in 2 separate stashes; a small locked chest of coins lies beneath a loose floor-board, and a sack of silver wear is hidden up a chimney chute. They know of and avoid the Ogre.
- [10] **Renegade's Stash**. A double-crossing thief stole the gang's prize loot and smuggled it here. His **Rot Grub** infected corpse still clings to a small lockbox that contains a small coin purse and an enchanted lantern.
- [11] **Trip Wire Traps.** Set by the thieves to warn them of visitors. Causes stones to topple off a wall with a clamour, possibly causing injury.
- [12] **Spiders' Ante**. A web-strewn cave littered with skeletal remains. 4 **Large Spiders** are hidden in dark recesses, watching over 23 un-hatched giant spider eggs. One of the dried corpses wears a silver ring, but an alluring gleam is visible ahead (see area 13).
- [13] **Spider's Lair**. Another web strewn feeding ground where a **Giant Black Widow** awaits. She will likely surprise from above and behind, possibly dragging her luckless victim into an dark tunnel to be devoured. The gleam visible from area 12 is from a brass helm. Former victims' goods make up the loot, but access to area 14 is the main prize.
- [14] **Old Gem Cutter's Workshop**. Forced entry into this Old City building may reveal a small trove of Old City vintage coin, uncut stones, as well as gem stones.
- [15] **Old Watch Tower**. The only access is via an open window space some 14' above (reachable by an Ogre). The tower contains a dark stair up to a condemned ruin in The City's poor quarter, where children sometimes play. Optionally, also leads down to dungeon level 2.

- [8] **Goblin Foothold**. A band of 12 **Goblins** have [16] **Drop Hole**. The causeway filth drops some 30' recently arrived in the sewers, but have already sent into a wretched cesspit (welcome to dungeon level 2).
 - [17] **Fugitive's Hideout**. A terrified **Girl** has escaped the Ogre's cook-pot (area 18) and hides in this tiny cave. A single shaft of light falls from an awkward crack between street cobblestones, 30' above. Her poor parents will pay a modest reward for her rescue.
 - [18] **Ogre's Lair**. A narrow ledge 20' above overlooks a grisly cave occupied by an **Ogre** and his pet **Worg**. A giant cook-pot in the middle of the cave is surrounded by children's shoes (former victims). 2 terrified **Boys** are penned in at the rear. The Ogre wears a stout ring mail shirt and carries a great flail, the Worg wears a collar that protects it from magic. If pressed, the Ogre throws black toadstools into his fire, creating a *stinking cloud* that he and the Worg are immune to, or upends his boiling cauldron. The Ogre's loot is children's dolls and toys, and the gear and coin of slain guards. The boys' poor parents will pay a pittance for their rescue.

Random Encounters		
2d6	Encounter	
2	1 Girl (escaped from the Ogre).	
3	d3+1 Boys (1-2 fleeing for their lives, 3-4 lost and afraid, 5 looking to become brave adventurers, 6 looking to join the thieves).	
4	d4+2 Thieves (1-2 heading to a job, 3-4 setting a tripwire trap, 5-6 returning from a job with loot).	
5	d4+2 City Guards (1-4 on patrol, 5 returning with wounded, 6 making dirty deal with local thieves).	
6	1d6 Giant Centipedes	
7	Rat Swarm of 4d6 x10 Rats.	
8	1d6 Giant Slugs	
9	d4+2 Goblins (1-3 scouting, 4 setting a trap, 5 disarming a trap, 6 hiding loot).	
10	1 City Surveyor (apparently surveying state of The City's foundations, but)	
11	1 Ogre (1-3 scouting, 4-5 heading out child-snatching, 6 returning with a child).	
10	1 Wight (tormented spirit of an Ancient that	

has found its way up from deeper levels).



Vekkoru, God of the Ghostly Pathways

Vekkoru was a legendary hero of a people now lost from memory. When at last he was slain, his Gods were heartbroken. Rather than allowing him to pass into the Heavens, they bestowed upon him a place in death - to guide and protect the spirits of the dead on their long journey to the afterlife. His tomb became a shrine, and his killer - the Night Hag, Greva - was sentenced to guard over his remains for all time.

Now, his people have vanished, and their Gods have faded. Only Vekkoru remains. As the pantheon died, so did the pathways to its afterlife. The spirits of the last of Vekkoru's people gathered around his barrow, but he could deliver them no longer. He remained trapped in this plane, tied to his tomb by the same magic which had bound his killer.

The hill above his shrine became a haunted place, its rocky crags thick with the ghosts of the fallen. To free Vekkoru and the tortured souls who surround him, his guardian must be destroyed and the ritual of binding undone.


Random Encounters

- Ghostly Procession (a line of wailing figures, groping and stumbling along as if in darkness)
- Phantom (touch causes glimpse of spirit's final moments of life. 50% chance of uncontrollable panic)
- Spectre (a visitor to the shrine, attracted by the spiritual upheaval)
- Wraith (same as Spectre)

General Note: Undead native to the Shrine cannot be turned

- **1. Vestibule**. A steep-walled sinkhole, 20 –30' deep, open to the sky and full of leaves and tumbled stones. (A) Small stone door, concealed by ivy and wedged ajar. Within are 2 charred skeletons. Carved in the floor before doorway to 2. is a bas-relief of a bear, wreathed in flame. Inscription above doorway, in forgotten tongue. (if deciphered: "Who shall lead us on the final path?") Speaking Vekkoru's name allows passage. Otherwise, touching door summons a Huge, bear-shaped Fire Elemental.
- 2. The Dead Shrines. Lit by eternal torches. Signs of combat in main hall...many green stone shards and splintered bone. Shrines A & B are darkened, no longer holy. (A) shrine of Zan, Lord of the Skies. Statue has gold inlay, some missing. (B) Minah, Goddess of the Hearth. Statue has jade details. (C) Vekkoru's Shrine. Statue has pearl eyes. West wall is lined with hundreds of eternal candles in many colors. A carving on the South wall shows a line of wretched souls moving through a burning wilderness. Above, the three gods of the shrines look down. Below each god is a small alcove. Placing candles of the correct color in each alcove (A gold, B green, C- white) opens a secret door to area 3. Placing the wrong candles or damaging the statues triggers a trap a horde of Petrified Skeletons begins to stream from hidden room (D.). (99 skeletons total. Covered in greenish mineral deposits. Treat as sturdier, double-strength Skeletons with stone clubs) The skeletons pursue only as far as the Vestibule.
- 3. Deserted Chambers. Abandoned rooms once used by caretaker priests. One holds 3 Phase Spiders and a desiccated corpse. A milky blue Etherweb Stone is hidden in the dust. Functions as a minor loun Stone, but cursed. Creates disturbances in the Ether. 20% chance per day of attracting 1-3 Phase Spiders at a random hour, day or night.(!)
- 4. The Graven wood. Lit by magic starlight. Elaborate stonework, carved to resemble a forest in exquisite detail. An illusion of a real forest shifts in and out of vision. This is the dream-realm of Daughter of the Leaves, a sylvan spirit allied with Vekkoru. Her domain has been invaded by a Spirit Naga a servant of Greva's mother. The power of its will corrupts the dream realm, and DotL cannot drive it out. ...When the party enters, ghostly forest animals attempt to lead them to DotL at her Stone Oak (A.). She begs them to kill her enemy, but cannot answer questions about rest of shrine. If Naga is destroyed, she rewards with healing, several useful scrolls, and by revealing the door to the Hall of Brides. If attacked, she disappears.
- ...The northern half of the wood is corrupted, its stone crumbling and dripping with slime. Wandering are 3-6 corrupted ghostly wolves. (Incorporeal Dire wolves) The Naga is at (B), coiled high in the branches. Below it sit two Yeth Hound servants and the withered corpse of a charmed warrior who starved to death. The Naga wears a valuable collar of gold and jade, and a rune-etched false tooth functions as a brooch of shielding. Warrior's corpse has adventuring gear and a magic shield.
- 5. Hall of the Brides. Lit by eternal candles. Alcoves hold sarcophagi, depicting Vekkoru's earthly brides. Damaging a sarcophagus causes the bride within to emerge as a Wight. A faceless, 7' "fertility figure" statue blocks the door to 6. If examined, her surface is crudely chiseled, but lips are smooth and polished. A watery basin at her feet holds semi-precious stones, small bits of jewelry, and odd coins. Stealing from basin animates statue as Clay Golem. Returning stolen items halts attack. Retreating to Graven Wood resets the golem. ... Placing a gift of 100+ gold value in the basin causes the statue to kneel and hold open its arms. Kissing the statue on the lips causes her to step aside and allow passage.
- **6. The Well of Sorrows.** Ringed by a descending stair. A stench rises from below. In the center, hundreds of moaning spirits swirl like a spiraling pillar, giving off a faint blue glow. Anyone touching the beam will be rended as if by a Blade Barrier. Each minute, 25% chance a spirit splits off from the spiral to approach the party. (treat as Phantom or Shadow, as desired)
- 7. Greva's Prison. The night hag, Greva, (Night Hag, mid-level Cleric/Sorceress) riding an Abyssal goat (treat as Nightmare) and carrying a magic, acid-tipped spear. She is aware of any intruders and will be waiting. Eager for knowledge, she pretends to parley, but will kill all regardless. If killed, she dissolves in a mist. (A) Three former victims, impaled on stone spikes, can animate at Greva's command. [Treat as Mummies] In North corner is a plain stone chair where Greva spends eternity. Tucked below is a box made from a mummified head, (holds gems) and a valuable magic tome. Greva has etched elaborate images on the walls with her spear. These are crude but truly disturbing artworks. Examining for too long may bring nightmares in days to come, and a chance of attracting the attention of one of Greva's sisters.
- **8. Tomb of the Gravegod.** Room is interior of massive red crystal geode, formed from Vekkoru's heart's blood. Floor of crushed shells. Sound of a slow heartbeat reverberates. In center, a large, pulsing heart made of ghostly fire hovers above a single candle. Items of gold and silver are heaped below. An impenetrable wall of spirits swirls around all of it. ... Greva's skeleton lies on a raised slab near entrance, staked through chest with a crystal spear. A rune-covered jar holds her withered organs, and allows Greva to resurrect after seven days. The Spear binds her to the shrine. Destroying both spear and jar causes spirits to draw back. Snuffing the candle releases Vekkoru's spirit with a grateful, echoing sigh. At this point, the entire shrine begins to creak and collapse. The party has 30 minutes to get out be sure escape feels urgent! If they are quick, they can grab whatever portable valuables the referee deems appropriate, as well as a magic bow, mace and talisman used by Vekkoru in life.

VALLEY OF THE NECROMANCER KINGS



1. SMALL CAVE: Low-ceiling and sandy floor. Many tracks. Faint sound of excavation comes from the west. Foul dog-smell drifts from east.

1A. HYENA LAIR: Unlit cavern, overwhelming stench of dogs. 6 trained Hyenas. In the many

gnawed bones littering the ground is 2d20sp.

2. ANTECHAMBER: Featureless. Excessive noise alerts occupants of areas 3 and 4.

3. UNFINISHED CHAMBER: 5 Zombies (Cleric Overseer in north passage) toil at the west wall of this rough chamber, tunnelling through the bedrock to the passage leading to 3A. The Zombies are equipped with various picks and shovels. The Cleric Overseer has standard equipment and 13gp. 3A. DEAD END: 6 Skeletons toil tirelessly against east end of passageway.

4. CULTIST DORMITORY: Formerly a worker's tomb. Alcoves contain open sarcophagi that cultists now use as rest areas. 14 Cultists. Each has a black cult robe, dagger, and 1d4x5gp.

5. STORAGE: Formerly a canopic jar storage. A number of barrels contain iron rations and a 6 locked trunks contain cult robes, weapon racks contain swords and maces.

6. WELL: Stone well leads to area 22. Oft-used as the cultist water supply. Water brackish and cloudy. Loud noises will attract 1-2 Lacedons from area 23. At the bottom of the well submerged in silt is a locked coffer that contains a Scroll of Transmute Rock to Mud, a Potion of Flying, and a ruby worth 50gp; being the items of a treasure hunter who sought to bypass the cave-in at E5 but was

killed by Lacedons years ago.

7. PLUNDER STORAGE: Items plundered from caravan raids: Tack and harness, tents, camping gear, several crates of adventuring gear and other odds and ends may all be found here

8. ADEPT'S CHAMBER: This small tomb now serves as a dormitory for four Dark Adepts who have risen from being mere cultists. Dark Adept #1 (+1 Mace), Dark Adept #2 (+1 Dagger), and Dark Adept #3 (+1 Shortsword). The fourth has become a Wight that now is down in 8A. So far, the Wight has not attacked its former companions. Each of the Dark Adepts wears cult robes, standard equipment plus 1d4x10gp each.

8A: WIGHT LAIR: Tunnel slopes down to this chamber. Wight. Standard treasure and +2 Scimitar.

EMPTY MAUSOLEUM: Sand from the valley has blown in here from the NE. Faded frescoes depict the golden age of the Necromancer Kings.

10. COLLAPSED ROOM: East section of this chamber is filled with scree that tapers to the roof.

11. CATACOMBS OF THE NECROMANCER CULT: These stone steps lead up into the deeper reaches of the valley. Two ancient statues of Necromancer Kings guard the stairs. There is a double

chance of wandering monster in this area during the day, triple chance at night.

12. GHOUL WARREN: This large tomb is now home to 12 Ghouls and 2 Ghasts. The eastern alcoves open onto the valley wall at £3. The main door in south wall is made of stone and is locked.

Balagos in area 14A has the key. A large mountain of bones dominates the floor of this chamber, an

extensive search reveals +1 Elven Chain, +1 Shield, +2 Longsword and 29gp.

13. ANTECHAMBER/TRAINING AREA: Training area for Sarixx from area 15. Swords and daggers

of every type rest on wall-mounts along the SE and SW walls.

14: THE NECROMANCER'S STUDY: This room is always guarded by 5 skeletons (falchions, shields, plate armor). A large stone slab dominates the centre of the room upon which are various books, implements and devices relating to the black arts. A bookshelf occupies the south wall and contains similar information on necromancy and mummification rites (worth 500gp).

14A: BALAGOS' CHAMBER: Furnished room with a bed, a small table and chair as well as a locked chest in NW corner. Balagos the Necromancer (ring of wizardry, wand of magic missiles, wand of lightning) and Kerxit, his Quasit familiar are located here when not in areas 14 or 19. The chest contains Balagos' spellbook, Darghul's spellbook (see area 17B), extra material components, and spare clothing. Balagos owns the key to the chest and the key to area 12. If Kerxit is slain, Balagos advances from the 'middle aged' to the 'old' age category and loses 2 levels.

15. ASSASSIN OF THE NECROMANCER CULT: Sparsely furnished with a straw mattress, a chest, and a table and chair. Trapped chest contains 5 vials of spider poison, a potion of poison as well as a

number of courtesan's gowns. Private chamber of Sarixx the Assassin (+1 leather armor, cloak and boots of elvenkind, dagger of venom, +2 shortsword, Figurine of Wondrous Power - Golden Lions).

16/16A. DRY WELL & SPIDER LAIR: A dry well leading down to area 16A. 3 Giant Spiders were brought in by Sarixx who farms their poison. Two live in area 16A and the third on the ceiling above the well in area 16. It will drop onto anyone that descends inside the well. Standard Treasure at 16A. 17. STATUE: Secret door hidden behind statue. Activated by pressing the statue's left eye.
17A. CANOPIC STORAGE: Fresh organs occupy canopic jars within a marble basin. 17B. DARGHUL'S CHAMBER: Darghul, second of the Triumvirate lays here in a desperate bid to overcome a magical wasting disease and become immortal. Instead of creating Darghul as a mummy, Balagos turned Darghul into a Son of Kyuss. 6 zombie cultists also guard this chamber.

18. ANCIENT GALLERY: Four stone statues of the Necromancer Kings stand here. The statues are in fact 4 inert Stone Guardians and if anyone not wearing cultist robes enters, they attack.

19. THE NECROMANCER CULT: 14 cultists reside here having recently marvelled at Darghul's transformation. At night, Balagos conducts necromantic rites in this chamber with the Dark Adepts from area 8. A silver ring on the statue's finger is a Ring of Invisibility. The Spectre of Ungoth's last vizier lives within the statue, attacking anyone who tries to steal the ring. 20. TRIUMVIRATE CHAMBER: Meeting chamber for the Triumvirate. Long oaken table with only three chairs. 10 skeletons (falchions, shield and plate armor) stand to attention along the west wall.

This area is off-limits to cultists. Various plans for expansion and conquest are strewn on the table.

21A to F. PRISON: Holding area for prisoners of interest and captured PCs. 21A: Troll Gaoler lairs here, having moved from the cave at area 22. Scattered in this filthy chamber is the gaoler's keys and the possessions of any prisoners. The Troll disposes bones and waste in the fissure at 21B.

Mercia the Cleric from New Tyrsis is imprisoned at 21C. 21D-21F Are empty.

22. LIMESTONE CAVE: This cave situated 50 feet above the valley floor. Excessive noise will attract 1d4 Lacedons from area 23. Natural stone steps lead down to a murky pool.

23. SUBMERGED TOMB: A minor cave-in has caused this tomb to flood with water. The dead resting within are unquiet and have arisen as 12 Lacedons. Standard treasure for each. 24. THE NEW NECROMANCER KING: A stone slab dominates the centre of the room and bookshelves containing necromantic lore occupy the north and west wall (as area 14). A finished, but inanimate Flesh Golem lays on the slab. Manse the Deathpriest (Rod of Thunder & Lightning (or equivalent), Flesh Golem Manual (or equivalent), +2 Shield, +3 Chain) carries the blood of demons in

his veins, sits at a desk in the NW. If necessary, Manse strikes his rod on the floor, alerting the Lacedons from area 23, the Skeletons from area 20 and then tries to activate the Flesh Golem. 25. MANSE'S CHAMBER: Largely unadorned except for a pentagram ringed with candles on the floor. Owing to his heritage, this is where Manse meditates instead of sleeping. Mercia's Staff of

floor. Owing to his heritage, this is where Manse meditates instead of sleeping. Mercia's Staff of Healing stands in the SW corner. A glyph of warding guards a chest containing priest robes, a Periapt of Foul Rotting (which formerly belonged to Darghul) and 1000pp.

26. WELL: If alerted by Manse, the Lacedons arrive from here. Water Weird. No treasure.

27. SENESCHAL OF THE TRUE KING: A Crypt Thing sits on a throne atop a dais as the final guardian to Ungoth's sanctum. The Crypt Thing uses his ability to teleport those worthy enough to area 28 after inscribing Ungoth's Mark on their forehead. So far, the Crypt Thing has not allowed Manse or any of the others to pass. The Crypt Thing is immune to turning. No treasure. 28. CHAPEL OF SHADOW: Richly appointed chamber with black velvet curtains along N, W and S walls. The stone sarcophagus is where **Ungoth** reclines during rest and Astral Projection. Hidden in the curtain folds are 16 Shadows that attack any group not bearing *Ungoth's Mark*. Candelabra and object d'art are worth 9000gp. Behind the west curtain above the dais is a *Mirror of Mental Prowess*. 29. THRONE OF THE TRUE KING: Ungoth the Deathless (Robes of the Black Archmagi, Staff of Power, *Mirror of Life Trapping*) resides on his throne. In the east alcoves stand 13 Skeleton Warriors (+1 plate, +1kopesh) and Sothgar the Death Knight (+3 Plate, +5 Defender). A secret tunnel leads deeper into the valley. Anyone not bearing Ungoth's Mark are attacked immediately.

29A: UNGOTH'S TREASURY: 50,000gp in coins & jewels, and the following magical items: a Holy Avenger, 2 weapons, 1 rod, 1 armor, 1 ring, 1 staff, 6 potions, 3 scrolls and 5 wondrous items.

29B. READING ROOM: Bookstands contain: Ungoth's spellbook and a Book of Infinite Spells. Alarmed stone chest contains the 13 Circlets belonging to the skeleton warriors in area 29.

The Runner Ups

These dungeons were the top of the Judges Picks, after we had picked the top 3 winners. Each of these represents an outstanding dungeon, certain to appeal to most everyone. These entries earned a prize each. The category that they won in is as the Judge picked it:

Best Hack-n-Slash: The Gray Goblin Warrens - Christopher Brackett

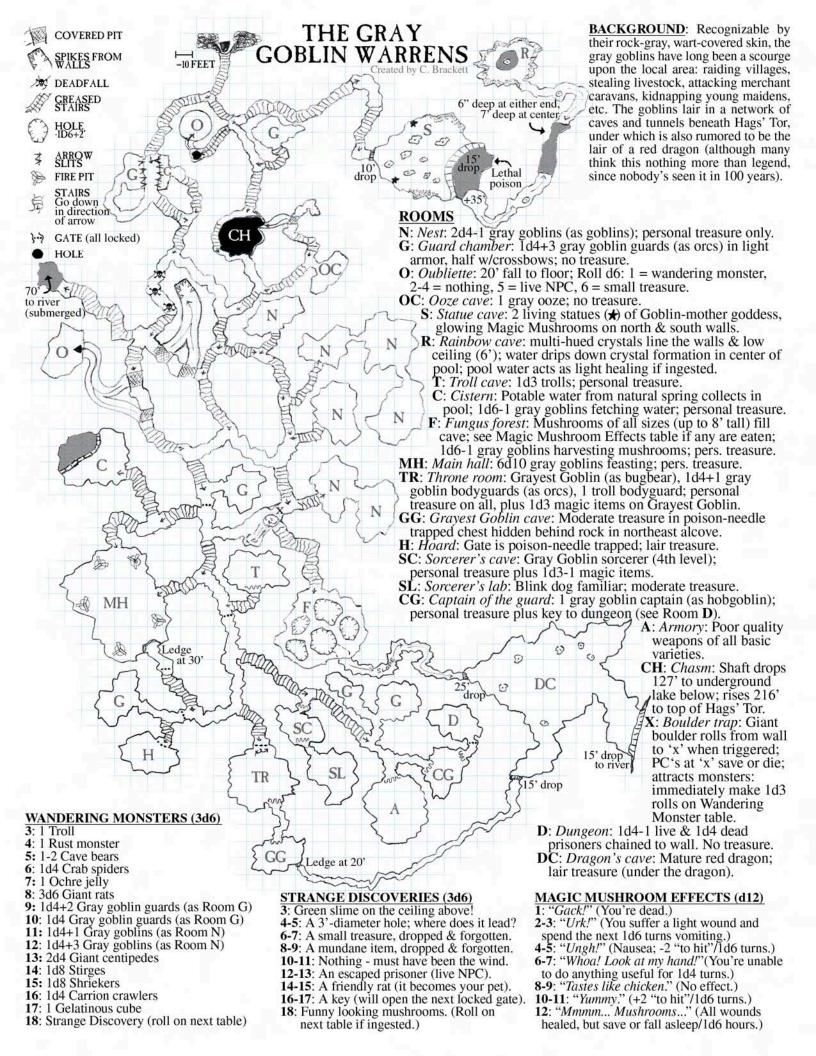
Best Non-Fantasy Entry: The Horror of Leatherbury House - Michael Wolf

Best Pub: Arendt's Old Peculiar- Antti Hulkkonen


Best Replayable Entry: The Infinite Tower - James E. Raggi IV

Best Retro Use of 30x30 Space: Megadungeon of the Mad Archmage Gary Stu - Adam Thornton

Best Silly Dungeon: Maze of NAMCAP - Patrick Riley



he Horror of Leatherbury House



Introduction:

The investigators arrive at Leatherbury House in the early evening. A short gravel walk leads to the front porch. The house is in a bad state of disrepair and the front porch is partly overgrown with ivy. A large dead willow tree, stands right next to the house.

Room Kev:

1. Front porch. The front porch of the mansion is partly overgrown with ivy. Both entrances to the house are locked. The windows have been boarded up. No sounds can be heard from within the house.

2. Staircase: The staircase leads up to the second floor. The door to the living room is closed but unlocked. The floor is thickly covered in dust and there are a lot of cobwebs in the corners of the room and the staircase. When the players first enter this room, footsteps can be heard that seem to come down the stairs but nothing can be seen. There's a chance of 15+ on a d20 that one of the steps of the staircase breaks when a player step on it. This is automatic when two players step on the same step at the same time.

3. Living room: The living room contains several comfort chairs that are covered with white linen sheets. The large open fireplace on the right wall obviously hasn't been lit for ages. On a small coffee table in the corner of the room lies a leather-bound book. When someone opens it, the pages turn to dust. When a player examines the fireplace closer, it suddenly starts burning poker is missing from the fireplace. Two crossed longswords are hanging above the fireplace.

4. Foyer: This large room contains a couple of comfort chairs covered with white-sheets, a large grandfather clock and the fireplace on the left wall. On a roll of 15+ on a d20 scratching sounds from above can be heard. When the players stay in the room to examine it more closely, a swarm of bats comes flying down the chimney and out of the fireplace, attacking the players. Strangely the bat corpses disappear after a few minutes leaving no traces.

5. Porch: The porch on the left side of the house is in slightly better condition than the one in the front.

6. Dining hall: The dining hall is dominated by a large dining table surrounded by six heavy chairs. On the far side of the room there is a large cupboard. The furniture is covered by large greyish-white linen sheets. Everything is covered by a thick layer of dust. Four zombies are standing in the middle of the hall, clothed in servants' livery. They don't move or attack as long as the cobwebs but otherwise unremarkable. players keep a distance of at least one yard. The cupboard contains various dishware and silver cutlery.

7. Kitchen: In the kitchen two undead dogs guard the door attacking anyone who enters. The cupboards contain normal kitchen utensils and spoiled food. The steel door to the cellar is locked and can only be opened with the key that hangs on a chain around Robert's neck. Even brute force won't open that door.

8. Storeroom: This storeroom contains two empty barrels and several cup-

Background:

It's the year 1889. A group of investigators has been contacted by Lady Catherine Westmoreland. She is the heir to Leatherbury House, a mansion in the country, that has been abandoned by her family for over 50 years now, and the locals believe that the house is haunted. Lady Catherine wants the investigators to look into this.

Lord Winston Leatherbury had made quite a fortune in his early years and after the death of his wife his interest turned to the occult. His only son Robert was a good-for-nothing that spent his father's money on women and gambling. One evening Robert lost a lot of money in a game and so he asked his father for money. Lord Winston was outraged and told him that he won't be paying for any of his escapades again. The discussion got heated and then Robert struck his father down with a poker. He panicked, dragged the lifeless body down to the cellar and bricked him up behind a wall, not realizing he was still alive. When Lord Winston awoke he screamed for help but nobody could hear him. With his last breath he uttered a terrible curse. Shortly after that several servants died in accidents in the house and finally Robert fell ill and died shortly thereafter. A few weeks the dead servants and Lord Winston's son rose again from their graves, bound by the curse to defend Lord Winston's fortune even in death...

boards with spoiled food. Aside from that the room contains two female zombies that attack the players as soon as they enter the

9. Bathroom: This bathroom contains a bathing tub, a toilet and a bathroom sink. The first time anyone opens the water-tap blood gushes out.

10. Hallway: The hallway on the upper floor is empty aside from three paintings on the right. The paintings are portraits of Lord Winston Leatherbury, his beloved wife Elenore and their son Robert when he was approximately six year old. When the players pass these portraits the faces start slowly to change into terrible grimaces. When examined closer, the paintings start floating from the wall, arms with clawed hands emerge from the picture frames and start attacking.

11. Master bedroom: This was obviously the bedroom of Lord Winston and his wife. A large bed stands in the middle of the room. Although the room hasn't been used for many years it still is in a surprisingly good condition. On a roll of 10+ on a d20 the silvery laughter of a woman can be heard. On the nightstand lies a small bronze key. The armoires contain old and half-rotten clothes.

with an explosive flame possible hurting the player that examined it. The 12. Robert's bedroom: The walls are covered in dried blood and all the furniture has been smashed. When the players enter the room, the shadows seem to grow even darker. Then suddenly an elite zombie (Robert warped by his father's curse) and two zombies attack the players out of the shadows. Robert carries a iron key on a chain around his neck. His father's musket pistol causes double damage against him but not the other zombies. In the remains of the furniture Robert's diary can be discovered that reveals what he has done!

> 13. Study: The walls of the study are covered by bookshelfs that contain hundreds of books. Lord Winston was a learned man and had books about several fields of study from the natural sciences to the occult. In the middle of the room stands a large desk. The desk is locked but can be opened with the key found in the bedroom (see room 11). The desk contains various papers, a golden pocketwatch, a silver locket containing a portrait of Elenore Leatherbury and a musket pistol and some blackpowder and 2d6 balls.

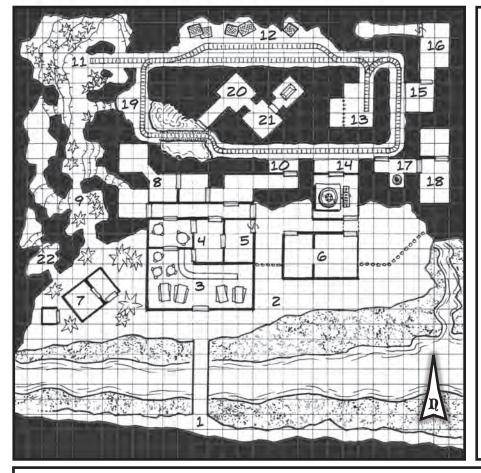
> 14, 15. Bathrooms: The bathrooms in the upper floor are dusty and filled with

16. Cellar: The cellar contains several shelves along the walls filled with the remains of rotten food. A wine rack stands before the back wall of the room. A closer examination shows that the wine rack contains d20 bottles of expensive wine and that the wall behind it has a different texture than the rest of the walls. When the players move the rack from the wall, a wraith (Lord Winston) appears from behind the wall and attacks them. The locket of his wife (see room 13) can keep him at bay and he disappears as soon as the sun is up again. When he is defeated he reappears on the next night. He can only be laid to rest by burying his remains that can be found behind the wall.

Arendi's Old Peculiar



 Because you really can't survive on water and rations alone -(Dedicated to all those players who'd rather squirrel away their hard-earned gold in hollow tree stumps than treat their characters to something nice every now and then... and a bunch of others, I guess.)



For many, Venerable Arendt was a saint. He led a simple life in a cave in Blackwater Gorge, a deep, narrow fissure in the hills, yet many people made the arduous journey to visit him. His underground garden was a wonder, his magnificent railway a mechanical marvel unheard of outside the grandest dwarven mines. What made him legendary, however, was the sublime, invigorating drink he brewed from the aromatic *kurá* beans in his garden. Arendt's hot *kurá* was bliss in a cup, a delicacy without peer. But alas, Venerable Arendt is no more.

Decades after his passing, a band of goblins took over Arendt's caves. Led by Boss Hog, a smart (for a goblin) and industrious individual, the band discovered some of Arendt's secrets and opened an establishment for selling $kur\acute{a}$ – at exorbitant prices. While their version is a mere shadow of what Arendt brewed, many patrons have become thralls to the addictive drink... and

Boss Hog Gob's Hot Slop Shop (as it is now called) has become a lucrative (if seedy) business.

Random patrons:
1 2d4 kobolds
2 2d4 goblins
3 1d6 orcs
4 1d4 ogres
5 1d3 trolls
6 An NPC party
(Note: The patrons
tolerate each other
– anything for kurá!)

Misc. encounters:

1 Assorted vermin

2 Boss Hog + 1d6
goblin workers

3 1d4 escaped
giant rats

4 Ån NPC party on a spying mission5 A runaway cart6 1d6 giant bats Brew of the day:
1 Abdo's Black Bile:
Belch acid for
about an hour.
2 Lord Hastings'
House Blend:

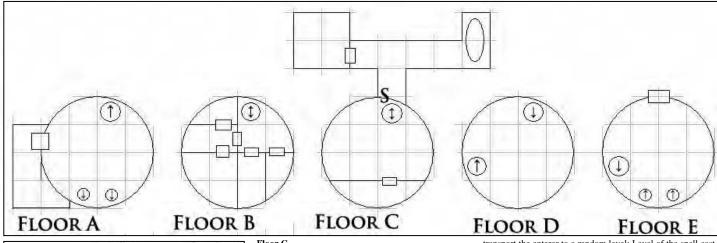
2 x speed, 10 min. 3 *Egnoran's Bliss:* Become lethargic for 1-2 hours.

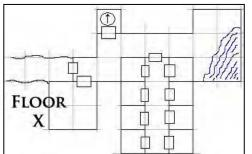
Note on style: While not dead serious, "Arendt's Old Peculiar" is by no means a comedy dungeon. Attempting to loot or trash the place should lead to disaster for the PCs. The patrons and employees may tolerate a well-behaved PC party, but troublemakers will be dealt with... brutally.

Note on treasure: There's very little gold and just a few magic items in the dungeon, but clever PCs could make a killing with kurá – it is a valuable commodity if they manage to cart it to civilization.

- 1 Blackwater Gorge: A narrow ledge descends from the surface. Halfway to the bottom, a bridge spans the chasm. Most of the time, 2d6 patrons loiter on the bridge in a semi-orderly queue, waiting to be admitted in to the *kurá* shop (#3).
- 2 The Yard: A covered ledge cut into the cliff face. The larger buildings reach the ceiling, some 30' above. The W end is overgrown with *kurá* plants. In the E end is a storage area, separated by a 10' tall wooden fence.
- 3 The Common Room: A smoky, dimly lit hall strewn with crude tables, stools and benches. Gorra the troll bouncer guards the front door and maintains order, while 3 goblins serve bowls of *kurá* to the patrons. The place is usually packed. The small private room at the back is reserved for important (or potentially dangerous) guests.
- 4 The Kitchen: A crude fireplace with several pots of boiling water; copper kettles for brewing drinks; open kegs of the latest batch from the warehouse; piles of mismatched earthenware bowls for serving hot *kurá*.
- 5 The Office: Boss Hog the goblin proprietor keeps his ledgers here (the entries are gibberish he can't write). A stone block on the E wall can be pushed aside, opening a crawlway out. A bag of coins is hidden under a loose flagstone in the NW corner.
- 6 The Warehouse: Sacks of beans and kegs of ground *kurá*. The NE door opens under the arch of a gateway connecting the house to the one on the north.
- 7 The Huts: The stench of unwashed goblin workers hangs heavy in these ramshackle sleeping huts. Straw, trash, and animal hides cover the floors.
- 8 Side Chambers: These small rooms, carved by idle hands suffering from a severe caffeine rush, serve no practical purpose. They are full of trash and vermin. Lazy goblins hide here when they're in the mood for shirking their duties.
- 9 The Caverns: Natural caves with an uneven, rocky floor. Some *kurá* plants try to thrive in the dim light trickling in from both north and south.
- 10 The Platform: A small, raised alcove opens into the main railway tunnel. Boss Hog leaves for his frequent inspection tours from here.
- 11 The Plantation Cave: A large cave lit by a single, huge, glowing mushroom in the centre. The best *kurá* plants grow here. A gargantuan toad too large and lazy to leave eats the *kurá* berries, then regurgitates the beans and spews them out. A troop of goblins scurry about, picking the beans from the pools of bile (and sometimes end up on the toad's menu, to the amusement of their co-workers).
- 12 The Roastery: Rahra the troll roasts the beans (carted from #11) on mesh grilles set over jets of hot, volcanic gas on the floor. He is always sweaty and irate.
- 13 The Workshop: The Glorious Order of Engineers (really just a group of self-

- important goblins) work and live here. They run and maintain the carts and care for the giant rats used for pulling them. The rats are kept in a pen at the back.
- 14 The Grindery: A platform strewn with empty sacks leads to a room housing a giant *kurá* grinder. It is powered by a treadmill run by a hamster grown to enormous size by a Girdle of Gigantism it wears as a collar. The 20' animal is quite timid, but if let loose, its panicked scrabbling can be quite devastating. Garn the troll, who operates the machine, feeds the hamster *kurá* beans to keep it energetic.
- 15 The Junkyard: This disused platform serves as a scrapyard for the engineers (#13). Someone has recently cleared a hidden path to the N door.
- 16 The Secret Room: An unknown party has managed to ferry some sacks of beans to this room. They smuggle them out through a vertical shaft accessible via a secret tunnel at the back of the room. (*Note: The PCs could also enter through here.*)
- 17 The Well: A circular shaft leads to the underground stream (from #19).
- 18 The Alchemy Shop: Sly Eyes, Boss Hog's brother, studies alchemy here. He tries to recreate Arendt's *Perfect Cuppa* with his foul chemicals. Boss Hog showers him with gold from the bar, but it keeps turning into lead (or so he claims he actually smuggles it out through the well in #17).
- 19 The Waterfall Cave: Cold, clear water rushes out of fissures in the ceiling to form a deep pool. The railway crosses the pool on a creaking, dilapidated bridge. The nearby "S" bend on the tracks, together with the engineers' penchant for speeding, results in spectacular crashes here every now and then. Near the water on the NE wall, shadowed by the bridge and obscured by spray and moss, is the door to Arendt's crypt, which the goblins haven't found yet. There's also a small opening on the W wall, some 10' above the cave floor.
- 20 The Antechamber: The first chamber of Arendt's crypt houses his collection of fine china. Several valuable *kurá* services are displayed on niches cut to the walls.
- 21 The Crypt: Venerable Arendt left his diary here for the edification of those who came after him. The book of recipes and instructions lies on an ornate bookstand. Behind a stone door to the NE lies his stone coffin on top of which is a simple copper *kurá* pot, *The Blessed Pot of Brewing*. (It is the secret of Arendt's *Perfect Cuppa:* It produces a smooth, inimitable flavour with *no* annoying magical properties.)
- 22 The Hermit's Cave: Ancient Melith, Arendt's last apprentice, lives here. He is reduced to begging and appears to be quite mad. While old and somewhat disoriented, Melith could act as a guide but he claims he really needs his morning kurá first... Spare some gold for a cuppa, kind sirs?





The Infinite Tower

By James Edward Raggi IV

www.lotfp.com/RPG/

The Infinite Tower runs up the side of a

cliff, its base sunken into a lake. Stairs

lead from the lake to a landing with a

door. At the top of the cliff is another

The tower looks immense from outside,

clinging to the cliff face for many

hundreds of feet. But inside, it has an

infinite number of levels. Each level is

composed of a series of floors, labeled

Each level has 3d20 occupants. These

occupants are listed on the Level

Occupants chart below. Each level has a

total of 1d4gp x 100 x tower level.

(count negative numbers as positive for

this purpose), except for the goblin level which has 2d% gold and the kobold level

which has d% gold. The treasure will not

all be plain gold pieces, but a

combination of various coin types, gems,

One square equals five feet on the maps.

This room is used as a guard room. Each

level's occupants wants to prevent the lower level from rising up, so they keep a garrison here of about 25% of their

The West door leads to the stairs that go

to the lake. It is an Outside Door. The

northern trapdoor leads up to Floor B of

the same level. The left southern

trapdoor leads to Floor E of the next

lowest level, and the right southern

trapdoor leads to Floor X of the same

This floor houses the important residents

of the level, who get their own rooms.

The chief lives in the southeast room.

The trapdoor goes down to Floor A and

up to Floor C, all of the same level.

above Floor A - X.

jewels, etc.

warriors.

level

Floor B

Floor C

This is a common room where level residents socialize and eat. The room to the south is a storage

No level residents are aware of the secret door. The left-hand room contains cells with long-dead prisoners in them. The right hallway has a large sarcophagus at the end of it. Inside is an undead creature, as described on the Crypt Occupants chart below. There will be treasure worth d6 x 1000 x tower level (treat negative numbers as positive) in non-empty sarcophagi.

Floor D

This is the sleeping chamber for the common folk of the level. The western trapdoor goes up to Floor E of the same level, the north trapdoor down to Floor C of the same level.

This is another guard room as this is a point where levels meet.

The north door is an Outside Door that goes to the top of the cliff. The westernmost trapdoor goes down to Floor D of the same level.

The leftmost southern trapdoor goes up to Floor A of the next level higher, and the rightmost trapdoor goes up to the roof.

This is a common basement. The northern trapdoor goes up to Floor A of the same level.

The water in the eastmost room is the outside lake leaking in. One can swim under the edge of the tower to the outside (treat this as an Outside Door, so anyone swimming in comes in at Floor X of Level 1.

The southern set of rooms are where the women and children of the level's tribes live.

The western passage with curved walls is a time trap. Anyone walking down this hall is lost for d6 x d10 years before coming back to this same place on the same level. There is a 50%chance they come back this many years after they left, and 50% chance they come back this many years before they left. Every tribe is used to strangers coming to them this way and have a guard posted here.

The square southwest room is a storage facility with miscellaneous junk. The contents completely change every d3

Outside Doors (the door on Floor A, the southern right trapdoor on Floor E, and the north door on Floor E) lead to the outside, on every level. However, you can only enter Level 1 through any of the entrances. For example, if you are on Floor E of the 8th level, and you go out the North door, turn around, and walk back in, you will be on Floor E of level 1. It doesn't matter if someone holds a rope or another character's hand. You can exit from any level, but all external entrances lead to Level 1. Another example: The southern right trapdoor of Floor E goes up to the roof. Every level has this trapdoor to the roof. There is only one roof, and every level's trapdoor leads to this one roof, but if you climb down the trapdoor from the roof, you are on Floor E of Level 1. Note that opening an outside door makes you visible to every level, and all sounds outside these doors are audible on every level.

Using a dimension door, passwall, or similar magic on an

transport the enterer to a random level: Level of the spell cast +

Because of this, residents of each level are both free to leave, and also trapped because leaving often means they can only rejoin their tribe if they fight their way through many levels... Note that the ceiling height of various levels will match the residents, so the kobold level might have a 4.5' ceiling while the hill giant level has 15' ceilings.

The gnolls realize they are on level one, but the residents of every level higher than that will exaggerate their level to seem more powerful and important, and the residents of levels -1 to -3 will pretend they are level 1. If parleying or making alliances (many creatures, if obviously overmatched by the PCs, would rather get help to gain a level in the tower rather than fight... and they will use that "we want to gain a level" term) this can be used to confuse the PCs even more about where in the tower they might be.

Level Occupants

- 11th Level Evil MUs 10 10th Level Evil Clerics 9 9th Level Evil Elfs 8 Hill Giants 7 6 Ogre Magi 5 Trolls 4 5th Level Evil Dwarfs 3 Ogres Bugbears 2 Gnolls -1 Orcs
- -2 Goblins -3 Kobolds -4 **Empty** -5 Empty -6
 - Spider-Men, 2HD with 6 arms and save-or-die poison bites
- -7 Snake Men, 3HD with acid spittle
- -8 Sulphur Men, 4HD, can cast 4d6 fireball once per round immune to fire
- Men of Living Crystal, 5HD, are only hit on a -9 natural 20, do 2d6 damage in combat
- -10 Soul Suckers, 6HD, energy drain gaze, but are not undead

... and so forth and so on. The creatures get nastier the further up you go, and the further down you go.

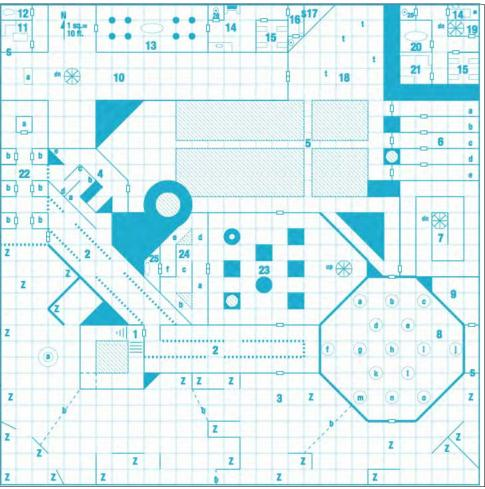
	Crypt Occupants
10	Vampire (d10+7 Lvl MU)
9	Vampire (d10+7 Lvl Ftr))
8	Ghost
7	Spectre
6	Wraith
5	Wight
4	Ghast
3	Ghoul
2	Zombie
1	Skeleton
-1	Empty (25% chance Skeleton)
-2	Empty (25% chance Zombie)
-3	Empty (25% chance Ghoul)
-4	Lich (17+d4 Lvl MU)
-5	Empty (25% chance Wight)
-6	Lich (17+d6 Lvl MU)
-7	Empty (25% chance Wraith)
-8	Lich (17+d8 Lvl MU)
-9	Empty (25% chance Spectre)

Lich (17+d10 Lvl MU)

... and so forth and so on.

Outside Door from the outside before going through will

Megadungeon of the Mad Archmage Gary-Stu - Level 5 - Crypt



Wandering Monsters

Check every 20 minutes, 1 in 8 chance; then d12:

1-4: wraith of character previously slain in dungeon. Causes level drain. Silver or magic weapon to hit.

5: 1d3 ghouls. Cause paralysis.

6-7: 1d8 skeleton warriors armed with scimitars

8-9: 1d6 zombies with clubs and claws

10: 1 wight. Causes level drain. Silver or magic weapon to hit.

11: Abbot Yorick (see below)

12: Carlotta (see below)

Legend

S – Secret Door crosshatching – Pit in floor dark – solid rock

dark with light center (5,6,23) – shaft to other level (no entrance this level)

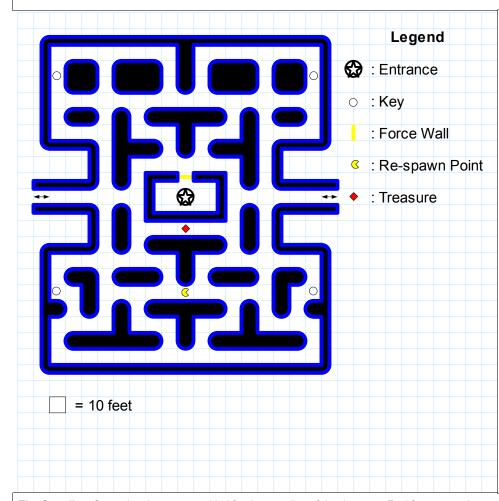
Subtable A: Q-n Room

- a: cool water
- b: illusory bottom, 20' drop to next level
- c: murky water hides angry viper
- d: treasure pool with gold and silver
- e: firewater: belch flame or hold it in and explode
- f: green slime
- g: dimensional portal
- h: acid pool with gold-plated key at bottom (no matching door)
- i: boiling water
- j: lair of water weird
- k: fake dry pool: appears dry, holds tepid water
- I: healing pool, one drink per character per day
- m: living, pulsing entrails. Edible (ew!)
- n: cold lager
- o: blink juice: next five hits received may cause short-range teleport instead of damage

Room Key

- 1. Grand Stairway: up and down to other levels. Ceilings on level are generally 10' high; levels are 20' apart (for pits, stairway, fireball calculations, etc.).
- 2. Halls of Bone: each room has 10 skeleton warriors armed with crossbows behind the iron lattices indicated by dots.
- 3. **Zombocalypse**: 25 zombies ("Z"). Appear to be corpses until one of the dotted lines "b" is crossed, then all animate at once. Ruined fountain at "a" with a little silver coinage, some copper coins, rusted *magical dagger*.
- 4. Hall of Shadows: check at each of a-e. Torchlight or less: 4 in 6, lantern 3/6, Magical Light 2/6, of a shadow appearing and attacking. Drains strength.
- 5. **Catwalk**: Dark Knight (strong skeletal warrior, turn as ghoul) guards bridges, attacks with greatsword. If struck, target may fall in pit to next level (20 fall). Ceiling is 16' high.
- 6. **Barrows**: Wights drain levels. A: Wightsnake (4 platinum albums, constrict), B: Wighty Ford (4 world series rings, ranged attack—baseball), C: Barry Wight (5 gold albums, 5 platinum albums, can *charm*), D: Great Wight ("Are you ready to rock, Rhode Island?" then self-immolates with *fireball*, half-melted gold album), E: Wight Zombie (2 platinum albums, dreadlocks, scary eyes). No entry to shaft in column from this level.
- 7. Winding Corridor: nothing special, but roll dice at each corner, purse your lips, and shake your head sadly.
- 8. Q—n Room: 15 pools. See subtable A or use Room 31 from B1 if you have it. Domed ceiling is 10' at walls, 16' in center.
- 9. Secret Armory: magical sword, silver-plated war hammer, magical bracers
- 10. Unholy Church: altar at "a", 2 gargoyles attack with horns and claws. Altar furnishings and 3 fairly valuable gems. Spiral staircase down. 16' ceiling.
- 11. Parlor: Comfy couches, bookshelves (books mostly lurid vampire romances). 25% chance Carlotta is here, reading.
- 12. **Vampire's Lair:** home of Carlotta the Vampire (75% chance at home). Her bite drains levels. Magic/silver weapons to hit. Can take gaseous or bat form, cannot cross running water, only stays dead with stake through heart, etc. Coffin contains delicately scented scarlet silk pillow, dirt from homeland (local, so stealing it just pisses her off), jade erotic clockwork appurtenance worth a lot to a discerning buyer. Room contains stylish and expensive garments, potion of *Giant Strength*, *Ruby of True Vision*, a bit of platinum and gold coinage, and valuable gold jewelry.
- 13. Cloister: 25% chance of encountering Abbot Yorick here.
- 14. Kitchen: Kobold chef de cuisine and 3 halfling line cooks armed with knives. Various foodstuffs.
- 15. Kitchen Staff Dormitory: 3 bottles of cheap wine, a few copper and silver coins, girlie magazines.
- 16. **Abbot's Cell:** 50% chance of encountering Yorick here. Abbot Yorick, midlevel Evil Priest. Wears *magical plate mail* and *magical shield*, attacks with *magical mace* or any appropriate priestly spell. Carries some silver coins and an unholy symbol.
- 17. Treasury: 25% chance Abbot Yorick is here. Lots of gold and platinum coins, 6 valuable gems, Flying Carpet, magical dagger "Goblin-bane"
- 18. Lawn. Stone tree trunks at "t" ascend to ceiling. Central one has Assassin Vine, which grabs and constricts. 16' ceiling.
- 19. Stairs: 19-21 are a separate lair not reachable from this level except via teleportation, magical wall-tunneling, or similar. 12' ceilings.
- 20. Dining Room:30% chance Edgar is here. Table settings are valuable, but bulky and fragile.
- 21. Study/Bedroom: 70% chance Edgar is here. Edgar, Ogre Mage: attacks with large scimitar, can fly, turn invisible, create darkness, sleep, charm, icy blast. Carries a little platinum, some gold, and a portable hole.
- 22. Churchyard: Each crypt "b" holds a ghoul: claws paralyze, stench nauseates for 1-3 minutes. Crypt "a" holds a ghast (like ghoul but stronger).
- 23. Egyptian Temple: 2 cobras: bite paralyzes immediately/die in 1-3 minutes, spit poison.
- 24. **Temple Maze:** traps at a) swinging bladed pendulum, b) giant grinding rollers under illusory floor, c) north and south walls slam together, d) sleep gas released, e) corridor pivots longitudinally around centerline dumping party 20' into level below, f) floor-and-ceiling spear trap.
- 25. **Mummy's Crypt:** Mummy. Vulnerable to fire. Touch causes horrible rotting disease. Gold sarcophagus, scepter, crown.
- 26. Toilet: actual flushing toilet. With 10' ceilings and 20' between levels, there's plenty of room for pipes and air ducts in inter-level spaces.

MAZE OF NAMCAP



Background: In a long forgotten age (the '80's), in a dark, twisted areade dimension, a legend was conceived. It sucked the souls (and pocket change) of countless adolescents (and adults who should have known better). As its renown and reach grew, it spawned many children, inspired countless knockoffs, and even had its own pop song. And yet now, it is all but forgotten, a footnote of history known only to the geekiest wisest sages.

Incorporating the dungeon into your campaign: This one-level dungeon can be included as yet another level in a massive dungeon complex, a floor in a mad wizard's tower, or simply a nostalgic diversion from their epic, plane-spanning quest. To escape this awful place, the PCs must collect the four keys and return them to the entrance room.

How the PCs arrive to this dungeon is up to you but a portal malfunction is common. If incorporated into a larger dungeon, the PCs can arrive by stairs, ladder, or flume ride (not shown). No matter how they get here, they begin at the entrance, as shown on the map.

The Maze: The floor, walls, and ceiling are perfectly smooth. All the corridors are exactly 10 feet wide and 10 feet tall. The corridors leading off to the left and right connect, creating no escape except to find the keys and return to the starting room. Though the maze is fairly simple, the PCs may have trouble navigating all the twists and turns to find the keys. Just figuring out where they are and what they have to do is much of the challenge. Going old school and making them do their own mapping helps. The PCs can make efficient work of the maze if they split up, but it would leave each one vulnerable to the guardian of the maze.

The Guardian: Several options are provided for the guardian of the dungeon. Feel free to use the one that is most appropriate to the power level of the party. Or not. Whatever, man. The guardian has precise knowledge of where the PCs are at any time and can adjust its movement accordingly. To increase the tension and suspense, you can have the PCs hear the guardian moving closer with an ominous, never-ceasing waka-waka sound.

The guardian has infinite quarters lives. Each time the guardian is killed (and when the PCs first arrive), it reappears in the re-spawn point noted on the map. For added excitement, increase it's movement speed by a 5 feet per round (or more) each time it re-spawns. You may also want to cycle through the list of guardians, to keep the PCs on their collective toes.

- 1) **Gelatinous Cube**: If you want to describe it not so much as a 10' translucent cube as a yellow sphere with a gaping maw. I'm not going to stop you.
- 2) **Eye Stalker**: It could start off as simply a large floating sphere with a mouth and a single, hideous eye, but with each re-spawn, it grows another eye and gains another funky power.
- 3) Air Shark: Frickin' lasers optional. You may also change the theme music to "duh-dah, duh-dah..."
- 4) **Purple Worm**: At 5' in diameter and 80' long, it cannot actually turn around in the maze and must instead make long, looping turns. The PCs can attack it from behind or the side, but they're in serious trouble if it can line them up with its mouth.
- 5) Minotaur: Sometimes the classics are best.
- 6) Flaming Sphere: Not a monster that can actually be killed—just a runaway spell.

The Entrance Room: An arcane pattern is carved into the floor, just as it shows on the map. Four empty slots for keys are clearly visible within the design. While in this room, the PCs are safe and invisible to the guardian. A force wall, through which only they can pass, protects them from the guardian. If all the PCs are in this room, the guardian will move randomly through the maze (roll a die at each intersection to determine its direction).

The Keys: The PCs must collect four keys, which are positioned at the edges of the maze, as shown on the map. You can describe these as being shaped like actual keys or glowing orbs of energy. Once put into their proper positions in the entrance room, the PCs are transported to where they were going before being sidetracked to this silly place. If the guardian runs into and consumed a key, a cruel GM would have the PCs turn blue and lose all of their defenses for six turns.

The Treasure: Periodically, a treasure or reward of some sort will appear where indicated on the map. Typically, the treasure is a fruit (cherry, banana, etc.) that acts as healing potion. Other times, it might be something inedible, like a bell. To increase the treasure available in this dungeon, you can place a coin every five feet in the center of the corridors (on the floor is logical, but hovering 5 feet in the air would be cool too). Of course, these will probably be scooped up the guardian as it moves around the maze, so the PCs will have to kill it to get the full reward. The coins do not re-spawn.

Afterwards: Having escaped the dungeon, you can send the PCs on to their next destination, whether that be the next leg of their quest, the stairs to the next level of the dungeon, the portal they were trying to reach in the first place, or a weird aerial plane where they are attacked by knights armed with lances and mounted on vicious flying ostriches.

Honorable Mentions

These dungeons did not receive a prize, but they are extremely worthy of note and made it into the final Judges Picks before we had to whittle the list down to the last winners. The category that the dungeon was given was the decision of the judge who selected the honorable mention entry.

Best Aquatic Entry: The Barnacle Caves - Sam Kisko

Best Classic: Ruffthroat's Rathskeller - Lee Barber

Best Dungeon Circa 1974: The Crumbling Dungeon - Lord Kilgore

Best Dungeon Crawl: Shrine of the Savage Jungle - John Laviolette

Most Elegant: Clockwork Crypt - Gary S. Watkins

Funniest: The Vareh'gra Depths - Gary McCammon

Best Geometry: Halls of the Mad Mage - Justin Alexander

Best Homage: The Omenous Portent of the Highlands Meteor - Tim Hensley

Best Introductory One-Shot: The Tomb of Durhan Oakenshield - Dyson Logos

Best Non-Dungeon: The Great Cloud Caper - Jonathan Lee

Best Unconventional: Traps-R-Us - Chris Torrence

Best Use of Tables: Mountain Lair of the Misanthropic Magus - Sean Wills



Wandering Monsters d6

- 1 A fetid **Hippo** that is insane with pain.
- 2 6 **Kobolds** poke a large rat with a stick.
- 3 A Walking Bush shuffles about.
- 4 A talking **Hedge Lizard** gives the PCs non-sense advice if they give it food.
- 5 An **Orchid** plant that always points north.
- 6 A fire-breathing **Were-Boar** is heard long before it is seen.

Hook

The PCs are asked to aid in delivering a lockbox to the Ulerishian Temple, which is 30 miles outside of town. The path can occasionally be treacherous with highwaymen and forest drakes. Two Acolyte maids, Avrareen and Bingood, travel with PCs along with their holy familiar, the Hooduk, to deliver the box. The Hooduk is diminutive, has no hair, no eyes and has vestigial wings on its back that look vaguely like chicken wings with no feathers. It follows the Acolytes orders unquestioningly.

One morning during the journey, the PC awake to find the lockbox has been looted and Bingood and the Hooduk are missing. Tracks can be followed to a nearby cave.

Barnacle Caves Key

- 1 Steam billows forth from the cave entrance. Bleached bones and dragging tracks are easily spotted on the ground.
- 2 A Cave Fisher nests above the cave entrance hidden by the rising steam. It attacks only if loud noises are made.
- **3** A white 'river' of crystalline rocks lines the floors in this large cavern. Large toadstools cover erratic areas and the floor emanates heat. Six **Steam Turtles** are here, milling about peacefully and are only hostile if attacked.
- **4** The phosphorescent toadstools here can be as large as tall as 10'. A large waterfall cascades from the southern wall and a whirlpool violently drain the water coming from the waterfall. The toadstool have a number of large barnacles attached to them, 10 **Barnacle-Encrusted Kobolds**. The barnacle Kobolds attempt to push interlopers into the whirlpool. When 5 or more are slain they will make a shrill droning noise that will summon the **Steam Turtles** from area 3, which will aid them.
- 5 –The cavern is very warm and smells sweet, like heated fruit or honey. Here dwells **Derkomai**, a wingless and blind Black Dragon that 'breaths' the 12 **Stirges** trapped in its huge maw at interlopers. The **Hooduk** is here also, prostrating itself and offering a holy amulet, which the Derkomai seems to be wholly unaware of. While the Derkomai attacks relentlessly, the Hookduk merely watches. The Hooduk will offer the amulet to the victor and will gladly follow the PCs or Acolyte.

A pile of coins and objects are scattered about the Derkomai lair. 575g, 732s, 822c as well as a Magical Hammer.

- **6** A large central plateau rises 12 feet above the ground with blankets of steam radiating downward. The chamber is very large with many rock piles, toadstools, piles of sand, and farms of fossilized coral. 12 **Barnacle-Encrusted Kobolds** and a **Huge Crab** inhabit the upper plateau. The barnacle Kobolds have a stash of polished coral (value 350g).
- 7 –A muddy geyser is here that erupts every 4 minutes. The Barnacle Kolbolds make offerings here, 7 pearls, one of which is Black (total gp value 1200). The pearls are jammed in the muddy walls and will take 2 minutes to work out for each one. Geyser spray will cause 3d6 damage to any foolish enough to be hit.
- **8** This cave is the home of the **Molluetuesk**, a Mimic, which appears as a tranquil pool of water with small fish swimming inside. The pool is faintly radiant and is lined with stalactites and stalagmites. In the refuse under the Molluetuesk a *Magic Shield* sits along with the bones of its previous owner.
- **9** This sloping cave holds dozens of mineral pools and toadstools. The Acolyte **Bingood** lays hidden in the north section as 6 **Barnacle-Encrusted Kobolds** are hunting for her methodically. If found Bingood will gladly join the party and will insist on finding the Hooduk and the amulet (see area 5). Three of the pools radiate mild magic. The other pools are normal.

Yellow pool – Spindly crystals grow in the yellowish water. Any metal coated in its waters no longer rust or dull. **Muddy pool** - An albino frog lives in this pool, it is the size of a dog. It will obey simple orders if spoken too. **Blue Pool** – This blue water drips upwards in slow motion. Fey creatures are attracted this unearthly water.

Ruffthroats Kathskeller

Created by Lee Barber


HISTORY: Ruffthroat Keep is no longer the hideout of infamous cultists, after being raided by frightening Thouls However, even these new marauders don't realize what awaits in the catacombs below the aged tower...

WANDERING MONSTERS:

- 1) Thoul Scout
- 2) Grave Harpy Chick3) Mrs. Lovestrong, wife of
- Halfling Thief
- 4) Slithering Tracker 5) Swarm of Roaches
- **Gas Spores**
- Hobgoblin Envoy
- 8) Insane Cannibal
- 9) Tancred the Lost Druid
- 10) Earth Elemental

RANDOM RUMORS:

- 1) A giant bird is killing farm animals around town.
- 2) A man escaped a Thoul attack by leaving them his cart of potatoes.
- 3) There is no reward for finding Tancred this time.
- 4) Foppish tunic sales have plummeted now that the Ruffthroats are dead.



1) Wormy Casks - A pair of raven winged Grave Harpies are breaking open old barrels looking for worms. Claw wounds inflict disease called Prickly Wryneck.

2) Grave Harpy Dens - Poised to ambush intruders are five

Grave Harpies. If searched, the pool hides a silver holy symbol. 2a) Hatchling Nest - nine chicks are fighting over a severed horse head, still covered by a champron. The barding has an

3) Amber Scarab Patrol - Four large crystalline beetles, animated by magic, patrol these galleries. The secret door is warded by a Rune of Slowing. In the south chamber, a message reading "Beware the Bones" has been carved into the wall.

4) Deadite Claw Trap - Center of dark room has pressure plates, triggering any releases 24 chained claws which drop from ceiling niches. The undead arms are reeled up and the trap reset after 2 hours.

4a) Crushed Halfling Thief - slain from falling rocks, protruding from the waist into the stairwell. Holds a key and wears one platinum earring.

5) Rolling Ribcage Trap - Seven bovine ribcages roll about the floor, seemingly guided to collide with PCs. Anyone struck may be knocked down; prone victims are then pummeled by the ribcages till they die

down; prone victims are then pummeled by the riocages till uney are of dehydration, or the ribs are smashed to dust.

5a) Room of Noxious Odor - The smell permeates clothing after a few minutes, preventing any attempt to sleep or study spells.

6) Chest of Leaden Skulls - Beyond a locked door (opened by Halfling key) is a chest with a dozen skulls. From a skull on the bottom emanates an orange glow. Every round the skulls increase 25 lbs in weight, until they become immovable. If the glowing one is opened, a peach-sized orange gem will be found.

7) Thoul Brigands - a screeching female voice coming from here is a Grave Harpy being plucked by five hungry Thouls. The west alcove

holds a giant cauldron and a cache of studded clubs.

8)Thoul Warlock - The brigand spellcaster is celebrating here, as he is the new leader. The former captain had met his doom in Area 14. 9)Teleporter of the Serpent Eye -Within a circle on the floor is a tiled image of a snake head in profile. The eye socket is a hole, into which the orange gem from 6 can be placed. This action teleports PCs to Area 12.

10) Gloomwing Moth Vault - Gliding overhead are the moths, which attack any warm-blooded creature. Corpses are dragged through the dislodged secret door by the monster in Area 14.

11) Cursed Prison Cells' - The rusty iron grilles here can be smashed, allowing entry. There is a 50% chance that an ichor-dripping Spectre will float through the dividing wall, surprising the party. It will not attack PCs that make the Ruffthroat Secret Sign.

12) Ancient Barrow - Another teleporter is here, which activates if the orange gem is placed betwixt the snake jaws (sending to Area 6). The four coffins here contain a cache of electrum goblets and jeweled pins.

12a) Altar of the Feast - This cobwebbed altar depicts a great snake eating a struggling antelope. Touching the sculpture compels one to devour all available foodstuffs. When sated, the afflicted has any recent wound or disease healed.

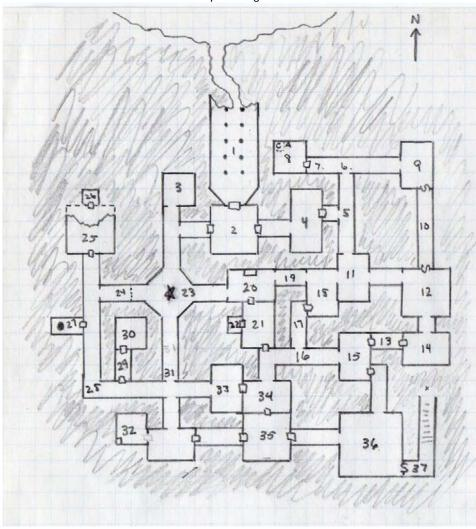
13) Burial Chambers - Six charred Zombies stand vigilant in this room, armed with thin daggers in each hand and wearing reptilian bronze armed with thin daggers in each hand and wearing reptilian bronze helmets. The lids to their coffins appear to open mechanically.

3a) Cannon Post - Four rotting Zombie females are in position here, hoisting a fire-belching mortar on their shoulders. The flames are magical, and create no smoke. Each corpse wears a gold circlet.

14) The Serpent God - Freed by the unsuspecting Thoul Captain, a large Boalisk is shedding its skin here. The discarded hide is covering the petrified humanoid (crouched near a floor lever) and a magic bow. If the snake fails its gaze, it will retreat to the secret door in Area 10. If the snake fails its gaze, it will retreat to the secret door in Area 10. The treasure vault to the east contains 3 silver planks inscribed with random spells, a vase of jade chunks, giant owl talons, and Kyvl's Staff of Decaying Dust.

The Crumbling Dungeon

by Lord Kilgore



These ruins can be reached via a narrow tunnel in the side of a crevasse in a region known for earthquakes and landslides. The chambers and corridors are often littered with broken stone, the walls are often cracked or uneven, and the doors are often jammed by the geological forces in the area. What power fuels these forces, no one can say.

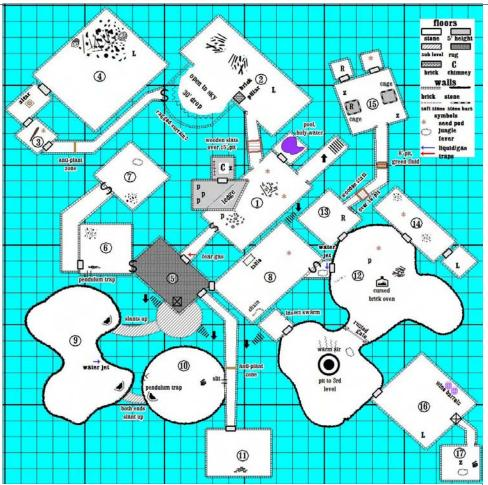
Random Encounters (1 in 6 chance every half hour)		
1	Tremor – see sub-table	
2	1 Large Scorpion	
3	1-4 Giant Rats	
4	1-3 Giant Centipedes	
5	2-5 Kobolds	
6	1-4 Skeletons	

	Tremor Sub-Table
1	Save vs. paralyzation or take 2-5 damage from falling rock
2	Floor cracks open, Dex check or fall in to 10' pit
3	Entrance tunnel collapses – 1d6 days to clear
4	Crack reveals ancient tomb – 1-6 Skeletons rise and attack
5	Water floods area
6	Total collapse – Dex check to escape in random direction

Encounter Key

- .. 3 Large Spiders in webs between columns– Kobold skeleton (dead) hangs in webs
- 2. Potion of Healing buried in pile of rubble
- 3. 6 Giant Rats gnawing on skeleton of Kobold
- 4. 4 Kobold guards with spears and daggers, will fall back and try to draw invaders into pit (#5)
- 5. 10' trapdoor pit Kobolds will know to avoid it
- 5. Defensive barrier of stones piled in doorway manned by 4 Kobolds with spears
- 7. Giant Badger (Koobold leader's guard dog) chained to wall
- Kobold leader with 3 Kobold bodyguards, each has spear and short sword
 Hidden under loose stone in floor: Iron box with three 50gp gems, 100 gp, 250 sp
- 9. 2 Large Bats and 150 normal bats 2 vials of holy water buried in guano
- 10. Dead human in chainmail with shield, longsword, dagger, and 50gp
- 11. Leaves on floor fissure in ceiling leads to surface, humans can not fit through
- 12. 4 barrels: 3 of wine (100gp value), 1 containing Large Scorpion
- 2' deep water on floor contains swarm of leeches (1-2 damage per round spent in water after 1st)
- 14. 2' deep water on floor, +1 dagger lies near center of chamber
- 15. 2' deep water on floor
- 16. Rubble strewn on floor of corridor half movement rate, Dex check to avoid fall if running
- 17. Corridor filled with thick webs
- 18. Moss-covered fresco, must clear to see horned giant opening door for travelers
- 19. 5' wide crevasse spans corridor 50' deep
- 20. Huge fireplace, chimney leads to surface but is inhabited by 200 normal bats
- 21. Rubble-strewn chamber, west door is locked and trapped (dart fired from above)
- 22. Bag on floor contains 100gp, scroll of Cure Light Wounds, and scepter for statue in #23
- 23. Statue of ancient queen, her crown broken and right hand empty. If scepter from #22 is placed in hand, secret door in #36 opens
- 24. Portcullis jammed in lowered position
- 25. Partially-collapsed chamber six skeletons (normal) partly buried. 2 hours to dig out north door. 5% chance each turn that further collapse undoes all digging.
- 26. +1 Spear, 6 +1 Arrows, and a scroll of 3 random 1st-level magic spells
- 27. 6' diameter well, 200' down to underground lake walls of well contain entrances to levels 2, 4, and 5
- 28. 2' water pooled in corner
- 29. Rubble piled high in corridor, must crawl over one at a time
- 30. Crypt 20 skeletons, 1 rises every other round, cannot be turned in chamber. Each crypt contains 2-24gp
- 31. 6 Shriekers clustered in doorway
- 32. Lit fireplace in southwest corner contains Hell Hound. Key to west door in #21 lies on mantle
- 33. Illusion of five-headed Hydra guarding door
- 34. 6 giant rats lurking in cracks near ceiling waiting to drop on prey
- 35. 3 large clay jars: one contains 20 doses of water that heals 1-4 hp (once per person per day), one contains 20 doses of sleeping potion (save vs. magic or sleep for 2-12 turns), one contains water and a sealed scroll tube with a treasure map
- 36. 2 Giant Lizards nest in a huge pile of bones and stones which contains 5 gems (100gp each), 250gp, potion of speed, ring of 5 keys for level 2, and a necklace (250gp). Horned giant carved on wall near southeast corner. Secret door cannot be opened except by giving the scepter in #22 to the statue in #23.
- 37. Stairs lead down to level 2 and further adventure.

Shrine of the Savage Jungle - Level 1 by John Laviolette (talysman@gmail.com)



Defiled temple turned into shrine of Miazeim, the Lord of the Fiery Green.

Surface level: jungle ruins, large open pit (30-foot drop to chapel area 2) and intact 15-foot chimney (climable, 45-foot drop to area 1C.)

Needs 2nd level w/ old priests' quarters in NE corner and 3rd level, any design.

Wandering Monsters (1d6) and Map Key

- 2-5 Pteroblins (winged 1' high goblins armed with darts, blow out candles & torches and deflect arrows with gusts of wind from wings.) Also marked "p" on map. Worship Miazeim & vine seed pods.
- 6-20 Giant Rat-sized red snapping lizards. Marked "L" on map.
- Vine infection seed pod (1' diameter, floats slowly, contact with flesh or burst after hit: victims become vine zombies in a matter of hours.) Asterisk on map.
- Vine zombie goblin, seed pod bursts from chest when slain. Marked "z" on map.
- Jungle rot (slow crawling fungus, destroys cloth and leather, eats flesh.) Marked "R" on map.
- Jungle fever (mobile, ravenous green mist of insect-level intelligence.) Cloud symbol on map.

In areas 3, 4, and 12, results 3-5 are treated as 1-6 ordinary goblins. They fear seed pods, vine zombies, jungle rot, and jungle fever.

Scale: 1 square = 10 Feet

Multi-location or Tunnel Traps/Features

Pit covered by wooden slats: 15' deep, crossable, but slats might break for heavily encumbered characters.

Anti-plant zone: section of red stone burns vine-infected, seed pods, other plant life.

Pit of green fluid: may be mistaken for acid, but does less damage. Odor causes slowed movement for an hour.

Water jet: blast of scalding water triggered by pressure plate. Resettable.

Fear gas: released by wire attached to top of door. Resettable.

Pendulum trap: tripwire releases wooden beam + stone weight from slot in wall, smashing as a war hammer. Resettable by goblins, not pteroblins.

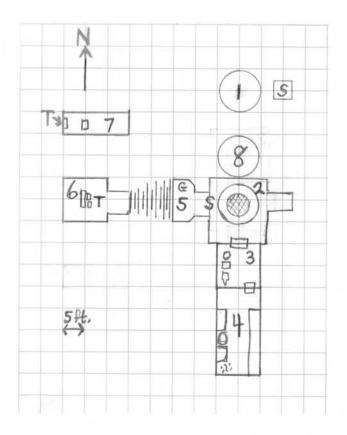
Room Key

- 1. Entry Chamber: locked room next to stairs: pool of glowing holy water (no affect on vine zombies.) 2 Seed pods. Pteroblin carries 1 dart, small golden bottle (20 gp) of "unholy sap" with golden vine inlay. Shaded area: ledge 5' from floor, rooms with 4' ceiling; 3 pteroblins, rack of 30 extra darts, bag of 150 copper coins, vine zombie backup in nearby room. Small blade stuck into inconspicuous slot in south wall unlocks secret door.
- 2. Chapel: pack of red snapping lizards. Short, locked brick pillar contains 10 gold coins. Secret door behind rotted curtains opened by lifting stone slab (weight: 2 grown men.) Must be propped open or held to pass through.
- 3. **Vestment Room:** Seed pod, massive stone mattock, peg on wall w/ vestments of high priest of (human) God of the Gentle Dark. Brass sacral crown worth 10 gold, much more to someone who recognizes historical value. Room beyond contains stone altar with ashes from burnt sacrifices in central depression.
- 4. High Priest's Chamber: Large pack of snapping lizards. 3 silver bars under huge pile of rubble (300 coins worth.)
- 5. Priests' Antechamber: Secret door opens when pushed. Rotted carpet covers door in floor down to subchamber w/ two staircases to 2nd level (NW and South areas.)
- 6. Skeleton w/ crushed skull marks location of pendulum trap. Secret door at end of passage opened by dagger in slot as for area 1.
- 7. Cloud of jungle fever guards bag of 280 copper coins beneath rubble.
- 8. Preparation Chamber: Seed pod, large table, locked door down to 2nd level (NE, old priests' quarters.) Pulling chain in south opens secret door, revealing jungle fever.
- 9. Hidden Double Cavern: Entered by slanting passage from sublevel. One silver bar near water jet trap. Another hole in ground leads to another subtunnel to area 10.
- 10. Hidden Cavern: Pendulum trap triggered as characters exit crawlhole. Small chest near eyeslit in wall contains leather bindings and a copper branding tool with vine pattern.
- 11. **Treasure Chamber:** Extra difficult lock on door. Contains a sack of 200 copper coins. Signs that several chests used to be in room.

 12. **Double Cavern:** East door protected by water jet trap. Cavern split by gate (rusted shut.) Jungle fever in south can pass through bars. Pterolin and seed pod can't. Burning
- wood in cursed oven creates a jungle fever cloud. Door to down staircase releases insect swarm onto landing.

 13. **Guard Room:** Jungle rot covers 4 silver bars.
- 14. Storage: Broken glass and pottery, rusted pots, and wood. Seed pod. Lizards behind door crawl on small box of rare incense worth 20 gold coins.
- 15. Jail: Two goblin-made cages with stone bars, vine zombies near each. Jungle rot in one cage can crawl through bars. Locked rooms contain more jungle rot and a seed pod.
- 16. Cellar: Pack of lizards, 2 kegs strong wine (60 gp each, 1 glass = confusion, 2 = sleep.) Covered pit drops victim 10 feet, then floods with water.
- 17. Annex: Vine zombie and jungle fever, locked chest contains bronze flask of aromatic oil (10 gold coins.)

The Clockwork Crypt - Level 1



Lighting: Magically lit glyphs illuminate each room (equivalent to moonlight).

Background: The clockwork crypt is the final resting place of Findle Cynwyk Etchwhistle, an eccentric gnomish tinker and musician. The complex lays concealed beneath a wondrous, musical water fountain in the pastoral city of Wellspring. This morning, the fountain didn't seem to be functioning properly. Several pipes alternately became clogged, then spewed slightly acidic blasts of water, injuring several onlookers. The fountain was shut down and a low level group of adventurers was called in to investigate the disturbance and clean out the waterworks.

Unknown to the community, Findle's crypt, containing his secrets and treasures is hidden within, awaiting those clever enough to solve the tinker's tricks and traps.

(The fountain is fed from a springhouse located several hundred feet away and slightly uphill. Channels carry water to the fountain and beyond to two watering troughs a hundred yards to the south of the fountain. The water continues, flowing over a large (10' x 30'), inclined slate slab set in another trough where city folk can wash their laundry. The water is then used to irrigate parks and gardens in other parts of the city. Only the fountain and its substructure are used in this adventure.)

Legend

S - Secret Door

G - Clockwork Gnome

T - Trap

Room Key

1. Fountain: A gleaming cascade of slotted pipes in copper, bronze, and brass, surrounded by a low wall of flagstones. One flagstone, hinged, opens to reveal a series of valves that varies the water patterns and songs produced by the fountain. Rotating one of the fountain's pipes (currently out of alignment and slightly off-key) causes a 5' x 5' paving stone on the east side of the fountain to slide aside, uncovering a spiral staircase going down 15 feet.

2. Collection Pool: The circular staircase ends in a room beneath a web of pipes and valves that forms the fountain's substructure. A 5-foot wide pool occupies the center of the room and collects any water dripping down from the plumbing above. The walls of the pool gently slope up to a 3-foot wide walkway. A closed door is located on the left (south) side of the room. (A secret door resides in the west wall.) Monsters: Two ooze mephits were trapped in the pool when the fountain shut down. They are not happy about it and attack immediately.

3. Workshop: This 10' x 10' room contains various tools for cutting, bending, and threading pipe. A small anvil sits on the right side of the room with a small stone trough and an empty wooden bucket next to it.. A door occupies the left side of the opposite wall. Treasure: magical anvil – any metal placed on the anvil can be heated on command (as the spell), yet the anvil remains cool to the touch. The command word, "ignus," is inscribed on the bottom of the anvil. Trap: Moving the anvil uncovers a magical glyph on the floor (explodes for moderate frost damage in a 5' radius).

4. Supply room: The door from the workshop opens onto a long supply closet 10' x 20'. The room contains several shelves, racks, and crates filled with various gears, belts, chains, pipes, pulleys, work clothes, and a few tools. A small pile of broken and discarded equipment has been swept into the far right corner. Monster: A guttersnipe hides amongst the cast offs and will attack the last character leaving the supply room. If it gains control of the character, it

will try to escape to the city above as quickly as possible.

5. The secret gnome: Opening the secret door activates a magical voice which says, "Enter Findle's clockwork crypt and learn the tinker's secrets, if you're worthy and if you dare, lest the crypt become your own!" The secret door in Room 2 opens onto a 5' x 10' corridor that ends at a slightly expanded landing. At the end of the corridor, a stone stairway slopes downward. Above the stairwell, etched into the wall are the words, "Watch your step." A bronze sculpture of a gnome (G) stands on the right side of the corridor, just prior to the stairway. His small, outstretched short sword points the way down the stairs. Trick: Carved on the vertical surfaces of each step are the words, "This Side Up \(\frac{1}{2}\)," but the words and arrow are upside down. Anyone will notice the inscriptions if they turn around and look at the stairs from somewhere on or past the staircase. The sculpture is actually a clockwork winch system. Anyone examining the gnome can activate the mechanism with a successful disable device skill check, causing the gnome to raise its sword arm. As it does so, the stairway pivots 90 degrees upward, becoming a stairway up instead of down. Anyone on the stairs will be thrown back for minor damage. In the upright position, the stairway ends at the "Watch your step" wall. The wall is an illusion. The winch is also activated by a pressure plate (T) in Room 6.


6. False crypt: The stairway ends at a short hallway that extends 5' to a doorway, which opens onto a 10' x 10' room. At the center of the room is a marble casket capped with a gnome carved in bas-relief. The casket rests on a pedestal of interlocking gears. Leaning against the base of the pedestal are a large brass bound tome with three ornate locks and a small chest of jewels and gold coins. Trap: Immediately in front of the pedestal is a pressure plate that causes a large slab of granite to slide into the doorframe, trapping all within. Anyone struck by the stone suffers 8d6 points of damage and is pinned beneath it. The staircase leading down to the crypt rotates 90 degrees upward, becoming a stairway up instead of down. The book only has writing on the first page, which reads, "Greedy fools. Welcome to your final resting place." The jewels and gold coins are cut glass and brass coins.

7. True crypt: Stepping through the illusory wall, the characters see a marble gnomish sarcophagus standing against the far wall in this 5' x 15' room.

Treasure: 10' into the room, on a simple wooden table can be seen the following: a battered leather bound tome, a sheaf of scrolls, a small silver hammer, and a pouch with 15 assorted gems spilling out of it. The tome contains all of Findle's clockwork designs and copious notes granting a character a +10 skill bonus on creating or disabling clockworks. The scrolls are a collection of the gnome's musical compositions (of little value). The hammer has an enchanted +1 combat bonus. Trap: Anyone damaging or attempting to open the sarcophagus (T) will trigger a pit trap covering the entire floor that drops everyone into the false crypt for minor damage before closing back up, trapping the tomb robbers.

8. Cistern: A large cistern is set into the ground north of the fountain. Water released from the cistern provides the hydraulic pressure to power the various traps and other clockwork mechanisms in the complex.

The Vareh'gra Depths – Level 6



Wandering Monsters - (2d6)

2-5 Plaid slime

6 Orc with flamethrower

7-9 1d20 Gold Bugs (as in area 4)

10-11 Nurse (roll on Nurse Reaction Table)

12 Gelatinous Sphere

Legend

C - Concealed Door

[]- Door

|||||| - Stairs

Nurse Reaction Table (d20)

1 - Drags random PC off to "see the doctor"; PC is never seen again

2-8 - Heals random PC of all damage

9-15 - Heals all PCs half-way

16-18 – Demands PCs pay "doctor's bill" of 1d100x6 gold

19-20 – Attacks

Fruit Consumption Table (d20)

1-2 - Consumer's skin turns bright green

3-4 - Consumer switches alignment

5-6 - Consumer adds 1d6 to random stat

7-9 – Consumer's voice is 1-3 louder 4-6 quieter for 2d10 turns

10-12 – Consumer's hair grows 6 feet longer

13-15 - Consumer falls asleep for 1d10 turns

16 – Save or turn to stone

17-19 – Consumer gains 1 additional language

20 - Save vs. poison or die

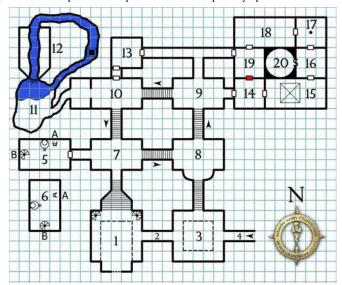
Room Key (Note: North is at top pf page)

- 1. Sound Amplification room Door slams and locks shut 2 turns after entering; thereafter all sounds made within are 100 times louder than normal
- 2. 2d6 DNA monsters look like huge strands of DNA; 1d6 atoms in each monster are actually gems
- 3. Faded pentagram on floor; inside is a six-armed snake-woman demon holding 4 laser swords and a .50 caliber machine aun
- 4. Pile of 1d100 Gold Bugs (look just like gold coins, if bitten save vs. poison or bitten area turns into living gold for 1d6
- 5. Magic Library books contain all known spells, but if PCs touch any of them without a library card (which they of course don't have) the Medusa librarian turns the offender into stone and stores him in the concealed room with 2d4 other petrified "troublemakers"
- 6. Living head of Crool the Wizard, set on a steel platter and carried by a kobold slave Crool is anti-social and will attack with spells if bothered
- 7. Zombie Jamboree 2d10 zombies standing around, ghoul band plays music on rib-bone and skull instruments will not attack if not attacked themselves (it's a party, after all!)
- 8. Artist's easel set up with half-finished painting and a fruit "still-life" on a nearby table if fruit is eaten roll on Fruit Consumption Table for result
- 9. Flying man-sized strip of bacon armed with trident that shoots hot grease in combat with man-sized slice of burnt toast (w/ face & arms) winner of the combat attacks the party
- 10. West-facing wall has mounted on it a Mirror of Gender Opposition the first person into the chamber must save vs. spells or look into it; an exact duplicate of them, but the opposite sex, will appear and attack them
- 11. There is a dwarven rune meaning "TURN BACK DANGER" carven into the floor at the entrance to this maze the first Random Monster encounter rolled therein will be with Slivvy The Rat-Demon; the rat-demon is immune to spells and weapons, but takes damage from the PC's saliva (thus they have to spit on it to defeat it!) maybe they should pay more attention to warnings hereafter...
- 12. Skeletal corpse of artist from Area 8, paintbrush still clutched in bony hand if the brush is used anything non-living it paints will become real w/ 3 "charges" of paint left in the brush

THE HALLS OF THE MAD MAGE

(1 square = 10 feet)

The archmage Callisto once claimed to have "conquered the insight of the seventeen quasi-dimensions of the elder lords of Oud". It was not long before he had become known as the Mad Mage. But perhaps there was some method in that madness: His long-abandoned sanctuary – inhabited now by his former slaves and arcane experiments – is a place where space is contorted impossibly upon itself.



ESCHER EFFECTS

Teleportation spells and similar effects within the complex render random and unpredictable results (roll 1d20 on the area key to determine destination).

Everfalling River: The river leaving area 11 flows downhill to area 12, where it turns into a waterfall leading back to area 11. The river is waist-deep and can be easily waded in either direction, except for the 20' pit hidden underwater at the point indicated.

Endless Stairs: The stairs in areas 7-10 all rise in the direction indicated by the arrows. (You can climb counter-clockwise and end up where you started without ever descending again, or vice versa).

Twisted Observatories: The ladder marked A in area 5 leads up to the ladder marked A in area 6. Similarly, the stairs marked B in area 5 lead to the stairs marked B in area 6. This is impossible, but neither the ladder nor the stairs appear to care.

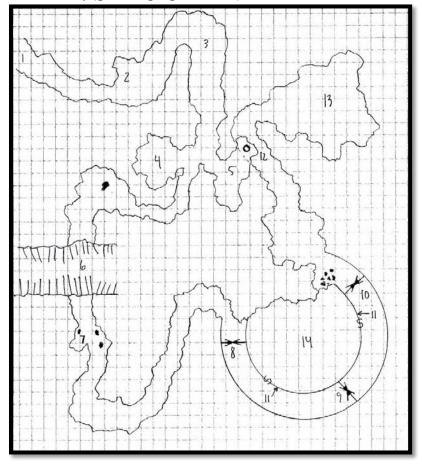
Mobius Chambers: The ceiling of each chamber in areas 14-19 is the corresponding chamber 14A-19A. Characters flying up to the corresponding chamber will find their gravity inverted if they touch the floor. Passing through the red door leads seamlessly to the inverted chamber on the opposite side. (A character completing two complete circuits through these chambers would end up back where they started).

AREA KEY

- 1. Entry: A balcony studded with grotesque statuary surrounds three sides of an entry hall lined with gothic arches. 8 three-eyed, purple-skinned goblins lurk on the balcony, firing crossbows at those below.
- 2. Inverted Halls: Two halls leave the entry, one from the balcony and one from the lower level. Both halls proceed in a straight line, but the hall from the balcony arrives in the lower level of the ballroom while the lower hall arrives upon the balcony of the ballroom.
- 3. Ballroom: A floor of marble mosaic encircled by a balustraded balcony. Four automata dance amidst their 13 ruined brethren (who stand like broken marionettes). Each automata contains a small heart of mithril (worth 100 gp), but disturbing any of the automata triggers the wrath of the dancers (who attack as lesser golems).
- **4. Hall of the Ballroom**: This hall is arrow-straight, but both ends enter the ballroom from the east (one from the balcony and one from below).
- 5. Ethereal Observatory: This telescope peers into the Ethereal Plane. Proper alignment of its chaotic lenses allows observation of the plane anywhere within 50 miles.
- 6. Observatory of the Unseen Sky: This telescope can be trained anywhere in the sky. Looking through it reveals constellations alien to this world, even if the observations are made during the day or while the sky is overcast.
- 7. Callisto's Library: Hundreds of books and scrolls can be found here, detailing impossible and improbable knowledge of all sorts. Many of the tomes are now infested with bookworms. Lairing here are six imps who once served as Callisto's librarians but have now reverted to savagery.
- 8. Tripod Salon: All the furniture here has three legs and some of it is suited only for alien physiologies. There is a collection of fine wines behind a hidden panel.
- **9. Ethereal Fishery**: Dozens of stone fish hang motionless in mid-air. Those upon the Ethereal Plane find the chamber filled with water and there the fish swim freely. A large ethereal marauder lurks here, feeding periodically upon the fish.
- 10. The Slipstream: A blue vortex of arcane energy is suspended in the center of this empty chamber. Anyone touching the vortex is immediately pulled onto the Ethereal Plane. There is a 10% chance that anyone merely passing through the chamber is similarly affected.
- 11. Pool of Black Crystal: Clumps of strange black crystals protrude from the walls of this natural cavern. The cerulean pool, rimed with more of the black crystals and stygian in its depth, is home to the Tentacled Thing.
- 12. Waterfall Cavern: Portraits and statues of multi-colored, living water fill this chamber. The roar of the waterfall provides pleasant white noise. Two of the "statues" are actually water elementals *geased* to protect the art.
- 13. Bedchamber: Small globes glowing with magentic hues float through this richly-accoutered bedchamber. A poltergeist haunts the room, but anyone holding one of the globes is invisible to him. The globes burst like soap bubbles if removed from the room.
- **14. Circle of the Fiend**: 6 legless, well-cushioned chairs float around a magic circle. If any of the chairs are used, the illusion of a pit fiend appears in the circle. If attacked, the pit fiend vanishes forever. If addressed, the pit fiend will answer 1d6 questions as per a *commune* spell. If blood is shed in the circle, the pit fiend summons 1d6 lemures who serve their blood master for 1d20 days.
- **14A. Fairy Pond**: The lily pond here is home to a water fairy named Ussa. Ussa is petitely attractive, knows much of the complex, and is a consummate liar. She will particularly warn the PCs not to trust the "fiend below" (referring to the pit fiend illusion in area 14).
- 15. The Twice Pit: The pit is 20' deep. Those who fall then suffer reverse gravity and fall up to the floor of the inverted chamber.
- 15A. Battle Chamber: Animated toy soldiers endlessly play out the assault upon the Moathouse in miniature. If disturbed they band forces against the interlopers.
- 16. Crystal Lies: A crystal ball sits on a pedestal of dreadwood. It shows only endless lies until the victim realizes it's lying. It then reverts to normal operation.
- 16A. Tomb of Many Callistos: The 12 sarcophagi in this room each contain an identical corpse.
- 17. Eldritch Pole: A pole of blackened adamantine thickly etched with arcane runes extends from area 17 to area 17A (it can be easily climbed). The flagstones in this chamber are rounded domes. Several stones, if pressed upon, glow with a magical light which will be mirrored by the identical stones in the inverted chamber.
- **17A.** The Other End of the Pole: Indistinguishable from area 17.
- 18. Hall of Mobius Portraits: 13 portraits hang on the walls here. 11 depict the other mobius chambers and can be climbed through as if they were windows (return is not possible). The remaining 2 depict strange vistas, but are quite impassable.
- **18A.** The Imperfect Mirror: The floor of this chamber is mirrored glass, but does not reflect anyone walking upon it. At first glance, it appears to reflect area 18 perfectly, but anyone studying it carefully will realize that their own reflection is imperfect its actions slightly (and disturbingly) different from their own.
- 19. Reagent Stores: The low, tightly crammed shelves in this chamber contain a vast storehouse of common magical reagents. A thorough search turns up 6 pearls suitable for *identify* spells. A dusty skull sitting atop one shelf acts as a *stone of alarm*, screeching loudly if any of the room's contents are disturbed.
- **19A.** Garden of Black Roses: The room is filled with black-bloomed roses. They fill the room with mild, nausea-inducing fumes. The blooms themselves are a contact poison. A giant black snake (immune to the poison) lairs here.
- 20. Sphere of Twin Trees: The interior of a huge sphere of smoky-grey glass (impossibly four times the size of the area shown on the map). Those inside can walk completely around the sphere in all directions. In the center of the chamber are two large, gnarled trees, growing in opposite directions with their roots tangled together around a silvered branch of Yggdrasil (which can be used as a staff with the function of a *rod of wonders*). The tree with leaves of pure white is home to the Pearlescent Dryad. The tree with leaves of midnight black is home to the Obsidian Dryad.

The Omenous Portent of the Highlands Meteor

Tim Hensley (geistweg@gmail.com)



Background: During the long winter months, the Highlands witnessed the fiery crash of a silvery meteor into nearby Dover's Peak. Being superstition, they took it as an omen that the harvest would be particularly bad this year. As the growing season began, however, the ill fate appeared in the guise of farmers going missing. The PCs are hired to investigate the crash for signs of the missing people and a possible means to appease the heavens.

GM's Note: The meteor was actually a crashing flying saucer. The aliens onboard survived and have been using local humanoids to "farm" the surrounding land for "food." General guidelines for the aliens are listed below.

Encounter Key:

1 square = 10 feet

- 1. **Entrance:** A cave in Dover's Peak makes the most reasonable entrance. Like much of the complex, it's dark and smells slightly earthy.
- 2. **First sentry:** 2 Orcs stand guard in this natural alcove. Treasure: light coins.
- 3. **Stasis trap:** Walking around the corner triggers a stasis device (treat as *Hold Person* spell, save is treated as *Slow* spell), giving the orcs in #4 and #5 a chance to attack.
- 4. **Sleeping quarters:** This large cavern

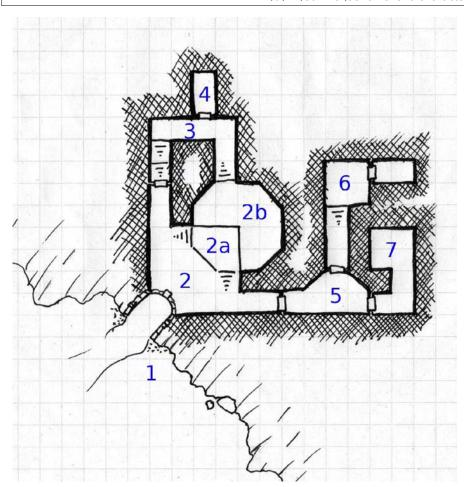
serves as the sleeping quarters for 10 orcs. If the trap at #3 is triggered they will rush to attack. Treasure: light coins.

- 5. **Kitchen cavern:** The kitchen is a makeshift fire pit with various large metal pots. Stores of rancid meat and other such supplies are stacked on the south wall. A dry well in the northern section drops into area #12.
- 6. **Chasm:** The cavern opens into a 40' wide chasm that falls hundreds of feet. The southern corridor is nearly 25' lower than the northern.
- 7. **Ambush:** If the stasis trap is tripped an alien will wait in this alcove to ambush the players as they attempt to cross the chasm at #6
- 8. **Iris valve:** If the players come from area #7 this will be opened; if they come from area #9 it will be closed. If it's closed, the doors will require a lot of damage to get through.
- 9. **Open valve:** This iris valve was stuck open during the crash.
- 10. Closed valve: The aliens keep this valve closed unless they're disposing of bodies in area #13. It will require a lot of damage to get through.
- 11. **Secret doors:** Nothing is visible of the door, but there are alien looking handprints on the wall next to each of these secret doors. Placing the hand of an alien on the print will trigger the door.
- 12. **Below the well:** The well in #5 drops 25' to this chamber. The chamber is empty but if the Mouther in area #13 hears/detects the PCs it will begin gibbering.
- 13. **Mouther lair:** The aliens have been disposing of the remnants of their victims in this giant chamber. Over the last month the remains have soaked up the ships radiation enough to coalesce into a Gibbering Mouther; like all such creatures it will attempt to draw the party into the chamber in order to attack.
- 14. **Cockpit:** This large metal room contains several chairs and consoles shaped and fitted to the aliens. Three aliens will be found here, guarding the inside of their ship, where they'll fight to the death. Along the northwestern wall are six lidless coffins containing unconscious farmers, wrapped in a gauzy, web-like substance. Treasure: Various odd, but valuable, devices made of precious metals.

Aliens: Each alien should be drafted as a moderate opponent with slightly better than average defenses and weak natural attacks; however, they carry Death Ray guns (save reduces to damage instead).

The Tomb of Dûrahn Oakenshield

(by Dyson Logos for level 3 characters)



The tomb of the dwarven warlord Dûrahn Oakenshield is said to still be home to his remains, including his skull which is needed by his clan brothers now to prove their provenance in order to reclaim their title.

Wandering Monsters

1 in 6 every turn of wandering monsters

1-3. 2 guards from 2b 4-5. 2 guards from 5 6. Leader from 7

If a wondering monster rolled is already slain, then no encounter occurs.

Map Legend

1 square = 10 feet

Doors

strong wood construction. hinges are old and not oiled.

Lighting

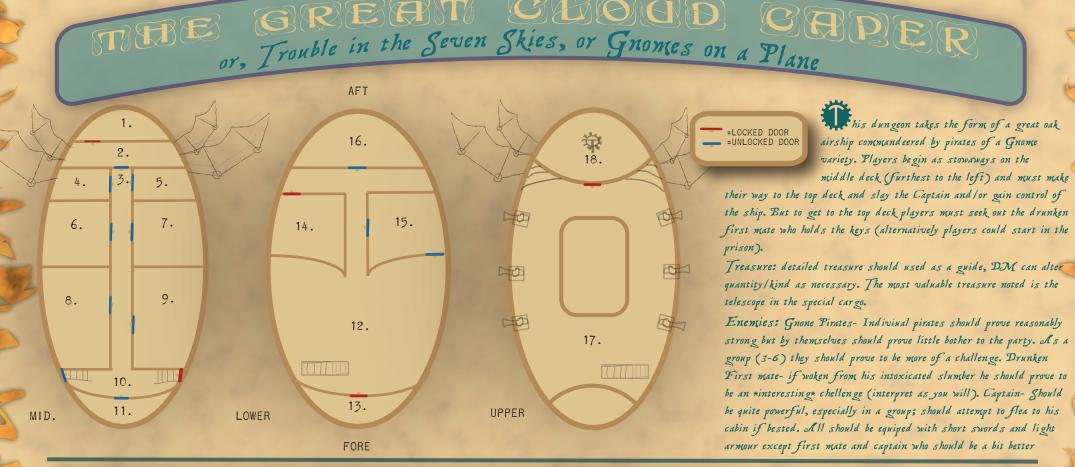
natural light in 1 natural light from outdoors in 2 shadowy light from outdoors in 2a very dim light from outdoors in 2b no light in 3, 4 & 6 torches in 5 & 7

Structure

hewn stone with masonry overlay floors are clean and smooth

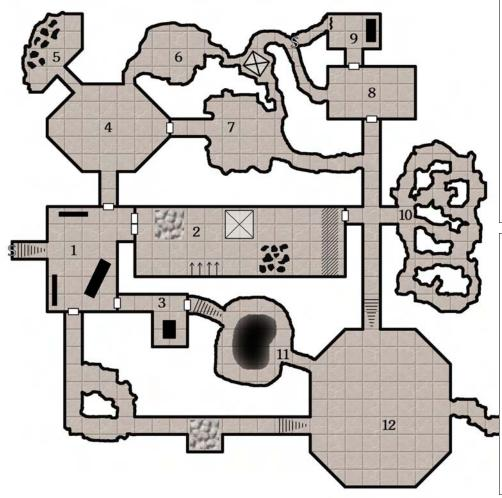
- **1. Tomb Entrance:** The entrance to the tomb is a massive stone archway obviously carved by dwarven craftsmen in years past. The archway is built into the cliff face in the cemetery of the abandoned city looking up from the entrance the ruins of the old city hall can be seen amongst the trees sixty feet up on the top of the cliff. There is a 15 foot wide passage leading ten feet into the tomb from here, to room 2. Trails in the graveyard indicate that people travel to or from this tomb with some regularity.
- 2. Antechamber: This multi-level room was the main room of the tomb, where offerings were made to the ancestral dwarves and their deities, as well as where mourners would gather before opening the doors to the individual tombs. The ceiling of this chamber is 35 feet above the floor and bears a mosaic of a dwarven noble with gold armour and a huge axe. Both 2a and 2b look down on room 2 2a is 8 feet above the floor level, and 2b is 24 feet above floor level. The floor is scattered with debris from outside mostly leaves and some dirt, along with many dwarven skeletons in funeral wrappings (evicted from 2b). See rooms 2a and 2b for encounters.
- 2a. Raised Platform: This section of the antechamber is raised 8 feet above the floor below, and is accessed by one of two open stairs. There is a brazier in the northeast corner. 2 human raiders are on this platform on guard duty (one on watch, the other sitting in the corner). Unless the party is exceptionally sneaky, they will have seen their shadows obscure the sunlight when they entered if the party is entering by day.
- **2b. Observational Chamber & Tomb**: This raised chamber has niches carved into the walls where dwarven remains were once kept. It is the primary camp of the raiders, with 4 **human raiders** up here right now there is a small fire pit and a table and four tree-stump chairs in the rough middle of the room, along with 8 small cots spread along the floor against the walls.
- 3. Stairway Passage: This passage way has stairs leading up 16 feet to it from room 2 and stairs leading up another 8 feet to room 2b. It is empty and dark
- 4. Isudan's Crypt: The door to this chamber is slightly ajar. Inside is a sarcophagus within which are the remains of a dwarf Isuldan son of Dûrahn.
- **5. Guard Room**: This room was once a crypt like 2b, with niches in the walls. The door to the North is barred and locked, the door to the East is ajar. 2 human raiders are here, guarding the doors.
- **6. Dûrahn's Crypt**: Since the defilement of the tomb by the raiders, Dûrahn has been forced back into unlife as a dwarven wight. Treat as a wight in all ways, but his heavy golden scale mail improves his armour class by 2. He waits behind the door to his crypt at the top of the stairs. His axe is forgotten in his sarcophagus, the haft rotted away, the enchantment long gone. The amulet he wears is worth 1,000 gp.
- 7. Gneissus' Crypt: Once the crypt of Dûrahn's wife, this tomb has been taken over by the leader of the raiders. He is a level 4 thief with +1 leather armor and a +1 sword. He has a potion of healing and a potion of gaseous form he will use to escape if needed. On the table are his books indicating that he sold the treasures of the tomb to merchants and fences in the nearby city. A coffer under his table contains 1,000 gold and 4,000 silver.

Human Raiders: level 2 thieves with leather armor, sword, 3 daggers and light crossbows (with 10 quarrels). Each has 2d20 gold pieces and 2d20 silver pieces.



GREAT CLOUD

📂 1. STOREROOM (ENTRANCE)– Locked door that can be picked (easy) or bashed (easy) or players can make noise to attract attention of nearby guard. If sufficient noise is made then guard in room 2 may notice. 2.RIGGING ROOM- One Gnomish Pirate, if not dealt with in room 1.3. CORRIDOR. 4. WORKSHOP- Full of Gnomey bits and bobs. If workbench is tampered with a shock trap is released. 5. MINI LABORATORY-Full of bubbling potions. A successful tsearch roll reveals a potion of intelligence and a potion of strength. 6. ENGINE ROOM- Contains the ship engine, if damaged or destroyed may cause ship to crash. Contains tools. Very loud. If players spend more than 2 rounds they take sonic damage unless preventative measures are taken. 7. SLEEPING QUARTERS- Contains 2 Gnome Pirates (some may be sleeping to begin with). Several chests altogether containing gold and common clothes. 8. SLEEPING QUARTERS-Contains four Gnome Pirates, several chests containing more gold and common clothes. 9. DINING ROOM- Contains set common cutlery. Also a cabinet of expensive cuttlery with a shock trapped handle. 10. STAIRS- there are two sets of stairs, one leading down, one leading up (upper stairs lead to locked door- very hard to pick-key gained from first mate in room 13). 11. GALLEYIKITCHEN- Contains a Gnome pirate chef. Also contains cheap utensils. A Gnomish cookbook. A locked chest contains several valuable wines (medium lock), chef holds key 12. MAIN LOWER DECK- Contains six sleeping Gnome Pirates, will wake easily if disturbed. 13. SPECIAL CARGO HOLD- Entrance is locked (very hard), key obtained from First Mate in room 16. 13. MOSTLY EMPTY CRATES- Successful search roll reveals very expensive telescope. 14. Prison- holds two prisoners- Jerome the Gnome (Chaotic good) and Cpt. Jones of the Gnomes (Lawful Evil). Each will attempt to persuade the party that they are good and that the other is evil and will backstab them if set free. 15. TEMPLE- Temple of a god of travel, engineering or something equally Gnomish. Contains Cleric Quentin who will not attack players unless provoked. May heal party if persuaded. 16. MAIN CARGO HOLD-contains First Mate passed out in, holding keys to special cargo and top deck door. Also contains crates containing normal weapons (short swords, short bows, daggers etc.). 17. TOP DECK- Contains four Gnome Pirates and Gnome Pirate Captain. When losing the battle the Captain will run to his cabin. 18. CAPTAIN'S QUARTERS-Locked (medium), keys held by pirate captain. Also a chest of 200 gold, various trinckets and gems.



Background

Where do all those traps come from? How does your megadungeon get restocked with bats and skeletons? That's right, level 7A, located halfway between levels 7 and 8, just beyond the secret door!

The PC's can treat this as a standard hack-n-slash, or they can haggle with the kobolds for the latest tricks and traps, and maybe even pick up a pet giant spider or two.

The kobold entrepreneurs will follow the party incessantly, fawning, and asking if there is anything they are looking for in particular. All inhabitants are peaceful unless provoked.

Lighting: Torches everywhere except 5 and 10.

Random Encounters (1d20 every 10 minutes)

1-10: No encounter

11-12: Magic mouth, shouts random questions

13-17: 1d4 kobolds with giant spider

18–19: 2d6 tame giant rats

20: The giant worm from area 10

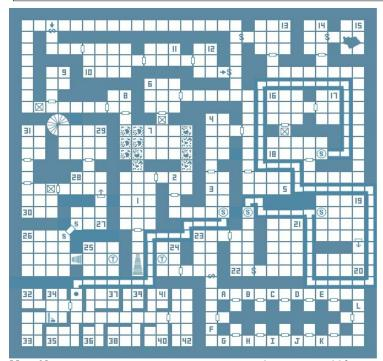
Traps (1d6)

- 1. Gas, blindness and weakness
- 2.1d6 flaming arrows
- 3.10' pit with spikes
- 4. Collapsing wall
- Teleport to Reception Area, all clothes that the PCs are wearing are randomly interchanged
- 6. Broken trap, roll again for type
- 1. **Reception Area**: Two stone benches, large stone sarcophagus desk, 1d4+2 kobolds, giant spider on leash. Top of desk has assorted potions, vials of poison gas, all neatly labelled with prices. A hidden compartment within the desk contains 50 silver, 20 gold, and assorted gems.
- 2. **Trap Showroom**: From left-to-right, there is a blindness and weakness gas trap, a flaming arrows trap, a 10' pit with spikes, a collapsing wall trap, and a teleport trap (see Trap Table for details). All traps can be disabled via levers under the desk in area 1. Giant rats are used for demonstrations. The pit trap has a desiccated halfling thief, wearing a magic dagger with a jeweled pommel. Each trap is hand-built to custom order, with free delivery to all dungeon levels.
- 3. Break Room: 2d6 kobolds + 1 leader-type kobold, sitting at a scarred wooden table, minor treasure.
- 4. **Spider Farm**: Lease or buy spiders, 6 kobolds running 3 giant spiders through their paces. Two sickly giant spiders in cages, one has 4 glass eyes (really diamonds). A dense web near the ceiling has a dead kobold in it "Poor Scabby never was a fast runner."
- 5. Trash Dump: (Pitch black) Huge mound of broken traps and shattered stalactites. A large gray ooze lives in the center. Every 5 minutes of exploring, roll on the trap table.
- 6. Empty Room
- 7. Dungeon Accessories: Hollow stalagmites, 12 large pots of dungeon dust, 2 sets of giant wooden feet, for use with the dust. Bats flitter about.
- 8. **Undead Dealer**: Sign on entrance "Sale on skeletons! 10 silver each! Money back guarantee!". Inside: 12 corpses in various states of decay, 2d4 animated skeletons, mildly evil cleric named Raleth. Raleth has a magic rod and an obsidian unholy symbol.
- 9. Raleth's Room: A curtain conceals a secret passage. If Raleth is attacked, he will run around, re-enter area 8, and attempt to reanimate his skeletons.
- 10. Lair of the Giant Worm: (Pitch black) This huge worm can easily swallow an unlucky adventurer. Stomach acid causes ongoing damage. If found wandering, adventurers can use torches to herd the beast back into area 10.
- 11. Pool of Reflection: Kobolds shun this area ("bad bad monster") except when they need water. At the bottom of the pool is a very lifelike statue of a medusa.
- 12. **Dragon in a Bottle**: In the center of this tall cavern lies a huge old red dragon, Drangorg by name. Actually a young red dragon in disguise. A shelf on the back wall (15' above floor) holds 20 potions of growth, hidden behind these are 500 copper, 750 silver, and 200 gold, all very neatly stacked. This is Drangorg's share from the Rent-a-Dragon service.

The Power Behind the Throne

The stone sarcophagus desk contains a very cranky lich named Karerak. He is the original owner of this dungeon level, and was trapped within the sarcophagus by the kobolds. If all 5 levers within the desk are pulled simultaneously, then the lid will arise and Karerak will awaken. Inside are gems and jewelry worth 500 gold. In his hands, the lich holds a highly-reflective silver-plated shield with the hideous image of a medusa burned within it.

Mountain Lair of the Misanthropic Magus — To gain a huge reward, the characters must rescue the Merchant's daughter Layona from some Bandits, rumoured to be hiding out within a nearby mist-laden mountain.



Map Kev

1 square = 10 ft

S - Secret Door, an arrow means it only opens from one side Circled S - Secret Trapdoor.

Circled T - Teleporter. Transports individual to another room. Boxed X - Trap. Room 7: 10ft deep covered pit with tar at the bottom, a dropped torch will ignite it. Outside Room 9: pit with spikes. Room 18: Block falls from ceiling. Room 30: 2 in 6 chance anyone (except the Magus) stepping there will teleport to another room. Roll 1d12 for room number. **Rumours** (Roll 1d6 once per character at start.)

1 to 2 - A local shepherd went missing two days ago.

3 to 4 - The Merchant's daughter is shy and timid.

5 to 6 - The Old Man of the Mountain is a reclusive Magus.

Wandering Monsters

The GM should check every third turn; 1 in 6 (roll1d6) chance. If encountered, roll 1d6 to indicate which monster. Then roll again for the number encountered.

1 to 2 - Goblins. 3 - Giant Rats

4 - Giant Fire Beetles 5 - Bandits 6 - Roll Twice.

Restocking Visited Rooms If Return To Lair (1d6).

1 to 2 Monster (Roll on wandering Monster table)

3 to 6 - Empty (1 in 10 chance of hidden Treasure Chest).

Contents of Treasure Chests

2 in 6 chance of gas being released on opening, causing intense itching, if saving throw is failed, the opener cannot cast spells for 2d4 rounds as cannot concentrate.

Silver 1d6 x 100. Gold (3 in 6) 1d6 x 10. Gem (1 in 20). Minor Magic Item (1 in 20).

Entering The Mountain Lair

After opening tall iron gates halfway up the mountain, a long steep flight of stone steps leads down to Room 1.

Lair Description

Rooms and tunnels (mostly 10ft high) are unlit. Magus' chambers are warm and lit by oil lanterns. The entire Lair, apart from Rooms 35 – 41, is magically sound-proofed so noises are contained within each tunnel/room. All doors are closed, A - L's are stuck shut and must be forced open.

Room Kev written by Sean Wills 1 Entrance Hall: Pastoral Murals on Walls. 1d6 Giant Rats. 2, 5, 6, 8, 12, 14, 16, 32 **Empty:** Roll 1d6 once per room: 1 to 4 - Water drips from ceiling at regular intervals. 6 - Goblin graffiti on walls 5 - Low ceiling (4ft) 3 Chamber of Cacophony: Discordant noise fills the room if both doors are closed, making spellcasting impossible. 4 Black Pool: Sunken floor, 5ft deep pool of oil. Will drain if both doors are left open (takes 1d4 rounds), revealing stone steps leading down from both doorways. Close doors to refill. 7 Cave In: ceiling collapsed, blocking access on two sides 9 100ft Ceiling: zero gravity when door is closed, entrants float about unless wearing plate or heavily encumbered. 10 **The Drop:** Once either door is opened the floor drops by 10ft within a round, revealing a niche with a Gelatinous Cube inside. When both doors are shut the floor will rise back. 11 Flypaper: Entrants stick to floor if they fail their saving throws. Burning a person's feet free takes 2 rounds. 13, 19, 22 Bandit Guard Posts: 2d4 Bandits in each. 15 **Deep Pit:** 1d6 Stirges will fly out to attack. 17 **Storeroom:** Crates. Yellow Mold on an empty chest. 18 Gallery: Ceiling has a painting of a dragon hunt across it. 20 **Dark Room:** One-way door opens into this. Non-magical light cannot penetrate the dark. There is a Zombie here. 21 **Bandit HQ**: Table, bunks, keg of beer, Bandit Queen (who is actually Layona), 1d6 Bandits, Treasure Chest. 23 Bat Cave: Giant Vampire Bat hangs from the high ceiling. 24 **Teleporter Room:** Currently de-activated. The device needs the Star pendant inserted in depression and turned to activate the teleporter to transport people to Room 25. 25 **Teleporter Room:** Straw and empty barrels in the bottom left corner. 1d3 Giant Ticks are nesting there. 26 Guardroom: Ogre with wolf on guard. 27 Gas Room: Anyone attempting to open the one-way door into 28 has a 2 in 6 chance of setting off this trap, filling the room with gas (if fail saving throw then sleep for 1d4 rounds)

28 Parlour: Richly furnished. Easel, brushes, paint palette. 29 **Storeroom:** Sacks of food and provisions with a Giant

Spider (smaller) hiding amongst them. Staircase leads to a secret exit/entrance at the base of the mountain.

30 Study: Bookcases. The Magus sits behind a desk writing in a large leather-bound libram while smoking a pipe.

31 Magus' Bedroom: Treasure Chest under bed.

33 **Cell:** Halfling shepherd imprisoned here.

34 Guardpost: Goblin Jailer on guard. Winch mechanism on wall operates portcullis to cell. Takes two rounds to lift/lower. 35 - 41 Goblin Quarters: mattress, pot. 1d3 Goblins in each 42 Leader's Room: Mattress, table. Hobgoblin with Star pendant and 1d6 Bodyquard Goblins. Treasure Chest. A - L Catacombs: No wandering monsters in this section. If A=1. B=2 etc. roll d12 for the location of a Shadow and a Treasure Chest. All other catacombs contain Skeletons; each

Arms and Armour

When Goblins or Bandits are encountered, 2d6 should be rolled for each individual, one die for the weapon they carry, the other for the armour they wear. Bandit Queen, Hobgoblin and Bodyquard Goblins add 1 to each roll.

has a 2 in 6 chance of coming 'alive' within 1d4 rounds,

1 to 3 Spear No Armour 4 to 5 Light X-Bow Leather Armour Sword and Shield 6+ Chainmail Shirt