THE HERO SYSTEM PAGE 16 TO THE PROPERTY OF THE






STEVEN S. LONG

THE HERO SYSTEM BASIC RULEBOOK





THE HERO SYSTEM BASIC RULEBOOK

Quick-Play Rules for the HERO System

Author: Steven S. Long

Layout and Graphic Design: Bill Keyes

Cover Graphics: Andy Mathews, Albert Deschesne, Fred Hicks

Interior Artwork: Brett Barkley, Christopher Burdett, Storn Cook, Anthony Cournoyer, Aléjandro Garza, Joshua Guglielmo, Brian & Brendon Fraim, Melissa Gay, Sam Kennedy, Chris Legaspi, Greg Smith, Christian N. St. Pierre, Imario Susilo, and Jason Williford

Dedication: We'd like to dedicate the Basic Rulebook to our hardworking corps of volunteer GMs who run games for us at Origins and GenCon, and anyone else who runs *HERO System* games at conventions, game stores, or other places where gamers first encounter the *HERO System*. Thanks for helping to spread the faith!

Special Thanks: The HSBR's roots lie in *HERO System Sidekick*, a similar book that Hero Games published in 2004. We were fortunate to have a large group of playtesters help with the creation of that book, and we'd like to thank them here once more: Tobie Abad, Toby Akers, Katherine Allen, Jay Anyong, Kate Aton, Dexter Ball, Barry Battle, Torsten Beck, Tommy Bisanz, Thomas Biskup, Lee Blankenship, Jonathan Bodey, Brett Bowman, Jackie Brenegar, Mike Brown, Gwynne Brunet, Christopher M. Cadeau, Amie Marie Carey, Sabrina Carlin, Sean Carlin, Ken Carlson, Marcelo H. Cerri, Thomas Clegg, Barbara Coble, William Coble, Joseph Cocco, Randy Conklin, Robert Cote, Jesse Cox, Russel Cox, Charlie Critz, The Cumberland Fire-Eaters (Dave Insel, Paul Reed, Cody Reichenau, S. John Ross), Dan Dean, Matthias Deigner, Thomas Dembach, Thalles de Mello, Patrick Deters, Beth Drummond, Zachary Drummond, Bryant Durrell, Suzanne Eggebrecht, Ian Eller, Derek Ellis, Ali Eslami, Gabriel Falcon, Doug Field, Tammy Field, Aaron Fink, James Flanagan, Ken Flickstein, Rob Flock, Sven "8t88" Flottmann, Anthony Flynn, Dick Forney, Bruce Frazier, Slaine Fullerton, Wes Ganote, S. Alexander Gentry, Aaron Gilbank, Lisa Graff, Ryan Graff, Melissa Grant-Ricks, Jason Gray, Phillip Green, Tara Green, Rick Haufe, Scott Henry, Don Hoban, Sean Hoban, Lenard Ignacio, John Jelsovsky, Chris Johnson,

Steve Jones, Oliver Kammann, Ali Kaplan, Cary Karraker, Daniel Kasatchkow, Kevin Keel, Matthew Kerwin, Christine Kinney, Jonathon Kirkland, Ben Kisner, Stephen Klozik, Dave Kramer, Kerstin Kramer, Scott Krok, Jenn Lach, Mike Lach, Keegan Lacy, Michael Larrimore, Kristen Lebowski, Steven Lebowski, Feral Lewis, John Longenbaugh, Aimee Love, Aidan Malony, Ian Malony, Mike Malony, Ryan Malony, Sean Malony, Pedro Manholer, Vince Mariotte, Adrian Martinez, Keith McGee, Jr., Keith McGee, Sr., Charles McGinnis, Chris Meid, Luiz Gilberto O. Messias, Ron Micksch, Douglas "Hive" Miller, Will Mistretta, Justin Mitchell, Susanna Mitchell, James Morris, David Mowery, Ray Moyer, Baraka Murdaugh, Eric Nannamen, Brendon Nuenfeldt, Melanie Oehlmann, Alexander Osias, Jeff Overman, Deanna Palmer, Jaguar Palmer, Peter T. Palmer, Peter W. Palmer, Tania M. Palmer, Wylie Palmer, Meredith Peck, Scott Petersen, Marion Peuschel, Keith Phemister, Greg Piasentin, Jenny Precht, Dan Poryanda II, Robert Pulchini, Mike Rodriguez, Ted Rowe, Jr., Slobodan "Slobo" Sardi, Jörg Schumacher, Chris Shaffer, Vincent Michael Simbulan, John Simons, Tomas Skucas, Brian Sniffen, Justin Stamen, Kyle Stephens, Heather Strange, Chris Streb, John Stepp, James "Cracky" Summa, Jacob Szeluga, Chris Tatro, James Tauscher, Jochen Terstiege, Thorne, Gary Trumble, Kim Roark Trumble, Mark Ulbrich, Wagner Utiel, Richard Vaillancourt, Brett Walston, Lorraine Walston, Taylor Walston, Joel Williams, Jennifer Williamson, William Yon, Bonnie "B-Chan" Zabytko, Argelia Zaucha, and Joe Zaucha.

HERO SystemTM * is DOJ, Inc.'s trademark for its roleplaying system.

HERO System Copyright © 1984, 1989, 2002, 2009 by DOJ, Inc. d/b/a Hero Games. All rights reserved.

Champions, Dark Champions, and all associated characters © 1981-2008 Cryptic Studios, Inc. All rights reserved. "Champions" and "Dark Champions" are trademarks of Cryptic Studios, Inc. "Champions" and "Dark Champions" are used under license from Cryptic Studios, Inc.

Fantasy Hero Copyright © 2003 by DOJ, Inc. d/b/a Hero Games. All rights reserved. Pulp Hero Copyright © 2005 by DOJ, Inc. d/b/a Hero Games. All rights reserved.

Star Hero, Justice Inc., Danger International, and Western Hero Copyright © 2002 by DOJ, Inc. d/b/a Hero Games. All rights reserved.

No part of this book may be reproduced or transmitted in any form or by any means, electronic or mechanical, including photocopying, recording, or computerization, or by any information storage and retrieval system, without permission in writing from the Publisher: DOJ, Inc., 226 E. 54th Street, #605, New York, NY 10022-48541.

Printed in Canada. First printing August 2009.

Produced and distributed by DOJ, Inc. d/b/a Hero Games.

Stock Number: DOJHERO1003 ISBN Number: 978-1-58366-122-2

TABLE OF CONTENTS

INTRODUCTION	5
What's The Difference?	
Where Can I Get Some Help?	
What Else Is Out There?	
BASIC RULES AND CONCEPTS	
Game Basics	
Character Creation	
Combat	
Character Points	
Restrictions On Spending Points	
What Not To Spend Points On	
Character Design Guidelines	
CHARACTERISTICS	
Movement	
Explanation of Characteristics	
Characteristics Table	
Other Characteristics Rules	
SKILLS	
Buying Skills	
Using Skills	
Skill Modifiers Table	
Skill Roll Table	
Time Chart	
The Skill List	. 24
Skill Descriptions	
PERQUISITES (PERKS)	.31
Perk Descriptions	.31
TALENTS	. 32
Talent Descriptions	. 32
Perks and Talents Summary Table	
POWERS	
Special Effects	
General Rules	
What Powers Do	
Using Powers	
Categories of Powers	
Adjustment Powers	
Attack Powers	
Body-Affecting Powers	
Defense Powers	
Mental Powers	
Movement Powers	. 40
Movement PowersSense-Affecting Powers	
Sense-Affecting Powers	. 40
Sense-Affecting PowersSensory Powers	. 40 . 41
Sense-Affecting Powers	. 40 . 41 . 41
Sense-Affecting PowersSensory PowersSize Powers	. 40 . 41 . 41 . 41
Sense-Affecting PowersSensory PowersSize PowersSpecial PowersStandard Powers	. 40 . 41 . 41 . 41
Sense-Affecting Powers Sensory Powers Size Powers Special Powers Standard Powers Power Descriptions	.40 .41 .41 .41 .41
Sense-Affecting Powers Sensory Powers Size Powers Special Powers Standard Powers Power Descriptions ADVANTAGES	.40 .41 .41 .41 .41 .45
Sense-Affecting Powers Sensory Powers Size Powers Special Powers Standard Powers Power Descriptions ADVANTAGES Buying Advantages	.40 .41 .41 .41 .41 .45 .62
Sense-Affecting Powers Sensory Powers Size Powers Special Powers Standard Powers Power Descriptions ADVANTAGES Buying Advantages Using Advantages	.40 .41 .41 .41 .45 . 62 .62
Sense-Affecting Powers Sensory Powers Size Powers Special Powers Standard Powers Power Descriptions ADVANTAGES Buying Advantages	.40 .41 .41 .41 .45 . 62 .62

LIMITATIONS	67
Taking Limitations	
Limitations Descriptions	
MULTIPOWERS	72
EXAMPLE POWERS	73
Cyberware	73
Psionic Powers	74
Spells	
Enchanted Items	76
Superpowers	77
COMPLICATIONS	
Complications Descriptions	79
Experience Points	
SIZE TEMPLATES	
EXAMPLE CHARACTER	86
SENSES AND PERCEPTION	90
Perception Rolls	90
Targeting And Nontargeting Senses	
Sense Groups	90
ENTERING COMBAT	91
Combat Basics	
Game Scale	91
Combat Time	91
The Speed Chart	
Beginning Combat	92
Actions	
Holding an Action	93
Aborting an Action	
FIGHTINĞ	94
Attack Rolls and Combat Value	94
The Attack Roll	94
Calculating OCV And DCV	95
Combat Sequence Checklist	95
Mental Combat	96
Combat Modifiers	96
Combat Maneuvers	
Explanation Of Standard Maneuvers	98
DETERMINING DAMAGE1	01
Damage Class 1	01
Normal Damage Attacks1	01
Killing Damage Attacks1	01
Taking Damage1	01
Normal Damage1	
Effects of Damage1	03
Stunning1	03
Knockout1	
Injury 1	
Death1	
Knockback1	
RECOVERY1	
Holding Breath And Drowning 1	
Recovering BODY1	04

Presence attacks	. 105
EXAMPLE OF COMBAT	.106
LIVING IN A DANGEROUS WORLD :	.110
BREAKING THINGS	.111
VEHICLES	.113
Using Vehicles	.115
Vehicles In Combat	.115
WEAPONS AND ARMOR	.116
HERO SYSTEM GLOSSARY	. 130
Index	. 133



INTRODUCTION

he HERO System, the award-winning roleplaying game rules set that got its start as Champions in 1981, is renowned for its flexibility, customizability, and wealth of detail. Instead of forcing players and GMs to create characters based on a limited conception of how a game should work, or requiring them to pick abilities from a finite list, the HERO System lets you design anything you want for your character and campaign, however you want it. However, HERO's strengths come at the price of some complexity. The HERO System has a lot of rules, terms, and information — and sometimes that makes it seem daunting to newcomers. Most gamers who give it a try soon discover that its internal consistency makes it much easier to learn than they thought, but there's still an initial learning curve.

To make the learning process easier, Hero Games presents the *Basic Rulebook*. The "BR" is a set of easily-learned "core" rules that can get you up and running in a *HERO System* game quickly.

What's The Difference?

BR differs from the full HERO System rules in just one major respect: the amount of details, options, alternatives, and minor/special rules available. The core mechanics of the two systems — how you make an Attack Roll or a Skill Roll, how characters take damage, and so forth — are identical. But where the HERO System might include ten paragraphs and four special Power Modifiers to explain a particular Power and provide ways for gamers to customize it, BR probably only has a couple of paragraphs. It leaves out a lot of the detail and options of the full HERO System. The intent is to pare the HERO System down to its most necessary rules — that way you can easily learn them before diving into the more complex, but much richer, rules of the full system.

If you have a question about any element of the BR rules, the best place to look for the answer is the *HERO System 6th Edition* rulebook. It contains hundreds of pages of additional information, rules, explanation, examples, and options that BR does not. As you explore more and more of the rules, you'll gradually learn the full *HERO System* and discover that it's even more fun than BR.

Where Can I Get Some Help?

If the HERO System 6th Edition doesn't have the answers you seek, there are two other resources you can turn to for help. The first is the message boards at the Hero Games website:

www.herogames.com

The boards have hundreds of registered fans, many of whom post every day. They're one of the friendliest, most enthusiastic communities in gaming, and if you ask a question they'll answer it quickly.

Second, you can contact *HERO System* Line Developer Steven S. Long directly by e-mail at info@herogames.com. Steve is glad to answer questions from the fans about Hero's rules or products.

What Else Is Out There?

Hero Games and the *HERO System* have been around for nearly 30 years, so there are lots of resources you can use with the BR. There are tens of thousands of pages' worth of *HERO System* materials published by Hero Games for the various editions of the *HERO System*, and they're all easy to adapt to the BR rules.

Buying books isn't the only way to get into the game (though it's one we hope you'll try eventually!). In addition to all the things you'll find on the Free Stuff page at www.herogames.com, there are hundreds (if not thousands) of fan-created websites containing *HERO System* characters, campaign settings, house rules, and just about anything else you can think of.

UPGRADING TO THE FULL HERO SYSTEM

After you've worked with the BR for a while, you'll probably find yourself wanting to go beyond it — to expand the range of Skills. Powers. Advantages, Limitations, Combat Maneuvers, and other game elements available to you. If that's the case, you should consider upgrading to the full HERO System 6th Edition rules. They come in two books, Volume I: **Character Creation and** Volume II: Combat And Adventuring.

Because the BR rules are the same as the HERO System rules - just minimized and simplified upgrading is easy. All you have to do is start adding elements from the full rulebook to your characters as you need them. For example, if you want to create a character who's highly resistant to damage, you could pick up the 6th Edition rulebook, learn about the Power Damage Reduction, and buy it for your character.

Sidebars throughout this book list some of the *HERO System* elements the BR lacks, to give you an idea of what you'll find in the *6th Edition* rulebook.

BASIC RULES AND CONCEPTS

STANDARD HEIGHT AND WEIGHT

For BR purposes, all characters are 2 meters tall and weigh 100 kilograms (220 pounds). Powers, Complications, or other abilities they buy may change this, but that's the defined "norm" for the game.

efore you proceed to the meat of the BR rules, you should familiarize yourself with some of the basic concepts of the game. The text below also includes a short summary of the rules that you can refer to during the game.

GAME BASICS

DICE

BR uses six-sided dice (d6) to resolve combat, the use of Skills, and similar situations. The number before the "d6" notation indicates how many dice to roll; for example, 12d6 means 12 dice; 2d6+1 means roll two dice and add one point to the total.

Most dice-rolling in BR requires you to roll 3d6 and get a result equal to or less than some number. This is written in the text by a minus sign (-) following the number. Thus, a Skill which your character can perform successfully on an 11 or less roll is written 11-.

Whenever you attempt any 3d6 roll — whether an Attack Roll, Skill Roll, Characteristic Roll, Perception Roll, or other roll — a result of 3 (three ones) always hits or succeeds; a result of 18 (three sixes) always misses or fails.

CALCULATIONS AND ROUNDING

In the *HERO System*, you use Character Points (see BR 14) to purchase all of your character's abilities and powers. Sometimes this requires calculations involving division or multiplication. When calculating the cost of something using multiplication or division, always round off to the next whole number in favor of the Player Character. Numbers from .1 to .4 round down; numbers from .6 to .9 round up; and .5 rounds up or down depending upon what's best for the character. If a calculation involves two or more separate parts, round at each separate step of the calculation. Regardless of the rounding rules, the minimum cost of anything is 1 point.

GAME SCALE AND MOVEMENT

Movement in the *HERO System*, and other things involving distance, are measured in meters, abbreviated "m." For example, a flying character might buy Flight 20m, meaning he can fly up to 20 meters as a Full Move.

CHARACTER CREATION

The heart of the *HERO System* is its rules for character creation. Using them, you can create any type of character, power, gadget, or ability you want, subject to the GM's campaign restrictions.

You build *HERO System* characters with Character Points (BR 14). A character purchases everything he can do, from his ability to lift heavy objects to his ability to use magic or superpowers, with Character Points.

Your GM will tell you how many points you have to build your character with — the more points he gives you, the more powerful your character is. You can spend most of your Character Points without any requirements, but you only get to spend some of them if you take a matching value of *Complications* for your character. Complications are disadvantages, hindrances, and difficulties that affect a character and thus help you to define who he is and properly simulate the concept you have in mind for him. For example, your character might be Hunted by an old enemy, or adhere to a Code Of Honor, or be missing one eye.

Beyond the number of Character Points available to you, the *HERO System* doesn't impose any restrictions on how you spend them. There's no rule that says you have to spend a certain percentage of a character's points on Skills, or that you can only spend 10 points on a particular Characteristic. In the *HERO System*, you have the freedom to design your character the way you want it — and the responsibility to create a fair, fun, and reasonable character that accompanies that freedom.

There are five things a character can buy with Character Points: Characteristics, Skills, Perks, Talents, and Powers.

CHARACTERISTICS (BR 17)

All *HERO System* characters have seventeen Characteristics (such as Strength, Intelligence, and Speed), which represent basic physical, mental, and combat capabilities common to most characters. An average human has Characteristics of about 5-10.

Several Characteristics have Characteristic Rolls equal to $\bf 9$ + (Characteristic/5) or less. For example, a character with a DEX of 20 has a DEX Roll of 13- (9 + (20/5) = 13). When the GM asks you to make a Characteristic Roll (such as a DEX Roll to walk along a narrow beam), you roll 3d6 like normal. The more you make (or fail) the roll by, the greater your degree of success (or failure). The GM imposes negative modifiers on the Characteristic Roll when you attempt particularly difficult feats, making it harder to succeed.

SKILLS (BR 22)

A character's Skills represent specialized knowledge or training he possesses. This includes such things as knowing how to fly a plane, investigate a crime scene, or fire a blaster pistol, or the character's in-depth knowledge about any subject you can think of (physics, Fire Demons, Great Britain, alien races...).

A character can try to get information, perform a task, or gain other benefits from knowing a Skill by making a Skill Roll. Each Skill has a Skill Roll, typically between 8- and 18- (the higher, the better). Most Skills are based on a Characteristic, just like Characteristic Rolls, and you roll all of them the same way: roll 3d6; if the total on the dice is less than or equal to your Skill Roll, your character succeeds; if it is higher than the Skill Roll, he fails.

PERKS (BR 31)

Perks are special resources a character has access to — money, contacts, permits or licenses, and the like.

TALENTS (BR 32)

Talents are unusual abilities or attributes a character possesses. They are usually better than Skills, but not quite as powerful as Powers — in fact, they're sort of a cross or "middle ground" between the two. They include things like a natural sense of direction, having extremely fast reflexes, or being able to speed read. Some of them involve rolls similar to Skill Rolls; others function automatically.

POWERS (BR 34)

Powers are abilities "beyond those of normal men," though you can also use them to create many abilities and devices which are perfectly appropriate for characters who are "normal men" (such as a gun, the ability to run faster than normal, or the like). Each Power costs a certain amount of Character Points, depending upon how powerful or useful it tends to be (often the cost is incremental, such as 5 Character Points per 1d6 of effect).

You can create any ability you can think of — flying, becoming invisible or intangible, changing shape, firing energy bolts or mental blasts — using Powers. They can simulate a superhero's powers, a wizard's spells, or a vigilante's super-skills, just to name a few. You also use Powers to construct equipment and weapons.

Advantages And Limitations (BR 62, 67)

Characters sometimes apply Advantages to make power better, or Limitations to restrict its use. Advantages increase a Power's cost, while Limitations reduce it. See BR 62, 67.

Multipowers (BR 72)

Sometimes characters buy Powers through Multipowers — a way to group Powers so they cost fewer points. However, this savings entails some restrictions on when and how the character can use the Powers in his Multipower.

COMBAT

HERO System combat is simple, but flexible. You can use the combat rules to perform just about any action or attack you can think of.

INITIATIVE (BR 91)

Two of a character's Characteristics — Dexterity (DEX) and Speed (SPD) — determine when he acts in combat, and how often. The rules divide combat time into 12-second Turns; each of those seconds is a Segment. The character's SPD indicates which Segments he can take an Action in; these Segments are his Phases. Thus, a character with 5 SPD has 5 Phases — five times each Turn when he can act. The Speed Chart (BR 91) indicates the Phases for each SPD.

In each Segment, several characters may have a Phase — for example, characters with SPD 3 and SPD 6 both act in Segment 4. All characters who can act in a Phase do so in order of DEX, from highest to lowest. Thus, a character with DEX 20 acts before one with DEX 18; however, a character may Hold his Action and act later in the Phase if he wants.

ACTIONS (BR 92)

A character may take an Action in each of his Phases. His Actions may include Full Phase Actions (which require his entire Phase) or Half Phase Actions, which require only half of his Phase (in other words, he can perform two Half Phase Actions per Phase). Full Phase Actions include using more than half of your meters of movement (a "Full Move") or recovering from being Stunned. Half Phase Actions include using up to half your meters of movement (a "Half Move").

Attacks are a special type of Action. A character may make a Half Move and then attack; in that case, the attack is considered a Half Move, too. But if a character makes an attack before making any Half Moves, the attack is considered a Full Phase Action. In other words, once a character makes an attack, that's all he can do that Phase.

Some Actions take so little time to perform that they are Zero Phase Actions. Characters can perform Zero Phase Actions at the beginning of a Phase or after making a Half Phase Action, but not after making an attack. Zero Phase Actions include turning a Power on or off.

Some Actions take no time at all, and can be performed whenever a character wishes, even if he doesn't have a Phase or has already acted in a Phase. No time Actions include making a Presence Attack, speaking, or making a roll when the GM asks you to.

ATTACKS (BR 94)

A character's Combat Value, or CV, determines his chance to hit targets in combat, and to avoid being hit.

HOW YOU WANT TO ROLL DICE

Here's a quick summary of the core resolution mechanics in the HERO System — in other words, how you want to roll the dice.

Skill Rolls, Characteristic Rolls, and Perception Rolls: You want to roll low on 3d6; the lower the roll, the more likely you are to succeed.

Attack Rolls: You want to roll low on 3d6 to hit; the lower you roll, the more likely you are to hit your target. This applies to physical combat, mental combat, and any other type of combat.

Damage/Effect Rolls: When you're rolling the dice of damage or effect for your attack, you want to roll high. The higher you roll, the more damage you do to the target, or the greater the effect your attack has.

Combat Value is two of a character's Characteristics: Offensive Combat Value (OCV) and Defensive Combat Value (DCV). Various Combat Maneuvers, Combat Skill Levels, and other factors may modify a character's OCV or DCV.

To attack, roll 3d6. Add 11 to your OCV and subtract the number rolled from the total. That indicates what DCV you can hit. If the target's DCV is equal to or less than that, you hit him; if it's higher than that, you missed him. For example, if a character has OCV 10 and rolls an 8, he can hit (10 \pm 11 \pm 8 =) DCV 13 or less.

Mental Attacks are slightly different. They use Mental Combat Value (MCV), which is defined by two Characteristics, Offensive Mental Combat Value (OMCV) and Defensive Mental Combat Value (DMCV). Otherwise, making a Mental Attack is basically the same as making any other kind of attack.

DOING AND TAKING DAMAGE (BR 101)

If your character hits his target with an attack, the attack does damage.



STUN And BODY Damage

There are two basic types of damage in the HERO System: STUN damage and BODY damage. Taking STUN damage decreases a character's STUN and can knock him out; taking BODY damage decreases a character's BODY, which causes injuries and can kill him. Almost all types of attacks cause one or both types of damage. Some, such as Mental Blasts, only cause STUN damage. Most, such as Blasts, Killing Attacks, punches, guns, and knives, cause both STUN and BODY.

Normal And Killing Damage

Another important distinction is between Normal Damage attacks and Killing Damage attacks. Most attacks do Normal Damage, but Killing Attacks do Killing Damage (which, as its name implies, is deadlier). Normal Damage and Killing Damage are calculated differently and applied to defenses differently. See BR 101 for more information

Defenses Against Damage

Characters have defenses which protect them against damage. All characters have Physical Defense, or PD (which protects against physical attacks like punches and clubs) and Energy Defense, or ED (which protects against energy attacks like laser beams or fire). PD and ED are Normal Defenses; they protect against Normal Damage. The character subtracts his defenses from the STUN and BODY damage done to him, and applies the remainder (if any) to his STUN and BODY. If a character hit with a 22 STUN, 6 BODY physical attack has 10 PD, he takes 12 STUN (22-10) and 0 BODY (6-10).

Normal Defenses offer no protection against the BODY of Killing Damage. For that, characters need Resistant Defenses, such as Resistant Protection or a worn suit of armor. See BR 59 for more information.

THE EFFECTS OF DAMAGE (BR 103)

If a character loses more STUN from a single attack than he has points of CON, he becomes Stunned (dazed and unable to act). In the above example, if the character has a CON of 12 or higher, he won't be Stunned by that attack; if his CON is 11 or less, he's Stunned. A Stunned character must spend a Phase to recover from being Stunned before he can act again.

If a character loses all of his STUN from one or more attacks, he's Knocked Out (unconscious) and completely unable to act. However, he wakes up when he regains STUN. Characters regain lost STUN by taking Recoveries. For each Recovery taken, the character gets back his Recovery Characteristic (REC) worth of STUN and END.

If a character loses BODY, he's injured — he suffers burns, cuts, bleeding wounds, broken bones, and so forth. If he loses all of his BODY (down to 0 BODY), he begins to bleed to death. When he reaches his negative BODY (for example, -10 BODY for someone who normally has 10 BODY), he dies. Characters heal BODY damage at the rate of REC in BODY per month.

Many gamers who play in *HERO System* games like to use the official character sheet to keep track of their characters. At the back of this book you'll find a character sheet for *HERO System* characters. (You can also download a copy of the full character sheet at www.herogames.com.) Here's an example of what a filled-out sheet looks like; it depicts Firebrand, a superhero.

Front Side

1. BASIC CHARACTER INFORMATION

The first part of the character sheet contains basic information about the character — his name (and alternate identities, if any) and the name of the player. This part of the character sheet continues onto the back, where there's room to note the character's vital statistics (height, hair color, and so on) and information about the campaign the character plays in.

2. CHARACTERISTICS BLOCK

The next part of the character sheet lets you write down your character's Characteristics. You put the value (the character's rating in each Characteristic, such as 50 STR or 18 INT) in the "Val" column, and how many Character Points you spent on each Characteristic in the "Points" column. For example, Firebrand has a 23 CON — 13 points above his base 10 CON. The cost for CON is 1 Character Point per point, so Steve (Firebrand's player) writes down 13 in the Points column. You can read more about Characteristics and their costs on 6E1 40. Some Characteristics also have a "Roll" column. You calculate each Characteristic's roll as 9 + (CHAR/5) or less; See 6E1 41.

3. ATTACKS AND MANEUVERS BLOCK

The Attacks Block summarizes the Standard Combat Maneuvers (see 6E2, Chapter Three) and includes space for you to write down other maneuvers or attacks your character uses frequently, such as Martial Maneuvers he's bought. For example, Firebrand has three main attacks — a Blast 12d6, a Blast 8d6 (Explosion), and an HKA — so he writes them all down here for easy reference.

4. CURRENT STATUS BLOCK

At the top of the middle column there's a small box where you can keep track of your current END, BODY, and STUN during combat.

5. VITAL INFORMATION BLOCK

Right next to the Characteristics block is space to list some information about your character that you'll need to know frequently: his HTH Combat damage based on STR (plus how much he can lift, and the END cost for his STR); his Phases during the combat Turn (6E2 16-17); his base Combat Values and the Combat Skill Levels he can apply to them; and the number of dice he can roll for a Presence Attack (6E2 135). Firebrand has SPD 6, so he's circled his six Phases in Segments 2, 4, 6, 8, 10, and 12; and he's listed his three Combat Skill Levels.

6. DEFENSES BLOCK

You also need to keep track of your character's defenses, and the Defenses Block lets you do that. In addition to listing total PD and ED and Resistant PD and ED, it has space for more exotic defenses like Mental Defense and Power Defense, and three lines for any additional defenses or notes.

7. SENSES BLOCK

A character's ability to perceive the world around him is often vital. You can list his Perception Roll (see 6E2 7) and any unusual Senses he has here so you can easily reference them. Firebrand writes down his Eyes Of Fire ability (Infrared Perception).

8. EXPERIENCE POINTS BLOCK

As the campaign progresses, your character earns Experience Points (6E2 292) he can spend to improve his abilities and learn new ones. Write them down here, including not just the total but how many are spent and unspent. This block also has a line to list the Total Points your character's built on (see 6E1 28). At the start of the game, that's how many points' worth of abilities he should have (unless he hasn't taken his full amount of Matching Complications, which would reduce his Total Points). After he earns and spends Experience Points, the total points spent on the character should be equal to or less than Total Points + Experience Points.

9. PORTRAIT & NOTES

You can use this blank box to jot down a few notes about your character, or even draw a picture of him if you're artistically inclined.

10. MOVEMENT BLOCK

In this section you write down how your character moves so you can easily calculate Half Moves and things like that. It includes the type of movement (such as Running, Swimming, and his horizontal and vertical Leap), and has room for additional movement abilities. The "Combat" column is for the character's meters of Combat Movement, while "Noncombat" is for his Noncombat Movement (usually two times the meters of movement he paid for, but sometimes more). (See 6E2 24 regarding movement.) Firebrand writes down his Flight 40m, and notes "Fire" on the special effects line.

Character Name <u>FIREBRAND</u>

Alternate Identities Mark Munroe

Player Name <u>Steve Long</u>






	CHARACTERISTICS					
Val	Char	Points	Roll			
15	STR		12-			
Z3	DEX	26	14-			
Z3	CON	13	14-			
15	INT	5	12-			
10	EGO	0	//-			
20	PRE	10	13-			
8	OCV	25				
8	DCV	25				
3	OMCV	0				
3	DMCV	0				
6	SPD	40				
6	PD	4				
10	ED	8	\wedge			
8	REC					
45	END	_5				
10	BODY	0	Total Cost			
40	STUN	10	180			

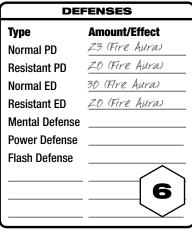
	CURRENT	STATUS
	Maximum	Current
END	45	45
BODY	10	10 4
STUN	40	40

\wedge
8
-

VITAL INI	FORMATION
	R/5)d6 <u>346</u> _ STR END Cost <u>/</u> 05 6 0 7 8 0 9 60 11 1 2
	_ Base DCV Base DMCV vels
+3 with Fire A	ttacks Multipower
Presence Attack	(PRE/5)d6 416



Maneuver	Phase	ocv	DCV	Effects
Block	1/2			Block, abort
Brace	, -			+2 OCV vs R. Mod.
Disarm	1/2	-2	+0	Disarm, STR v. STR
Dodge				Abort, vs. all attacks
Grab	1/2	-1	-2	Grab 2 limbs
Grab By	1/2†	-3	-4	Move & Grab; +(v/10) to STF
Haymaker	1/2*	+0	-5	+4 DCs to attack
Move By	1/2†	-2	-2	STR/2 + v/10; you take 1/3
Move Through	1/2†	-v/10	-3	STR + v/6; you take ½ or fu
Set	1	+1	+0	Ranged attacks only
Strike	1/2	+0	+0	STR or weapon
Fire Arrow.	5 1/2	+0	+0	12d6 Fire
Fireball	1/2	+0	+0	8d6, 18m radius
				Explosion
Fireblade	1/2	+0	+0	Zd6 HKA (AP)
				(366-1 W/ STR)
		—	—	
	—	—	—	
	—	—	—	
				(3)



SENSES Perception Roll (9+INT/5) ____/Z-**Enhanced and Unusual Senses** Infrared Perception

М	ΟV
Туре	Co
Run (12m)	_
Swim (4m)	_
H. Leap (4m)	_
V. Leap (2m)	
Flight	_
	_
	_
Movement SFX	Fir
	Run (12m) Swim (4m) H. Leap (4m) V. Leap (2m)

MOVEMENT				
Туре	Combat	Noncombat		
Run (12m)	12m	24m		
Swim (4m)	4m	8m		
H. Leap (4m)				
V. Leap (2m)				
Flight	40m	80m		
		_		
Movement SFX	Fire			

CHARACTER INFORMATION

Character Name Firebrand

Height 6'1" Weight 100kg

Hair color Auburn Eye color Hazel



CAMPAIGN INFORMATION

Campaign Name No Good Deed
Genre Modern Superheroes
Gamemaster Darren Watts

SKI	LLS, PERKS, & TALEI	STV
Cost	Name	Roll
2	Contact: a high U.S.	
	Air Force official	_//_
9	+3 with Fire Attacks	—
	Multipower	—
3	Combat Piloting	14-
/	Computer Programming	
3_/	Deduction Electronics	1Z- 8-
3	KS: The U.S. Air Force	12-
3	Navigation 12-	
3	Paramedics 1Z-	
3	Power: Fire Powers Trick	
3	Stealth	14-
3	Systems operation Tactics	12- 12-
7	Tienes autation	
	Familiarity: Air Vehicle	5
		—
		—
		—
		—
		—
		—
		_
		▮▮▮
		<u> </u>
42	Total Skills, Perks, & Talents	Cost

Cost 60	Name Power/Equipment Fire Attacks: Multipower, 60-point reserve	ENI
6 <i>f</i>	1) Fiery Arrows: Energy Blast 1266	6
6 <i>f</i>	2) Fireball: Energy Blast 816	6
	Area of Effect (18m Radius Explosion; +1/2)	
5 f	3) Flery Blade: HKA Zd6 (3d6-1 with STR)	
	Armor Piercing (+1/4), Reduced Endurance (0 END; +1/Z)	
48	Fire-Aura: Resistant Protection (20 PD/20 ED)	0
	Unified Power (with Fiery Flight; -1/4)	
48	Fiery Flight: Flight 40m	
	Reduced Endurance (O END; +1/2);	
	unified Power (with Fire-Aura; -1/4)	
5	Eyes of Fire: Infrared Perception	
		
	-	

	MATCHING COMPLICATIONS (75)
st	Complication
	Hunted: Avadyne, Inc. (Infrequently, Mo Pow, NCI, Capture/Kill)
)	Hunted: USAF (Infrequently, Mo Pow, NCI, Capture)
) -) -	Psychological Limitation: Code Versus Killing (Common, Total)
_	Social Limitation: Secret Identity (Mark Munroe) (Frequently, Maje
_	
_	
_	
_	
_	
	\sim

PERMISSION TO PHOTOCOPY

You have the permission of Hero Games to make photocopies of the blank character sheet at the back of this book for your personal use.

Back Side

11. SKILLS, PERKS, AND TALENTS BLOCK

If your character has purchased any Skills, Perks, or Talents (BR 31-32), write them down here. The first column lists the Cost in Character Points, and the second the Name of the ability. If the ability has a roll (like most Skills), write it down in the third column. For example, Firebrand knows Combat Piloting. He paid 3 Character Points for the Skill. That gives him a DEX-based roll, and since his DEX is 23, that means he has a 14- roll. At the bottom of this block, make note of the total Character Points you've spent on Skills, Perks, and Talents.

12. POWERS AND EQUIPMENT BLOCK

If your character has abilities built with Powers (BR 34-61) — spells, superpowers, psionic abilities, or the like — write them down here. If he carries equipment (weapons, armor, and so on), write that down here, too. The first column, "Cost," is where you note the Character Point cost of the ability. (If it's something the character gets for free, like equipment in Heroic games, just leave this column blank.) The second column is the Name of the ability, if you want to give it one. The "Power/Equipment" column is where you write down the game notation for the ability — the Powers, Advantages, and Limitations it's built with. Some complex powers may need more space; use multiple lines if necessary. If the ability costs Endurance (END), list it in the "END" column. (For guns and other equipment with Charges, you can list that here instead - just put a parentheses or brackets around the number to distinguish it from a normal END cost.) For example, Firebrand has an ability called Eyes Of Fire. It costs 5 Character Points, so he puts "5" in the Cost column. He writes down "Eyes Of Fire" in the Name column. He built this power using Infrared Perception, so that's what he writes under "Power/Equipment." Since Infrared Perception does not cost END, he writes "0" in the END column. At the bottom of this block, make note of the total Character Points you've spent on Powers and/or Equipment.

13. COMPLICATIONS BLOCK

Lastly, you have to make note of the Complications (BR 78-83) your character has. The Value column contains the number of points the Complication's worth. Under "Complication," list the Complication itself by name and description, including any other information you consider relevant. At the bottom of this block, make note of how many Character Points you get from Complications.



CHARACTER POINTS

he *HERO System* allows you to create precisely the types of characters you want to play. You construct your character with Character Points, which you use to "purchase" abilities and attributes for him.

At the start of the campaign, you receive a specified number of Character Points from the GM to create your character with — the Total Points indicated in the text below. That's the total amount of Character Points you build your character with; to get more the character has to earn Experience Points.

Most of the Character Points the GM gives you are "free" — you get them without any requirements or restrictions. However, to get some of them you have to select a matching value of *Complications*. Complications (see BR 78) are disadvantages, hindrances, flaws, and difficulties that affect a character, such as being afraid of fire or having a secret identity. They allow you to develop your character's background, provide ways for the GM to work him into adventures ("plot hooks"), and give the character a chance to show what it means to be a hero by overcoming personal obstacles.

Each Complication described in Chapter One of BR has a Character Point value depending on its severity. You select Complications for your character that you want the GM to include in the game. The total Character Points' worth of Complications you choose should equal the Matching Complications amount listed in the text for your type of campaign. You can take fewer points' worth of Complications if you want, but every 1 Character Point by which you don't meet the Matching Complications amount reduces your character's Total Points by 1. (You can select more Complications than are required if you want them for your character, but they don't provide you with extra Character Points to spend on your character.)

Example: Jason's a player in a Champions campaign — a game of superheroes and crimefighting action! He's going to create a character he calls Defender, a powered-armor wearing paragon of justice and crusader against evil. Jason's GM decides to use the Standard Superheroic character type guidelines. That means Jason receives 400 Character Points he can spend to create Defender. But the Matching Complications amount for the campaign is 75 Character Points. If he prefers, Jason can pick only 50 Character Points' worth of Complications. That's perfectly all right, but since he's 25 points below the Matching Complications amount, he only has (400 - 25 =) 375 Character Points to spend to create Defender.

Superheroic And Heroic Characters

The amount of Character Points you design a character with defines how powerful and competent he is. Campaigns fall into two categories, defined by the number of Character Points you build characters with, and what characters can do with them: Superheroic and Heroic.

SUPERHEROIC CAMPAIGNS

In a Superheroic campaign, characters are built on 400 Total Points (and have to select 75 Character Points' worth of Matching Complications). Superheroic campaigns feature extremely powerful characters. They can buy Powers or anything else they want (subject to the GM's permission, of course). However, they typically pay Character Points for everything they want to have or be able to do, including mundane equipment like cameras, handguns, and radios. They don't get any abilities or equipment "for free" (but see *What Not To Spend Points On*, below).

Typical Superheroic campaigns include campaigns where the Player Characters are comic book superheroes, really high-powered Fantasy adventurers, anime-style martial artists, or demi-gods.

CHARACTER ABILITY GUIDELINES TABLE

This table provides guidelines regarding the building of Heroic and Superheroic characters: the range of their Characteristics, SPDs, CVs, and DCs in their main attacks; the typical range of Active Points in powers and similar abilities; the overall amount of Character Points spent on Skills (and the average rolls for Skills); and typical ranges for Normal Defenses and Resistant Defenses.

Character Type	Char	SPD	CV	DC	Active Points	Skill Points	Skill Roll	Def/rDef
Heroic	10-20	2-4	3-7	3-8	15-50	30-75	8-13-	6-10/3-5
Superheroic	10-40	3-10	7-13	6-14	40-80	25-80	11-15-	20-25/12-18

HEROIC CAMPAIGNS

In a Heroic campaign, characters are built on 175 Total Points (and have to select 50 Character Points' worth of Matching Complications). In a Heroic campaign, the characters are extremely skilled and capable individuals, but "normal" humans nonetheless. They can always buy Characteristics, Skills, and Perks. They can usually buy Talents, and can usually buy Powers to simulate some of the things they can do (such as the ability to run faster, leap further, or punch harder). But usually they cannot buy overt superhuman abilities, like the power to walk through walls or teleport. (One exception: in some campaigns, such as Fantasy, Heroic characters can buy the ability to cast spells, use psionic powers, or the like.)

Heroic characters do not have to pay Character Points for ordinary equipment like cameras, hand-

CHARACTER DESIGN GUIDELINES

The "free-form" nature of the *HERO System* character creation sometimes confuses new gamers and gamers used to more "structured" systems that restrict how they create characters. The *HERO System* offers a lot of possibilities, and it may take you a little while to learn them! If you'd like some guidance to help get you started, use the following guidelines for the amount of Character Points you should spend on each game element:

Superheroic Characters	Characteristic- Oriented	Skill- Oriented	Powers- Oriented
Characteristics	280	160	160
Skills, Perks, and Talents	50	140	50
Powers/Equipment	70	100	190
Total	400	400	400

Heroic Characters	Characteristic- Oriented	Skill- Oriented	Powers- Oriented
Characteristics	115	100	65
Skills, Perks, and Talents	40	85	50
Powers/Equipment	20	15	60
Total	175	175	175

Characteristic-Oriented: A character whose abilities are mainly represented by high Characteristics, such as a strongman.

Skill-Oriented: A character whose abilities are mainly represented by having lots of Skills, or fewer Skills with high Skill Rolls, such as a martial artist or a thief.

Power-Oriented: A character whose abilities are mainly built with Powers (whether they're innate powers or equipment), such as a wizard, a psychic, or an energy projector. This also includes gadget- or weapon-oriented characters.

guns, radios, gas masks, and the like. They get that sort of gear by paying money in the context of the game, having it issued to them by their superiors, building it using their own Skills, and so forth. A Superheroic character who needs a flashlight has to pay Character Points for it; a Heroic character just has to run down to the corner store and spend \$5.

Typical Heroic campaigns include campaigns where the Player Characters are spies, space explorers, Fantasy adventurers, pirates, two-fisted Pulpera heroes, or "realistic" martial artists.

Restrictions On Spending Points

The HERO System doesn't establish any restrictions on what you can spend Character Points on. If you want to spend most of them on Characteristics and just a few on Skills, you can; if you want to buy a lot of Powers for your character but leave him with more or less ordinary Characteristics, you can. Establishing artificial restrictions would make it harder for you to build the character you want, and that's contrary to the spirit of BR.

To guide your decisionmaking and help you create a fun, balanced character, the Character Ability Guidelines Table indicates the "average" ranges of characters' abilities in most games. Additionally, some GMs establish limits or guidelines for spending points to ensure you create characters appropriate for their campaigns — so check with your GM before you start building a character for his game.

What all this means is that it's your responsibility to learn about the different things you can spend points on — Skills, Powers, Talents, and so on. Unless you know what's available to buy, you're going to have a little trouble creating the character you want. But it's not difficult to gain enough familiarity with BR to start the character creation process. Just skim over BR 22 to 61 to learn what the different game elements and options are, then come up with an idea for a character and focus in on the elements most appropriate for it. For example, if you want to create a burly warrior character, you need to pay close attention to things like Characteristics and weapon Skills, but you can ignore most of the Powers and Skills. As you expand your character concept and create other characters, you can study other game elements more closely and learn about them.

What Not To Spend Points On

Just because characters buy their abilities with Character Points doesn't necessarily mean that everything in the game has to cost Character Points. It's often as important for the GM to think about what the characters *shouldn't* spend points on as what they should spend points on.

In the HERO System, Character Points are a way to make sure that all Player Characters are designed in a reasonably fair manner, and that each one is roughly equal in power to the others

MORE POINTS!

The two starting Character Point totals described in the text - 400 points for Superheroic characters, 175 points for Heroic characters are just the two most common options for BR campaigns. The GM can allow you to build starting characters with as many Total Points and **Matching Complications** points as he wants, so be sure to check with him before you start creating your character to find out what he has in mind for the game. The HERO System 6th Edition rulebook has information on other standard starting Character Point totals for various types of characters.



(in gaming terminology, that they're "balanced" compared to one another). That means PCs should spend Character Points on anything that's likely to have an effect during the game. This includes Characteristics, Martial Arts and other combat abilities, Skills and powers they use during their adventures, and so forth.

But the corollary to that is, if a character wants an ability that's not likely to have any effect during the game, there's no reason for the GM to make him spend Character Points on it — he should just get it "for free." For example, suppose that a character wants to be an expert on Italian literature. In HERO System terms, that would be a Knowledge Skill: Italian Literature. Unless the GM has a lot of adventures planned that involve interpreting Dante's Divine Comedy or Bocaccio's Decameron, KS: Italian Literature isn't of any use in the game it's just "flavor" to help make a character distinctive and define his background a little. There's no reason for the character to have to spend even a single Character Point on it, so the GM should just let the character write down KS: Italian Literature 14- on his character sheet for no cost.

Of course, the GM has the final say on what characters do and do not have to spend Character Points on, but in most games, characters generally don't have to spend Character Points on:

- 1. Anything the GM agrees probably won't ever have an affect on the game (like the aforementioned KS: Italian Literature).
- 2. Anything the GM wants to use to get the PCs involved in a single adventure, such as a kindly professor who's "an old friend" of one of the heroes.
- 3. In some Superheroic campaigns the GM is more lenient when it comes to mundane equipment everyday items anyone could easily buy, such as ordinary flashlights, cell phones, cars, and other gear that has no significant effect in combat or other adventure situations. Since these items are readily available in modern consumer society, the GM lets PCs have them for free. But there's a tradeoff for getting free equipment: free mundane gear can be taken away from a PC at any time. It can be lost, stolen, destroyed, dropped down a sewer grating, or the like. On the other hand, equipment a character pays Character Points for is harder to "lose" (though certainly not impossible), and even when "lost" can usually be recovered eventually.
- 4. Characters get Everyman Skills (BR 23) for free. In some campaigns the GM extends this concept to other sorts of "Everyman abilities," like certain Perks or Powers.

CHARACTERISTICS

set of Characteristics representing natural attributes (such as physical strength, intellect, and willpower) describes every character. Each Characteristic has a numerical value — a rating indicating how the character compares to other characters, whether he's better or worse. The higher a Characteristic, the better a character is at whatever that Characteristic represents. For example, a character with Strength 20 is stronger than one with Strength 15.

The Characteristics Table lists the seventeen Characteristics, their Base Value (the value that every character starts with for free), the cost to increase them, and a brief description of what each Characteristic does.

MOVEMENT TABLE

Base	Movement	
Value	Mode	Cost
12m	Running	1 Character Point per +1m
4m	Swimming	1 Character Point per +2m
4m	Leaping	1 Character Point per +2m

Movement

All characters can Run up to 12m in a Phase, Swim up to 4m, and Leap up to 4m forward. Characters can increase these rates of movement by buying the appropriate Movement Power (Running, Swimming, or Leaping), as indicated in the Movement Table.

EXPLANATION OF CHARACTERISTICS

The following descriptions give some idea of the use and effects of each Characteristic in the game.

STRENGTH (STR)

Strength represents the character's raw physical power: how much damage he does in HTH Combat; how much he can lift, carry, and throw; and so forth. The Strength Table indicates the effects of various levels of STR; as you can see, every +5 STR adds +1d6 to the character's HTH damage and doubles his lifting capacity.

STR costs Endurance to use -1 END per 10 points of STR. See BR 36 for more information regarding spending END.

STR has a Base Value of 10; each additional +1 point of STR costs 1 Character Point.

CHARACTERISTIC ROLLS

In some situations, it may not be clear whether a character can perform a particular action. For example, Andarra falls out of a building and tries to grab a ledge as she passes it - will she succeed? In this sort of situation, where no Skill applies, the GM can ask a character to make a Characteristic Roll based on the most relevant Characteristic (DEX, in this case). Characteristic Rolls equal 9 plus the Characteristic divided by 5:

9 + (Characteristic/5)

Thus, a DEX Roll is 9 + (DEX/5) or less. Andarra (DEX 15) has a DEX Roll of 12- (9+(15/5)). She grabs the ledge if she rolls 12 or less on 3d6.

Don't use Characteristic Rolls too much, since they can slow down play and may rob the player of control over his character.

CHARACTERISTICS TABLE

Characteristic	Value	Cost	Description
Strength (STR)	10	1 Character Point per +1 STR	Indicates a character's lifting capacity and base HTH damage
Dexterity (DEX)	10	2 Character Points per +1 DEX	Determines who acts first in combat and provides DEX-based Skill Rolls
Constitution (CON)	10	1 Character Point per +1 CON	Determines if a character is Stunned in combat and provides CON Rolls
Intelligence (INT)	10	1 Character Point per +1 INT	Provides Perception Rolls and INT-based Skill Rolls
Ego (EGO)	10	1 Character Point per +1 EGO	Determines character's resistance to most Mental Powers, provides EGO Rolls
Presence (PRE)	10	1 Character Point per +1 PRE	Allows character to make Presence Attacks, provides PRE-based Skill Rolls
Offensive Combat Value (OCV)	3	5 Character Points per +1 OCV	Indicates the character's accuracy in combat
Defensive Combat Value (DCV)	3	5 Character Points per +1 DCV	Indicates how hard it is to hit the character in combat
Offensive Mental Combat Value (OMCV)	3	3 Character Points per +1 OMCV	Indicates the character's accuracy in Mental combat
Defensive Mental Combat Value (DMCV)	3	3 Character Points per +1 DMCV	Indicates how hard it is to hit the character in Mental combat
Speed (SPD)	2	10 Character Points per +1 SPD	Determines how frequently the character gets to act in each Turn of combat
Physical Defense (PD)	2	1 Character Point per +1 PD	Protects the character from Physical attacks (such as punches and clubs)
Energy Defense (ED)	2	1 Character Point per +1 ED	Protects the character from Energy attacks (such as fire and lasers)
Recovery (REC)	4	1 Character Point per +1 REC	Indicates how quickly the character recovers from being Knocked Out or injured
Endurance (END)	20	1 Character Point per +5 END	The "personal energy" that "fuels" many abilities and powers
Body (BODY)	10	1 Character Point per +1 BODY	Indicates how hard it is to kill the character
Stun (STUN)	20	1 Character Point per +2 STUN	Indicates how hard it is to Knock Out the character

18 ■ Character Creation Hero System 6th Edition

STRENGTH TABLE

Strength	Lift (kg)	Damage	Example
0	0.0	_	_
1	8.0	_	Most HTH Combat weapons, most guns, shotput
2	16.0	_	Tavern bench
3	25.0	½d6	Full suitcase, TV set, bicycle
4	38.0	½d6	Small refrigerator, plate armor
5	50.0	1d6	Adolescent human, recliner
8	75.0	1½d6	Brass bed, washing machine
10	100.0	2d6	Adult human
13	150.0	21/2d6	Refrigerator
15	200.0	3d6	Two men, piano, motorcycle, boar
18	300.0	3½d6	Medium floor safe
20	400.0	4d6	Chariot, grizzly bear
23	600.0	4½d6	Sailboat, cow, horse
25	800.00	5d6	Sportscar, horse and rider
28	1,200.0	5½d6	Medium missile
30	1,600.0	6d6	Small car, large missile
35	3,200.0	7d6	Truck, limousine
40	6,400.0	8d6	Small jet, large elephant
45	12.5 tons	9d6	Jetfighter, subway car
50	25.0 tons	10d6	Frigate, small standing stone
55	50.0 tons	11d6	Bulldozer, main battle tank
60	100.0 tons	12d6	Space Shuttle, blue whale
65	200.0 tons	13d6	Statue of Liberty
70	400.0 tons	14d6	Trawler, large starship
75	800.0 tons	15d6	Drilling rig
80	1.6 ktons	16d6	Small bridge
85	3.2 ktons	17d6	Freighter (loaded)
90	6.4 ktons	18d6	Destroyer (unloaded)
95	12.5 ktons	19d6	Temple
100	25.0 ktons	20d6	Large bridge, castle

Lift: The maximum amount of weight the character can usually just manage to lift off the ground, stagger with for a step or two, then drop, in kilograms (1 kg = 2.2 pounds). This assumes a solid lifting surface.

Damage: Normal Damage in HTH Combat.

Lightweight Objects:

The Strength Table (BR 18) puts all objects that weigh 8 kg or less into the STR 1 category. To allow characters to Throw lightweight objects long distances, for every halving of the weight (4kg, 2kg, 1 kg, 0.5kg, and so on) add +5 to the character's STR for purposes of determining how far he can Throw the object. This only affects Throw distance, not damage.

Throwing Things

Characters also use STR to throw things. To calculate throwing distance, use the Strength Table to determine how much STR it takes to lift the object. Then subtract that STR from the character's STR. If the result is zero or less, he cannot throw the object. If the result is more than zero, that's the "Extra Strength" the character has to throw with. Consult the Throwing Table to determine how far he can throw the object.

The Normal Damage done by a thrown object equals the character's dice of STR damage, or the PD+BODY of the object, whichever is less. Thus, a STR 60 character (12d6 damage) throwing a telephone pole (PD 5, BODY 5) does 10d6 Normal Damage. If he threw an armored car (PD 8, BODY 18), he'd do 12d6 Normal Damage.

DEXTERITY (DEX)

Dexterity represents a character's agility and reaction time. Many important Skills are DEX-based. DEX has a Base Value of 10; each +1 point of DEX costs 2 Character Points.

CONSTITUTION (CON)

Constitution represents a character's health and hardiness. A character's CON determines how easily he's Stunned in combat. CON has a Base Value of 10; each +1 point of CON costs 1 Character Point.

INTELLIGENCE (INT)

Intelligence represents a character's intellect, memory, reasoning, perceptiveness, ability to take in and process information quickly, and general "thinking power." It doesn't necessarily reflect knowledge or lack thereof (a character could be ignorant or a genius, but still have an INT of 10). INT serves as the basis for Perception Rolls (a specific type of INT Roll) and many important Skills. INT has a Base Value of 10; each +1 point of INT costs 1 Character Point.

EGO (EGO)

Ego represents a character's mental strength and strength of will. EGO helps a character when he undergoes a test of willpower, resists interrogation or Mental Powers, or tries to overcome his Psychological Complications. EGO has a Base Value of 10; each +1 point of EGO costs 1 Character Point.

PRESENCE (PRE)

Presence represents the character's forcefulness, charisma, bravery, and leadership qualities — in short, his impressiveness. PRE allows characters to impress or awe others and to resist the effects of other characters' high PRE. (See *Presence Attacks*, BR 105.) PRE has a Base Value of 10; each +1 point of PRE costs 1 Character Point.

OFFENSIVE COMBAT VALUE (OCV)

Offensive Combat Value represents a character's general accuracy in combat. It's used to make Attack Rolls, but doesn't have a Characteristic Roll. OCV has a Base Value of 3; each +1 point of OCV costs 5 Character Points.

See BR 96 regarding how OCV is modified and reduced.

DEFENSIVE COMBAT VALUE (DCV)

Defensive Combat Value represents how difficult it is to hit a character in combat. It factors into Attack Rolls made against him, but doesn't have a Characteristic Roll. DCV has a Base Value of 3; each +1 point of DCV costs 5 Character Points.

See BR 95 regarding how DCV is modified and reduced.

OFFENSIVE MENTAL COMBAT VALUE (OMCV)

Offensive Mental Combat Value represents a character's general accuracy in Mental Combat. It's used to make Mental Attack Rolls, but doesn't have a Characteristic Roll. OMCV has a Base Value of 3; each +1 point of OMCV costs 3 Character Points.

See BR 95 regarding how OMCV is modified and reduced.

DEFENSIVE MENTAL COMBAT VALUE (DMCV)

Defensive Mental Combat Value represents how difficult it is to hit a character in Mental Combat. It factors into Mental Attack Rolls made against him, but doesn't have a Characteristic Roll. DMCV has a Base Value of 3; each +1 point of DMCV costs 3 Character Points.

See BR 96 regarding how DMCV is modified and reduced.

SPEED (SPD)

Speed represents how many Phases a character has in a Turn, and when they occur (see BR 91). SPD has a Base Value of 2; each +1 point of SPD costs 10 Character Points.

PHYSICAL DEFENSE (PD)

Physical Defense represents a character's ability to withstand damage from physical attacks, such as punches. PD has a Base Value of 2; each +1 point of PD costs 1 Character Point per 1 point.

ENERGY DEFENSE (ED)

Energy Defense represents a character's ability to withstand damage from energy attacks, such as electricity or fire. ED has a Base Value of 2; each +1 point of PD costs 1 Character Point per 1 point.

RECOVERY (REC)

Recovery represents how fast a character recovers from being exhausted or Knocked Out; it also allows a character to heal more quickly. REC has a Base Value of 4; each +1 point of REC costs 1 Character Point.

ENDURANCE (END)

Endurance represents the energy a character expends to act, exert himself, and use his powers. A character who uses a Power, moves, or uses STR expends END (unless the GM chooses to ignore this rule in the interest of faster game play; see BR 37). END has a Base Value of 20; each +5 points of END (or fraction thereof) costs 1 Character Point.

BODY (BODY)

Body represents how much damage a character can take before dying. BODY has a Base Value of 10; each +1 point of BODY costs 1 Character Point.

STUN (STUN)

Stun represents how much damage a character can take before being Knocked Out. STUN has a Base Value of 20; each +2 points of STUN (or fraction thereof) costs 1 Character Point.

OTHER CHARACTERISTICS RULES

The following additional rules and guidelines apply to Characteristics.

REDUCING CHARACTERISTICS

Characters may reduce (or "sell back") Characteristics (or forms of movement) below their Base Values. The points gained are the same as the price for raising the Characteristic by a corresponding amount.

Example: Fred wants his character to be less healthy than normal — in game terms, to start the campaign with a Constitution of 7 instead of 10. If he decides to do this, he gains the Character Points appropriate to the loss. Since his character lost 3 points of CON, and CON is worth 1 Character Point per point, the character gains 3 Character Points to buy other Characteristics or Skills. However, Fred's character is rather frail.

A character may sell back as many Characteristics as he wants, but may not sell them back to 0 unless the GM specifically permits him to (*i.e.*, 1 is the minimum for Characteristics for this purpose).


CHARACTERISTIC MAXIMA

In some campaigns, primarily Heroic ones, the GM imposes a *Characteristic Maxima* — a Maximum Value on Characteristics (and on movement). If a character wants to buy his Characteristics above the Maximum Value, it costs double. For example, if the Maximum Value for STR is 20, then buying STR 20 up to STR 21 would cost 2 Character Points, not 1 like usual. This isn't a Complication characters can select; it's simply a campaign "ground rule" that affects everyone in the setting equally.

THROWING TABLE

Extra Strength	Standing Throw
0	0m
1	1m
2	1.5m
3	2m
4	3m
5	4m
6	5m
7	5.5m
8	6m
9	7m
10	8m
11	9m
12	9.5m
13	10m
14	11m
15	12m
16	13m
17	13.5m
18	14m
19	15m
20	16m
23	18m
25	20m
28	22m
30	24m
35	28m
40	32m
45	36m
50	40m
55	44m
60	48m
65	52m
70	56m
75	60m
80	64m
85	68m
90	72m
95	76m
100	80m

20 ■ Character Creation Hero System 6th Edition



CHARACTERISTIC MAXIMA TABLE

Characteristic	Maximum Value
Strength (STR)	20
Dexterity (DEX)	20
Constitution (CON)	20
Intelligence (INT)	20
Ego (EGO)	20
Presence (PRE)	20
Offensive Combat Value (OCV)	8
Defensive Combat Value (DCV)	8
Offensive Mental Combat Value (OMCV)	8
Defensive Mental Combat Value (DMCV)	8
Speed (SPD)	4
Physical Defense (PD)	8
Energy Defense (ED)	8
Recovery (REC)	10
Endurance (END)	50
Body (BODY)	20
Stun (STUN)	50
Running	20m
Swimming	10m
Leaping	10m

Characteristics Comparisons

For purposes of analyzing characters and their Characteristics, many *HERO System* campaigns use seven categories: Weak, Challenged, Average, Skilled, Competent, Legendary, and Superhuman.

Characteristics in the Weak range usually represent infants, extremely aged people, persons afflicted with terrible diseases, and the like. Challenged is one step up from that; it represents some children and elderly people, persons suffering from illnesses or handicaps, and so on.

Average is just that — the range of Characteristics for the typical people encountered during the game, from active children to healthy senior citizens. The normal people characters interact with during the game tend to have Characteristics of about 5-8; heroes start with 10s because they're exceptional persons, destined for greatness.

One step up from Average is Skilled. Characteristics within the Skilled range can still represent more or less normal persons without any special training or benefits. For example, many ordinary people have Skilled-range STR from exercising, INT, EGO, or PRE due to genetics and personality, and so forth. But the Skilled level also represents the average athlete, police officer, or soldier who has some specialized training.

Once you get into the Competent range, things become a little different. Normal people can sometimes edge into Competent, but usually Competent-level Characteristics result from intensive training, truly rare genetic gifts, or the like. This would include many Olympic athletes, elite soldiers and law enforcement officers, and so forth. Many Player Characters have a majority of their Characteristics in this range or higher — that's one of the things that makes them heroes.

Beyond Competent is Legendary. Few humans reach this lofty plateau; generally speaking, ordinary people can never attain it. Only truly exceptional individuals — heroes and superheroes, plus the best of the best in fields such as athletics — have Legendary Characteristics. The upper limit of Legendary is the upper limit of normal human attainment.

At the pinnacle is Superhuman. A character cannot have even a single Characteristic in this range unless he's not human or some superhuman phenomenon — superpowers, magic, mutation, super-technology, or the like — exists. However, a character doesn't have to have Superhuman-range Characteristics to be considered a "superhuman." The Superhuman label is simply a convenient one for defining a specific threshold. Being a superhuman depends primarily on having superhuman abilities of some sort, or an appropriately superhuman origin. For example, look at Firebrand on BR 10. None of his Characteristics fall into the range for "Superhuman" on the Characteristics Comparison Table. And yet, he's clearly superhuman — he can fly, fire energy bolts, and so forth.

Each GM determines for his own campaign what numbers fall within these seven categories. In one game, an Average person might have Characteristics in the 6-10 range, and Superhuman ones in the 31+ range. In another game, Average might be 10-15, and Superhuman 51+. It all depends on GM

and player preference, the nature of the campaign, and other such factors. The accompanying Characteristics Comparison Table lists some suggested guidelines that should apply well to most campaigns, but the GM can change the ranges listed for each category if he wants.

	CH	ARACTER	RISTICS	COMPA	RISON T	ABLE	
Char	Weak	Challenged	Average	Skilled	Competent	Legendary	Superhuman
STR	1-2	3-5	6-10	11-13	14-20	21-30	31+
DEX	1-2	3-5	6-10	11-13	14-20	21-30	31+
CON	1-2	3-5	6-10	11-13	14-20	21-30	31+
INT	1-2	3-5	6-10	11-13	14-20	21-50	51+
EGO	1-2	3-5	6-10	11-13	14-20	21-50	51+
PRE	1-2	3-5	6-10	11-13	14-20	21-50	51+
OCV/DCV	1-2	1-2	2-3	3-4	5-7	8-10	11+
MOCV/MDCV	1-2	1-2	2-3	3-4	5-7	8-10	11+
SPD	1	1-2	1-2	2-3	4-5	6-7	8+
PD, ED	0-1	1-2	3-4	5-6	7-10	11-15	16+
REC	1	1-2	2-4	5-6	7-10	11-13	14+
END	2-4	6-10	11-20	21-26	27-40	41-60	61+
BODY	1-2	3-5	6-10	11-13	14-20	21-30	31+
STUN	3-4	7-11	12-20	21-27	28-40	41-60	61+
Running	2m	4-6m	8-12m	14-16m	18-20m	22-26m	28m+
Leaping	0m	2m	4m	6m	8-10m	12-22m	24m+
Swimming	0m	2m	4m	6m	8-10m	12-18m	20m+

CHARACTERISTICS BENCHMARKS TABLE

This table provides a few suggestions about the types of characters that fit into each category for each Characteristic. Once again, these are only *guidelines*; some GMs may prefer to use other benchmarks for their games.

Char	Weak	Challenged	Average	Skilled	Competent	Legendary	Superhuman
STR	Infant	Child, elderly person	Average person	Typical weight- lifter	Olympic weightlifter	Gorilla Horse	Hercules Thor Elephant Ox Rhino Whale
DEX	Infant	Child, elderly person	Average person	Cop Pickpocket Soldier	Sleight of hand artist Elite soldier	Elite martial artist	Hermes
CON	Infant	Child, elderly person	Average person	Soldier	Elite soldier Horse Wolf	Rasputin Elephant Ox	Hercules Thor Whale
INT	Infant	Imbecile	Average person	Elite soldier	Einstein Edison Tesla	Sherlock Holmes	Super- computer
EGO	Infant	Weak-willed person, many insane people	Average person	Elite soldier	Person with psychic powers Sorcerer	Psionic super- hero Powerful sor- cerer	Zeus Odin
PRE	Infant	Coward	Average person	Televangelist Wolf	Julius Caesar Vampire	Vampire lord	Zeus Odin Apollo
OCV	Infant	Child, elderly person	Average person	Cop Soldier	Elite soldier	William Tell Annie Oakley	Apollo Artemis
BODY	Infant	Child, elderly person	Average person	Pro football player	Rasputin Horse	Elephant Rhinoceros	Hercules Thor Whale



kills are abilities characters have learned or are trained to perform. Examples of Skills include lockpicking, spaceship piloting, knowing all about politics, and fencing. This section describes the different Skills available in BR, their point cost, and how Skills affect the game.

BUYING SKILLS

A character learns a Skill by paying the Character Point cost listed (usually 3 points). Once a character buys a Skill, he may use it as much as he wants without paying more points. However, improving his ability with a Skill costs more Character Points.

BR groups Skills into five categories for ease of reference when creating characters. The categories are: Agility Skills; Background Skills; Combat Skills; Intellect Skills; and Interaction Skills. Characters may have Skills from any or all categories.

SKILL ROLLS

Most Skills are rated with a number which indicates how well the character knows the Skill — the higher the number, the better he is at the Skill. In general, a character with an 11- is fairly good at a Skill, while any Skill over 14- is remarkable.

The base Skill Roll for most Intellect, Agility, or Interaction Skills, and some Background Skills, is calculated by the following formula:

Skill Roll = 9 + (Characteristic/5) or less

Thus, the base Skill Roll for an Intellect Skill is 9 + (INT/5) or less (round in favor of the character). The Skill Roll Table lists the rolls for Skills based on different Characteristic values.

Most Background Skills have a base 11- roll. Some Skills, such as Martial Arts, Transport Familiarity, and Weapon Familiarity, don't involve a roll at all.

Improving the Skill Roll for standard Characteristic-Based Skills by +1 costs 2 Character Points. Background and Combat Skills have different costs, explained in their individual descriptions. Characters can also improve Skill Rolls by purchasing Skill Levels (see BR 29).

USING SKILLS

The following rules pertain to the use of Skills generally. The Skills' individual descriptions may have additional rules.

SUCCESS AND FAILURE

Characters make Skill Rolls using 3d6.

If a character rolls less than or equal to his Skill Roll, taking all modifiers into account, he has succeeded. The more he makes the roll by, the greater his degree of success.

If a character rolls greater than his Skill Roll, taking all modifiers into account, he has failed. This means he can't perform the chosen action or receives no benefit from the Skill until the situation changes in his favor — in other words, until he somehow gets at least a +1 modifier to the Skill Roll. Obtaining a +1 to a Skill Roll can be as simple as taking more time (see *Taking Extra Time*).

Bonuses And Penalties

In BR, bonuses and penalties to a Skill Roll apply to the Skill's rating, not to the number rolled on the dice. Thus, a positive modifier — like +1 or +3 — is good, because it improves the character's chance to succeed; a negative modifier — like -2 or -5 — is bad, because it decreases the chance of success.

For example, if a character has Lockpicking 13- and he uses tools that provide a +2 bonus, he has Lockpicking 15-. If he rolls a 12, he makes the roll by 3.

SKILL MODIFIERS TABLE

The GM can apply the following general modifiers to Skill Rolls, based on the situation.

٠.	tons, based on the situation.						
	Modifier	Circumstance					
	+3 to +5	Routine					
	+1 to +3	Easy					
	-1 to -3	Difficult					
	-3 to -5	Extremely Difficult					
	-5 or more	Sheer Folly					
	See text	Preparing for extra time					
	+1 to +3	Character has extensive knowledge of the					
		object of the Skill Roll					
	+1 to +3	Character roleplays the use of the Skill well					
	+1 to +3	Character uses good equipment in connection with the Skill Roll					
	+1 to +3	Excellent conditions for performing the Skill					
	-1 to -5	Poor conditions for performing the Skill					
	-1 to -5	Extremely strange or weird object to perform the Skill on					
	-1 to -5	Character uses poor equipment, or lacks the proper equipment (if appropriate)					
	-1 to -3	Combat conditions, for Skills not normally used in combat					

		SKILL ROLL TABLE
Characteristic Value	Skill Roll	Description
N/A	8-	A Familiarity — very basic knowledge. This costs 1 Character Point, and characters cannot apply Skill Levels to the roll.
2 or less	9-	
3, 4, 5, 6, 7	10-	A <i>Proficiency</i> with a Skill. This costs 2 Character Points, and characters cannot apply Skill Levels to the roll.
8, 9, 10, 11, 12	11-	Competent: The character can perform routine tasks easily, and difficult tasks with a little effort. He is qualified to get a job using the Skill.
13, 14, 15, 16, 17	12-	Skilled: The character is well-versed in the Skill; he can perform even difficult tasks without too much effort. He is qualified to manage or assist less-skilled workers as they use the Skil
18, 19, 20, 21, 22	13-	
23, 24, 25, 26, 27	14-	Very Skilled: The character is a master with the Skill. He can perform more difficult or unusual tasks without too much trouble.
28, 29, 30, 31, 32	15-	
33, 34, 35, 36, 37	16-	Highly Skilled: The character is one of the very best people in the world with that Skill. He often works on cutting-edge applications of the Skill.
38, 39, 40, 41, 42	17-	
43, 44, 45, 46, 47	18-	Extremely Skilled: The character is one of the greatest masters of the Skill in history. He develops new uses for the Skill and "pushes the envelope" of what it can do.
48, 49, 50, 51, 52	19-	
53, 54, 55, 56, 57	20-	Incredibly Skilled: The character amazes even other skilled practitioners. He's perhaps the greatest master of the Skill in history.
and so on.		

Characters can also improve a Skill Roll by paying more Character Points for the Skill or buying Skill Levels, as described in the text. Having a high Characteristic isn't the only way to get a high Skill roll.

SKILL VERSUS SKILL CONTESTS

Sometimes characters use their Skills in opposition, such as when one character tries to conceal something while another character tries to find it. This is a *Skill Versus Skill Contest*.

In a Skill Versus Skill Contest, the character taking action makes his roll first. If he fails, the other character automatically wins the contest. If he succeeds, the other character must make his Skill Roll at a penalty of -1 for every 1 point by which the first character makes his Skill Roll. In other words, the second character must succeed by the same or a greater margin as the first.

For example, Andarra uses her Computer Programming 12- to create a security program for her computer. She rolls a 9, so she made the roll by 3. Anyone who tries to break through or avoid her security program must make a Computer Programming roll at a -3 penalty to succeed.

TAKING EXTRA TIME: THE TIME CHART

If a character takes extra time to perform a Skill, he receives a bonus. The accompanying Time Chart indicates various units of time. The GM consults the Time Chart and decides how long it takes to perform a Skill. For example, picking a lock might take 1 Turn, while using Paramedics on someone could take 1 Minute.

For each step down the Time Chart a character takes to perform a Skill, he receives a +1 bonus. For example, if a character takes 1 Minute to perform a task requiring only 1 Turn, he gets a +1 bonus.

If a character tries to perform a task too quickly, a penalty applies. For each step up the Time Chart from the time required to use a Skill, he suffers a -3 penalty. For example, if a character tries to finish a 1 Minute-long task in just 1 Phase, he suffers a -6 penalty.

TIME CHART

Time Period/Duration
1 Segment
1 Phase
1 Turn (Post-Segment 12)
1 Minute
5 Minutes
20 Minutes
1 Hour
6 Hours
1 Day
1 Week
1 Month
1 Season (3 months)
1 Year
5 Years
25 Years
1 Century

EVERYMAN SKILLS

All characters have some ability in a few Skills to reflect the fact that everybody knows how to do these things to some extent. These are called Everyman Skills, and a character has an 8- roll in each of them.

In most campaigns, the Everyman Skills are: Acting, Climbing, Concealment, Conversation, Deduction, one Area Knowledge, one Language (4 points' worth of fluency), Paramedics, Persuasion, Shadowing, Stealth, and one 1-point Transport Familiarity.

If a character wants to buy one of these Skills, he must pay full price; having it as an Everyman Skill doesn't reduce the Skill's cost.

COMPLEMENTARY SKILLS

In some situations a character may have two Skills that both seem to apply. In that case, the GM decides which Skill is the "primary" Skill — the one most applicable. The other Skill is a Complementary Skill.

The character should roll the Complementary Skill first. For every full 2 points by which he makes the roll, he gets a +1 bonus to the primary Skill roll. Then he rolls the primary Skill and applies the bonus. This roll determines whether he succeeds, and if so how well.

HERO SYSTEM SKILLS

The full *HERO System* rules contain several more Skills characters can buy:

- Analyze
- · Autofire Skills
- Cramming
- · Defense Maneuver
- · Penalty Skill Levels
- Rapid Attack
- Teamwork
- Two-Weapon Fighting

Additionally, many of the Skills described in the Basic Rulebook are discussed in much greater detail in the full HERO System rules, with more options and variations so you can customize your character.

THE SKILL LIST

All Skills are listed here alphabetically, with the Type of Skill, the Base Roll on 3d6, the Base Cost in Character Points, and the cost of a +1 to the Skill Roll. The GM can create other Skills or let characters buy Skills not on the list. General categories such as Professional Skills and Knowledge Skills cover Skills not listed; refer to the text for further information.

Skill	Туре	Base Roll	Base/+1 Cost
Acrobatics	Agility	9+(DEX/5)	3/2
Acting	Interaction	9+(PRE/5)	3/2
Animal Handler	Interaction	9+(PRE/5)	3/2
Breakfall	Agility	9+(DEX/5)	3/2
Bribery	Interaction	9+(PRE/5)	3/2
Bugging	Intellect	9+(INT/5)	3/2
Bureaucratics	Interaction	9+(PRE/5)	3/2
Charm	Interaction	9+(PRE/5)	3/2
Climbing	Agility	9+(DEX/5)	3/2
Combat Driving	Agility	9+(DEX/5)	3/2
Combat Piloting	Agility	9+(DEX/5)	3/2
Combat Skill Levels	Combat	—	Varies
Computer Programming	Intellect	9+(INT/5)	3/2
Concealment	Intellect	9+(INT/5)	3/2
Contortionist	Agility	9+(DEX/5)	3/2
Conversation	Interaction	9+(PRE/5)	3/2
Criminology	Intellect	9+(INT/5)	3/2
Cryptography	Intellect	9+(INT/5)	3/2
Deduction	Intellect	9+(INT/5)	3/2
Demolitions	Intellect	9+(INT/5)	3/2
Disguise	Intellect	9+(INT/5)	3/2
Electronics	Intellect	9+(INT/5)	3/2
Fast Draw	Agility	9+(DEX/5)	3/2
Forensic Medicine	Intellect	9+(INT/5)	3/2
	Intellect	` '	3/2
Forgery	Intellect	9+(INT/5)	3/2
Gambling		9+(INT/5)	
High Society	Interaction Interaction	9+(PRE/5)	3/2
Interrogation		9+(PRE/5)	3/2
Inventor	Intellect	9+(INT/5) 11*	3/2 2/1*
Knowledge Skill	Background	11	2/ I 1/1
Language	Background Intellect	O : (INIT/F)	3/2
Lipreading		9+(INT/5)	
Lockpicking Martial Arta	Agility	9+(DEX/5)	3/2
Martial Arts	Combat	Varies	Varies
Mechanics Mimiary	Intellect	9+(INT/5)	3/2
Mimicry	Intellect	9+(INT/5)	3/2
Navigation	Intellect	9+(INT/5) 9+(PRE/5)	3/2 3/2
Oratory	Interaction	` ,	
Paramedics	Intellect	9+(INT/5)	3/2
Persuasion	Interaction	9+(PRE/5)	3/2
Power	Varies	9+(CHAR/5)	3/2
Professional Skill	Background	11*	2/1*
Range Skill Levels	Combat	0 · (DEV/E)	Varies
Riding	Agility	9+(DEX/5)	3/2
Science Skill	Background	11*	2/1*
Security Systems	Intellect	9+(INT/5)	3/2
Shadowing	Intellect	9+(INT/5)	3/2
Skill Levels			Varies
Sleight of Hand	Agility	9+(DEX/5)	3/2
Stealth	Agility	9+(DEX/5)	3/2
Streetwise	Interaction	9+(PRE/5)	3/2
Survival	Intellect	9+(INT/5)	3/2
Systems Operation	Intellect	9+(INT/5)	3/2
Tactics	Intellect	9+(INT/5)	3/2
Tracking	Intellect	9+(INT/5)	3/2
Trading	Interaction	9+(PRE/5)	3/2
Transport Familiarity	Background	_	Varies
Ventriloquism	Intellect	9+(INT/5)	3/2
Weapon Familiarity	Combat		Varies
Weaponsmith	Intellect	9+(INT/5)	3/2

^{*:} Characters can base these Skills on a Characteristic (usually INT).

SKILL DESCRIPTIONS

For Characteristic-Based Skills, the Characteristic listed in parentheses after the name of the Skill is the Characteristic it's based on.



(X) ACROBATICS (DEX)

Acrobatics lets a character perform flips, jumps, and rolls like a circus acrobat. Acrobatics enables the character to jump from one moving vehicle to another safely, swing from flagpoles, bounce off awnings, and execute other tricky moves. He can also maintain his balance on narrow or difficult surfaces. At the GM's option, he may sometimes be able to obtain Surprise Move (BR 96) bonuses when using Acrobatics in combat.



💢 ACTING (PRE)

Acting enables a character to alter his physical mannerisms and speech patterns to seem to be another person, to fool someone, or to fake moods and emotions. Characters can use it to hide their true identity or to impersonate another individual. To detect an acting character, use Acting versus an INT Roll in a Skill Versus Skill Contest.



(X) ANIMAL HANDLER

Animal Handler lets a character train animals to do his bidding. He can teach an animal tricks, calm down a ferocious or enraged animal, make a trained attack animal attack a specific person in a crowd, or the like.



💢 BREAKFALL (DEX)

Breakfall allows a character to roll out from a fall and stand up without taking a Half Phase. A successful roll also means the character takes only half damage from the fall. Each 4m the character falls imposes a -1 penalty on the roll. If the character makes his Breakfall Roll by half (after applying the height modifier), he takes no damage from the fall at all. Characters can also use Breakfall to resist damage from Throws (see BR 98, 100); a successful roll (at -1 for every 2d6 in the Throw attack) halves the damage taken.

A character can use Breakfall to land on his feet if he suffers Knockback or Knockdown. If his roll succeeds, he takes no damage and doesn't have to spend a Half Phase standing up. Each 4m of Knockback imposes a -1 on the Breakfall Roll. Characters who are Knocked Back into something (like a wall or a vehicle) cannot use Breakfall to lessen the effects of Knockback.



💢 BRIBERY (PRE)

A character with Bribery knows when to bribe someone, how to approach him, and how much to offer. If a Bribery attempt fails badly, or if the character attempts to bribe an incorruptible target, the potential bribee may call his superior or the police, arrest the character, or threaten him with a weapon. Also, just because a character has bribed someone doesn't mean he'll stay bribed.



💢 BUGGING (INT)

Characters with Bugging can plant and operate listening, visual, or other sensing devices ("bugs") properly, and "sweep" (search physically or with detectors) for bugs. A successful roll lets a character find an existing bug, or correctly place one. The GM should assume characters with Bugging have a small supply of average quality bugging equipment.



💢 BUREAUCRATICS (PRE)

A character with Bureaucratics can deal with bureaucrats, cut through red tape, and extract information from bureaucracies. He also knows the right people to talk to (for just about anything) and how to reach them.



CHARM (PRE)

Charm is the ability to gain others' trust (and perhaps even friendship) by offering companionship or favors. This Skill is normally only for use on NPCs; a player should have more control over his character's actions. The GM may rule that Charm can be used on a PC when it fits his Complications or personality.



💢 CLIMBING (DEX)

Climbing allows a character to climb unusually difficult walls, trees, and buildings, as long as handholds exist. Climbing speed varies according to the structure being climbed, but the base speed is 2m per Phase. Climbing equipment (such as rope, grapnels, pitons, or special shoes) may provide bonuses to the roll or speed the pace of climbing.

A climbing character's OCV and DCV are halved, and may be 0 if the character is in a really difficult position. An unsuccessful Climbing roll usually means the character cannot climb that area, but sometimes means a fall if the roll was spectacularly bad.



(X) COMBAT DRIVING (DEX)

Characters with Combat Driving can drive and control vehicles which operate in two dimensions (like chariots, cars, and speedboats) in difficult situ-

To use Combat Driving, the character must know how to operate the vehicle (see Transport Familiarity, BR 30). A character with Combat Driving gets one 1-point TF from the Ground Vehicles category for free.



💢 COMBAT PILOTING (DEX)

Characters with Combat Piloting can pilot and control vehicles which operate in three dimensions (everything from airplanes, to submarines, to spaceships) in difficult situations (primarily combat).

To use Combat Piloting, the character must know how to operate the vehicle (see Transport Familiarity, BR 30). A character with Combat Piloting gets one 1-point TF from the Air Vehicles category for free.

COMBAT SKILL LEVELS EXAMPLE

Randall Irons has a 3-point CSL with Pistols, a 3-point CSL with Knives, and a 10-point CSL with All Combat.

Armed with his trusty revolver, Irons fights a Nazi death-ray robot. He puts his 3-point CSL with Pistols into +1 OCV and his 10-point Level into +1 OCV. He now has a bonus of +2 OCV. His CSL with Knives doesn't apply because he's fighting with a pistol. However, if someone attacked him with a knife he could use that CSL to improve his DCV against the knife attack (assuming he's somehow using his knife). Since he didn't assign any CSLs to DCV, he has his standard DCV against all attacks. He can't change the way his CSLs are assigned until his next Phase.

In his next Phase, Irons decides to be a little more cautious. He keeps his 3-point CSL with Pistols assigned to OCV, but changes his 10-point CSL to DCV. Now he has +1 OCV with Pistols and +1 DCV.

COMBAT SKILL LEVELS

Once a character knows how to use an attack, he can improve his skill with it by buying Combat Skill Levels (CSLs). The applicability and uses of a CSL depend on what types of attacks it works with. There are four categories of CSL, each described below. A character must define what attacks a Combat Skill Level works with when he buys it, and cannot change it thereafter.

2-Point Combat Skill Levels

A 2-point Combat Skill Level adds +1 to a character's OCV when he uses one single type of attack. Two-point CSLs can never apply to DCV. Examples of attacks a 2-point CSL could be bought for include Punches, Broadswords, and Claws.

3-Point Combat Skill Levels

A 3-point Combat Skill Level can add +1 to a character's OCV or +1 to his DCV with a Small Group of attacks. This means any group of up to three related maneuvers or attacks, or any other group of attacks the GM regards as smaller than a Large Group.

5-Point Combat Skill Levels

A 5-point Combat Skill Level can add +1 to a character's OCV or +1 to his DCV with a Small Group of attacks. This means more attacks than a Small Group, but fewer than "all HTH Combat" or "all Ranged Combat," such as any Power Framework with more than three slots, or any Martial Arts style with more than three Martial Maneuvers.

8-Point Combat Skill Levels

An 8-point Combat Skill Level can add +1 to a character's OCV or +1 to his DCV with either All HTH Combat or All Ranged Combat.

10-Point Combat Skill Levels

An 8-point Combat Skill Level can add +1 to a character's OCV or +1 to his DCV with All Combat — HTH or Ranged.

Allocating Combat Skill Levels

A single 2-point Combat Skill Level can only improve a character's OCV. It adds to the attack it was bought for whenever the character uses that

A Combat Skill Level costing 3, 5, 8, or 10 points can improve either a character's OCV or his DCV when the character uses the attacks it was bought for. The character has to choose which one it improves, though he can change the assignment of his CSLs from Phase to Phase. Changing the assignment of CSLs constitutes a Zero Phase Action, but a character can only do it once per Phase. After he attacks, his CSLs stay as they are until his next Phase begins or he Aborts to a defensive Action.

Combat Skill Levels On Foci

With the GM's permission, characters can put Limitations on CSLs (for example, to build equipment, like a laser sight for a gun). The GM may restrict which types of CSLs a character can Limit; for example he might rule that only 3-point or

more expensive CSLs can have Limitations. Unless the GM rules otherwise, CSLs with Limitations can only increase the user's OCV, not DCV.



💢 COMPUTER PROGRAMMING (INT)

A character with Computer Programming can program and operate computers. This includes knowledge of, and the ability to use, hardware, software, operating systems, and the like, both for routine uses and unusual ones (such as hacking, searching for information, or defeating computerassisted security devices).



X CONCEALMENT (INT)

Concealment represents a character's ability to hide things and to find things which others have hidden — important papers, weapons, jewels, artifacts, drugs, and so forth.



CONTORTIONIST (DEX)

Contortionist gives a character the ability to manipulate his body so as to get out of ropes and other bonds (or to fit into tiny spaces he's normally too big for). An attempt to escape from normal ropes would incur a -0 or -1 modifier, wires would be -2 or -3, and handcuffs would be -3 or -4.

A character can use Contortionist to escape from Grabs (BR 98). If he succeeds with a roll exactly, he can add 1d6 to his STR; for every additional point by which the roll was made, he can add +1d6 more.



(X) CONVERSATION (PRE)

Conversation allows a character to extract information from people with careful conversation, and/or to be an entertaining conversationalist. If Conversation is performed correctly, the victim won't even realize he's divulged anything.



💢 CRIMINOLOGY (INT)

A character with Criminology knows how to look for clues, dust for fingerprints, analyze evidence, examine criminal records and files, do ballistics tests, and so on.



💢 CRYPTOGRAPHY (INT)

Cryptography allows a character to solve ciphers and codes, encrypt or encode messages, and hide messages in ordinary text. In modern settings it may require the use of a computer.



(X) DEDUCTION (INT)

Deduction is the ability to take several facts and leap to an inobvious conclusion — the classic detective's skill. A failed Deduction roll usually indicates the character can't think of an answer, but it may mean an incorrect deduction.



(X) DEMOLITIONS (INT)

A character with Demolitions can use explosives properly. He knows about different types of explosives, how to handle and set them off, and how to defuse explosive devices.



💢 DISGUISE (INT)

Disguise allows a character to change his (or another character's) appearance with makeup, costumes, body language, and facial expression (though acting like another person requires Acting). He can alter his appearance, or disguise himself to look like a specific person (though this usually involves a -1 to -3 penalty). To spot someone wearing a disguise, an onlooker must make a PER Roll in a Skill Versus Skill Contest against the character's Disguise.



(X) ELECTRONICS (INT)

Electronics allows a character to identify, understand, analyze, build, repair, disable, and rewire electronic devices. The character usually needs tools to use Electronics, and often lots of



(X) FAST DRAW (DEX)

Fast Draw is the ability to ready and use a weapon quickly. A character with Fast Draw can draw a weapon as a Zero-Phase Action instead of the usual Half Phase Action (see BR 92), and can change Clips (BR 68) as a Half Phase Action.



💢 FORENSIC MEDICINE (INT)

Characters with Forensic Medicine can study a corpse (or even perform an autopsy) to learn about the cause of death, how long the individual has been dead, if the corpse was moved after death, and so forth.



TORGERY (INT)

Forgery is the ability to duplicate documents, objects, and money. It usually requires time and specialized equipment (especially for highly technical forgeries), but duplicating a signature by hand only takes a few seconds.



💢 GAMBLING (INT)

Gambling represents a character's ability to win gambling games require some skill (blackjack, poker, and so forth). Additionally, Gambling lets a character cheat (some forms of cheating also require Sleight Of Hand). A successful roll means the character won (or cheated successfully) — the more he makes it by, the more he wins. Failing the roll means he lost or his cheating failed.



💢 HIGH SOCIETY (PRE)

Characters with High Society know about upper-class culture and how to interact with it: what clothes to wear, which fork to use for shrimp, who's who, the gossip and "court politics" applicable to the situation, and so forth.



X INTERROGATION (PRE)

A character with Interrogation can extract information from people, either forcibly or through psychological manipulation. He knows how to avoid leaving marks, can judge how close a victim is to death or breaking, and is an expert at manipulating subjects into revealing information. Interrogation works against an EGO Roll in a Skill Versus Skill Contest; the Talent Resistance helps victims resist Interrogation.



(X) INVENTOR (INT)

Inventor allows a character to design and construct new devices. It does not grant a character any scientific or technical knowledge; to use it, he needs related Skills (for instance, Weaponsmith to invent new weapons, or Electronics and SS: Physics to design a satellite).



💢 KNOWLEDGE SKILL

This general and flexible Background Skill includes knowledge of certain groups, places, people and things — any subject the character wishes to have knowledge of. For 2 Character Points, the character has an 11- roll to perform a given Knowledge Skill (KS). Alternately, characters can base the Skill upon a Characteristic (typically INT) for 3 Character Points, giving a base (9 + (CHAR/5)) roll. In either case, each +1 to the Skill Roll costs 1 Character Point.

The character must define the subject when he purchases the KS, and it can be virtually anything he can think of. Examples include: Arcane And Occult Lore; British Literature; Demons; The Galactic Confederation; Horse Racing; The Mafia; New York City; Rock Music; and Zulu Culture. Characters may not take KSs for scientific subjects, like Astronomy, Biology, or Physics; those require Science Skills (BR 29).



(X) LANGUAGES

This Background Skill represents a level of fluency in, and knowledge of, a language — the more points spent, the greater the character's fluency. Each character knows his native language for free at the "Idiomatic" level.

FLUENCY TABLE

Fluency	Cost
Basic Conversation	1
Fluent Conversation	2
Completely Fluent, with accent	3
Idiomatic, native accent	4
Imitate dialects	5
Literacy (if not standard for society)	+1 point



💢 LIPREADING (INT)

Lipreading allows a character to read someone's lips to tell what that person's saying (if he knows the language that person's speaking).



(X) LOCKPICKING (DEX)

Lockpicking let a character open locks using special tools instead of keys. It does not allow the character to detect or bypass security devices; that requires Security Systems.

KNOWLEDGE SKILLS. **PROFESSIONAL SKILLS, AND SCIENCE SKILLS**

You should be careful to differentiate between Knowledge Skills, Professional Skills, and Science Skills (BR 28-29). A KS provides a character with knowledge of what something is, how it works, who's involved with it, and so on. A PS gives the character the ability to do things or perform certain tasks — though a KS may be required for the character to have in-depth knowledge of how he's about to exercise those physical skills. To put it another way, a KS provides theoretical knowledge and a PS practical knowledge of a given subject.

For example, a character with KS: Plumbing knows how plumbing works, the history of plumbing, how much plumbers earn on a yearly basis, and so forth... but he can't fix a broken toilet. A character with PS: Plumbing doesn't know any of that, but can fix a broken pipe and use plumbing tools. A character could (and often should) have a KS and a PS of the same subject to reflect both a theoretical and practical knowledge.

A Science Skill (SS) functions as a combination of a PS and a KS. It provides both theoretical knowledge of the subject and the practical skills of working with the equipment associated with a scientific subject.

MARTIAL MANEUVERS COSTS

Maneuver	Cost
Choke Hold	4
Defensive Strike	5
Killing Strike	4
Legsweep	3
Martial Block	4
Martial Disarm	4
Martial Dodge	4
Martial Escape	4
Martial Grab	3
Martial Strike	4
Martial Throw	3
Nerve Strike	4
Offensive Strike	5
Sacrifice Throw	3
+1 Damage Class	4
Weapon Element	1

X MARTIAL ARTS

Martial Arts represents enhanced HTH Combat fighting ability, whether derived from intense training, innate ability, or hard-won experience. It includes everything from the grace and power of kung fu, to the brutality of bare-knuckle streetfighting skills, to fencing.

Martial Arts consists of various Martial Maneuvers which characters purchase individually. You can choose which Martial Maneuvers your character knows, but you must spend a minimum of 10 Character Points on Martial Maneuvers you can't just buy one. The accompanying sidebar lists the cost of the various Martial Maneuvers; for explanations of what they can do and how they work, see Martial Maneuvers on BR 100.



(X) MECHANICS (INT)

A character with Mechanics can use the proper tools to repair, replace, modify, and build mechanical devices.



MIMICRY (INT)

Mimicry allows a character to imitate someone else's voice, or certain other sounds, perfectly. Others can detect Mimicry with a Skill Versus Skill Contest pitting the listener's Hearing PER Roll against the Mimicry roll.



(X) NAVIGATION (INT)

A character with Navigation can determine his location and plot an efficient course between two points.



💢 ORATORY (PRE)

Oratory represents the ability to speak to an audience and deliver a convincing presentation.



(X) PARAMEDICS (INT)

A character with Paramedics knows how to perform first aid, stop bleeding, repair damage, and generally keep someone alive. He can prevent someone from bleeding to death (BR 103); a successful roll (with a penalty of -1 per 2 BODY of damage sustained) stops the victim from losing any more BODY due to bleeding. Advanced medical care, such as surgery, requires a hospital and Skills such as Science Skill: Medicine.



(X) PERSUASION (PRE)

Characters with Persuasion can convince, persuade, or influence individuals, or tell believable lies. Persuasion is normally only used on NPCs; PCs are usually allowed more latitude with their decisions. However, a successful Persuasion roll should make a PC much more inclined to believe the speaker or do as he requests.



X POWER (VARIES)

This Skill represents a character's ability to use one (or more) of his powers or abilities in creative or unusual ways. Its name varies from campaign to campaign, setting to setting, character to character. Characters can base Power on any one of several Characteristics, depending on the nature of the

Skill as the character uses it. If based on INT, it is considered an Intellect Skill; if on DEX, an Agility Skill; and so forth.

Power serves two related functions. First, it may act as a Required Skill Roll (see BR 71) for abilities which the GM rules must have a Skill Roll to function. For example, in a Fantasy campaign, Power would be called Magic and all wizards would use it to cast spells.

Second, Power can simulate a character's level of skill with a particular power, ability, or attack. Characters who make appropriate Power rolls can perform "tricks" or do unusual things with their powers. For example, a "brick" in a comic book superhero campaign might buy Power as Strength Tricks and use it to etch a message into hardened steel without breaking the steel or hurting himself.

GMs should control all uses of Power carefully. Characters who want to perform a particular "trick" or "power stunt" frequently should pay Character Points for it (especially if it has an effect on combat).



🏋 PROFESSIONAL SKILL

This general and very flexible Background Skill gives a character the ability to perform certain professions, crafts, tasks, and the like. For 2 Character Points, the character has an 11- roll to perform a given Professional Skill (PS). Alternately, characters can base the Skill upon a Characteristic for 3 Character Points, giving a base (9 + (CHAR/5)) roll. In either case, each +1 to the Skill Roll costs 1 Character Point.

The character must define the job, craft, or task when he purchases the PS, and it can be virtually anything he can think of. Examples include: Accountant; Alchemist; Carpenter; Goldsmith; Gunslinger; Lawyer; Singer; Singing; or Wizard. As the names indicate, PSs often represent a character's employment, but can also indicate hobbies, interests, and other abilities.



💢 RANGE SKILL LEVELS

Range Skill Levels (RSLs) are similar to Combat Skill Levels (BR 26). However, they only increase a character's OCV, and only for purposes of overcoming the Range Modifier (BR 96). The accompanying Range Skill Levels Table lists the cost per +1 OCV, based on how many different types of attacks the RSL applies to.

The smallest RSL which can be bought with Limitations is a 3-point Level.

RANGE SKILL LEVEL TABLE

Cost +1 OCV to offset the Range Modifier with any single attack +1 OCV to offset the Range Modifier with any 2 three maneuvers or tight group (e.g., +1 vs. Range With Pistols) 3 +1 OCV to offset the Range Modifier with all attacks

🎗 RIDING (DEX)

Characters with Riding can ride a living creature under difficult circumstances, including fighting while mounted, leaping obstacles, and the like. To use Riding, the character must know how to handle the animal (see Transport Familiarity, BR 30). A character with Riding gets one 1-point TF from the Riding Animals category for free.

SCIENCE SKILL

This general and very flexible Background Skill gives a character a solid grasp of and working knowledge of a particular field of science (whether a physical science, like Chemistry, or a social science, like Anthropology). For 2 Character Points, the character has an 11- roll to perform a given Science Skill (SS). Alternately, characters can base the Skill upon a Characteristic (usually INT) for 3 Character Points, giving a base (9 + (CHAR/5)) roll. In either case, each +1 to the Skill Roll costs 1 Character Point.

The character must define the science when he purchases the SS, and it can be virtually any scientific subject he can think of. Examples include: Accounting; Anthropology; Archaeology; Biology; Chemistry; Genetics; Mathematics; Medicine; Physics; Sociology; and Zoology.

SECURITY SYSTEMS (INT)

A character with Security Systems can locate, recognize, evade, and build various types of alarms and traps. This usually requires the proper equipment, and often a lot of time (one Turn or longer) as well.

SHADOWING (INT)

A character with Shadowing can follow or watch someone subtly (either on foot or in a vehicle), establish static surveillance without being detected, and so forth.

SKILL LEVELS TABLE

Cost	Type of Level
2	+1 with one Skill or Characteristic Roll
3	+1 with any three pre-defined Skills (e.g., +1 with
	Culture Knowledge, High Society, and Charm; +1 with Mechanics, Security Systems, and
	Lockpicking)
4	+1 with all Intellect Skills, all Interaction Skills, or a
	similar broad group
6	+1 with All Agility Skills
8	+1 with all Non-Combat Skills
10	+1 Overall Level (see text) (i.e., +1 with any Skill
	Roll or Characteristic Roll). Characters can also

Note: Skill Levels with Agility, Intellect, or Interaction Skills do not apply to Background Skills that are based on the Characteristic affected by the Skill Level. 4-point Skill Levels with all Intellect Skills do not apply to PER Rolls.

use Overall Levels as Combat Skill Levels

SKILL LEVELS

Once a character knows a Skill, he can improve his ability to use it by buying Skill Levels. The applicability and uses of a Skill Level depend on what types of Skills it works with; there are five categories of Skill Levels, each described in the accompanying Skill Levels Table. A character must define what Skills a Skill Level works with when he buys it, and cannot change them thereafter.

Allocating Skill Levels

A character can only apply a Skill Level to one task at a time. He must choose which Skill a Skill Level applies to, though he can change the assignment of his Skill Levels from Phase to Phase. Changing the assignment of Skill Levels constitutes a Zero Phase Action, but a character can only do it once per Phase. After he attacks, his Skill Levels stay as they are until his next Phase begins.

Skill Levels On Foci

With the GM's permission, characters can put Limitations on Skill Levels. The GM may restrict which types of Skill Levels a character can Limit; for example he might rule that only 3-point Skill Levels can have Limitations.

X SLEIGHT OF HAND (DEX)

Sleight Of Hand is the ability to palm items, fool the eye, perform certain magic tricks, and so forth. Large objects (anything bigger than a small pistol) are, of course, more difficult to palm (-1 to -5). Characters can also use Sleight Of Hand to pick pockets in a Skill Versus Skill Contest against the victim's PER Roll.

🌋 STEALTH (DEX)

Characters with Stealth can hide in shadows, move silently, and/or avoid detection in combat conditions. When a character wants to be stealthy, use his Stealth roll versus the PER Rolls of anyone attempting to find him (or who might perceive him) in a Skill Versus Skill Contest.

🏋 STREETWISE (PRE)

Streetwise gives a character knowledge of the seamy side of civilization. He knows how to find the black market, talk to thugs and criminals, gain information, deal with organized (and not so organized) crime figures, and so on.

X SURVIVAL (INT)

Characters with Survival can live off the land, find food and water, locate or build crude shelters, identify dangerous plants and animals, and so on.

X SYSTEMS OPERATION (INT)

Characters with Systems Operation know how to operate sensing and communication devices properly. It does not cover navigational equipment (that's Navigation) or encoding transmissions (that's Cryptography).

30 ■ Character Creation Hero System 6th Edition

X TACTICS (INT)

A character with Tactics knows how to fight effectively and efficiently in discrete battles and small units — how to position (and best use) a small force, when it's time to retreat, and so forth.

TRACKING (INT)

Characters with Tracking can follow a trail by observing tracks, marks, broken twigs and so forth, and also know how to hide tracks.

🏋 TRADING (PRE)

Trading gives a character the ability to strike a good bargain with a merchant or customer. Prices often aren't fixed, especially in pre-modern genres, so a character with Trading can save (or make) considerable money if he wins a Skill Versus Skill Contest (versus the other character's Trading or an INT Roll). Losing the Contest may mean paying too much, or not making a profit.

🏋 TRANSPORT FAMILIARITY

This Background Skill allows characters to drive or pilot specific types of vehicles, or ride a living mount, under routine conditions (combat or crisis conditions require other Skills listed above).

Each Transport Familiarity (TF) costs 2 Character Points. The character must select one of the following groups of vehicles:



Riding Animals (horses, camels, elephants, and so on)

Ground Vehicles (cars, trucks, trains, motorcycles, sleds, snowmobiles)

Water Vehicles (rowed boats, sailed boats, motorized boats)

Air Vehicles (airplanes, helicopters)

Space Vehicles (spaceships, starships)

Mecha

Characters can purchase a TF with a single specific type of vehicle for 1 Character Point. This includes not only individual vehicles (Ford Mustangs, Los Angeles-class submarines) but recreational "vehicles" (such as SCUBA, Parachuting, Snow Skiing, or the like).

X VENTRILOQUISM (INT)

A character with Ventriloquism can make his voice sound as if it's coming from somewhere other than himself, and can speak without apparently moving his lips. Ventriloquism is detected with a PER Roll in a Skill Versus Skill Contest. A Ventriloquism roll takes a -1 for every 2m of distance between the ventriloquist and the point where the voice "speaks."

X WEAPON FAMILIARITY

Weapon Familiarity represents the knowledge of how to use specific weapons. It is used primarily in Heroic campaigns; characters in Superheroic campaigns, who pay Character Points for their weapons, automatically know how to use them. A character fights at -3 OCV when using a weapon for which he does not know the WF.

Each Weapon Familiarity (WF) costs 2 Character Points. The character must select one of the following groups of weapons:

Common Melee Weapons (axes, hammers, knives, maces, swords, spears, polearms, clubs)

Common Missile Weapons (bows, crossbows, thrown weapons)

Small Arms (pistols, rifles, shotguns, submachine guns, assault rifles, grenades)

Uncommon Modern Weapons (flamethrowers, machine guns, shoulder-fired weapons)

Emplaced Weapons (siege engines, howitzers, recoilless rifles, mortars, anti-aircraft guns)

Characters can purchase a WF with a single specific type of weapon for 1 Character Point. This includes not only individual weapons (greatswords, longbows, submachine guns), but "unusual" weapons not covered by the categories listed above (staffs, slings, whips, garrotes, nets, flails, and so on).

💢 WEAPONSMITH (INT)

Characters with Weaponsmith can make, maintain, and repair any type of weapon. They can also identify the origin, uses, and effects of any weapon they are familiar with or have time to analyze.



erquisites (or Perks) are useful resources, items, privileges, and benefits a character has. Unlike Skills, Perks tend to be transitory in nature. A character can easily gain Perks during the course of the campaign — and later lose them just as easily.

PERK DESCRIPTIONS



Cost:

2 Character Points; +1 to roll per +1

A character with this Perk knows someone who can occasionally help him out, usually because that person has a job, position, or other resources useful to the character. A character can buy this Perk many times; in each case, it represents a different person he knows.

A Contact costs 2 Character Points for an 11roll. Each +1 to the roll costs +1 Character Point.

When a character wants to use his Contact, he must make his roll. If the roll fails, the Contact is of no use to him — either the character can't get in touch with his Contact, or the Contact can't help. If the roll succeeds, the Contact helps the character as best he can, though he probably won't risk his life, job, or anything else really important.

FOLLOWER

Cost: 1 point per 5 Character Points in Follower

This Perk means the character has a Follower of some kind — a person loyal to him and willing to do what he asks. Examples of Followers include human agents, familiars, golems, robots, and kid sidekicks.

You build Followers with the same Base Points as any other character in the campaign, with an amount of Total Points and an amount of Matching Complications. However, the Follower must be built on fewer Total Points than the character who buys him.

The cost to buy a Follower is his Total Points divided by 5. (Don't reduce the Total Points by his Matching Complications amount.) For example, suppose Beetleman wants a kid sidekick, Buggy. Beetleman is built on 400 Total Points. Buggy is built on 300 Total Points (including 50 Matching Complications points). Buggy costs Beetleman (300/5 =) 60 Character Points.

NGE BENEFIT

Cost: Varies

A Fringe Benefit is a Perquisite the character acquires from his job or background — a "perk" in the classic sense. The Fringe Benefits Table lists the cost for some common Fringe Benefits in various campaigns.

FRINGE BENEFITS

Cost	Notes
	Universal Perks (any genre or time period)
1 point	License to practice a profession
1-10 points	Membership (see text)
5 points	Diplomatic Immunity
10 points	Head of State (with GM's permission;
	may cost more)
	Modern-Day Perks
1 point	Passport
1 point	Press Pass
1 point	Weapon Permit (where appropriate)
2 points	Concealed Weapon Permit (where appropriate)
2 points	Local Police Powers
2 points	Private Investigator License
3 points	Federal/National Police Powers
5 points	International Police Powers
10 points	License to Kill
	Fantasy Perks
2 points	Knight
2 points	Member of the Lower Nobility
3 points	Low Justice: Character has the right to mete out
	justice
5 points	Member of the Aristocracy/Higher Nobility
	Science Fiction Perks
1 point	Starship License
3 points	Galactic Computernet Access Card
5 points	Planetary Police Powers

8 points

Cost: Varies

Money may not make the world go round, but it can help motivate PCs.

Interstellar Police Powers

This Perk is most applicable in Heroic games, where characters spend money in the game to buy things. In Superheroic campaigns, where characters buy equipment with Character Points, Money isn't as important.

The accompanying table gives the point cost for various levels of annual income. It lists dollar figures; substitute other types and amounts of money (gold pieces, Space Confederation credits, or the like) as appropriate for the campaign.

MONEY TABLE

Value Annual Income

- Complication: (10)Destitute (\$3,000)
- Complication: (5)Poor (\$10,000)
- 0 Middle Class: \$75,000
- 5 Well Off: \$500,000
- Wealthy: 10 \$5,000,000
- Filthy Rich: 15 unlimited income

HERO SYSTEM **PERKS & TALENTS**

The full HERO System rules contain several more Perks and Talents characters can buy:

Perks

- Access
- Anonymity
- Computer Link
- Deep Cover
- Favor
- Positive Reputation
- Vehicles and Bases

Talents

- Absolute Range Sense
- Animal Friendship
- Combat Luck
- Deadly Blow
- Lightning Reflexes
- Off-Hand Defense

Additionally, many of

- Simulate Death
- Weaponmaster

the Perks and Talents described in the Basic Rulebook are discussed in much greater detail in the full HERO System rules, with more options and variations so you can customize your character.

alents are unusual abilities some characters possess. They include weird or unique attributes, bizarre skills, and a variety of effects which are not common among normal folk, but that heroes and their enemies sometimes possess. Think of them as a sort of "halfway step" between Skills and Powers. They do not cost END

Not all Talents fit every campaign, and in some extremely realistic campaigns the GM won't allow Talents at all. Talents are usually appropriate for Heroic campaigns, though the GM may wish to forbid characters to buy some of the more outlandish ones (such as Universal Translator).

TALENT DESCRIPTIONS

X ABSOLUTE TIME SENSE

Cost: 3 Character Points

A character with this Talent can gauge the passage of time accurately without using a watch, the sun, or other external means.

💢 AMBIDEXTERITY

Cost: 3 Character Points

Ambidexterity allows a character to eliminate the Off Hand penalty (BR 96) when performing tasks or using a weapon. This does not allow a character to attack more than once per Phase.

BUMP OF DIRECTION

Cost: 3 Character Points

A character with this Talent has an innate sense of direction. He can always tell direction without reference to visual clues, and can also tell if he is above or below the local ground level.

X COMBAT SENSE

Cost: 15 Character Points for a base 9 + (INT/5) roll; +1 to roll for +1 Charac-

ter Point

Combat Sense gives a character the innate ability to fight effectively in HTH Combat even while in darkness or blinded.

A successful Combat Sense roll allows a character to make, or defend himself against, HTH Combat attacks without suffering a penalty to his OCV or DCV because he cannot perceive his opponent with a Targeting Sense. The character must roll each Phase to keep track of his opponents; this takes a Half Phase. If the roll fails, he suffers normal nonperception penalties (BR 90) that Phase.

Combat Sense has no effect on Ranged combat.

(X) DANGER SENSE

Cost:

15 Character Points for a base 9 + (INT/5) roll; +1 to roll for +1 Charac-

Danger Sense gives a character a "sixth sense" about things and situations dangerous to him. The character makes a Danger Sense roll whenever told to by the GM, though he may request a roll if he suspects something. If the roll fails, he does not sense any danger. If the roll succeeds, the character is not Surprised by the danger (i.e., he gets his full DCV against the attack). If he makes the roll by half or less, he knows the true location and type of danger threatening him; if appropriate and he has a Phase to use, he can make an attack against the danger at his normal OCV.

X DOUBLE JOINTED

Cost: 4 Character Points

A Double Jointed character has unusually flexible joints. He receives a bonus of +1 to +3 to Contortionist rolls (and sometimes Breakfall rolls too). The GM determines the amount of the bonus based on the circumstances.

X EIDETIC MEMORY

Cost: 5 Character Points

The character has a photographic memory. He can remember images and other sensations which he's studied (including written pages) with nearphotographic exactness.

Eidetic Memory doesn't teach a character any Skills, even though he can recall facts from books he's read. A character must spend Experience Points to retain any information he studies as permanent KSs or SSs.

ENVIRONMENTAL MOVEMENT

Cost: Varies

A character with Environmental Movement can move without restrictions in environments that hamper most characters (see Environmental Conditions, BR 97). He typically suffers no penalty to OCV, DCV, Skill Rolls, or movement based on being in those environments. The accompanying table lists the costs for different types of environments.

X LIGHTNING CALCULATOR

Cost: 3 Character Points

A character with Lightning Calculator has the innate ability to perform mathematical operations mentally with startling speed. Multiplying four-digit numbers takes one Phase; calculating the vector of an approach orbit with regard to relative velocities, gravities, and rotation speeds takes a full Turn; medium calculations take medium times.

ENVIRONMENTAL MOVEMENT COSTS

Cost	Туре
4	Aquatic Movement (no penalties while in water)
2	Icewalking (no penalties on ice, mud, or other slippery surfaces)
4	I Can Drunk Just As Good Fight! (no penalties for intoxication)
4	Supreme Balance (no penalties on narrow

Zero-G Training (no penalties in zero gravity)

X PERFECT PITCH

Cost: 3 Character Points

A character with Perfect Pitch can tell the exact pitch of a musical tone by listening; no roll is necessary. Perfect Pitch also adds a +1 to any music-related Skill Roll.

RESISTANCE

Cost: 1 Character Point per +1 to EGO Roll
Resistance represents a character's ability to
resist the use of the Interrogation Skill. It costs 1
Character Point for each +1 to the character's EGO
Roll for the purpose of resisting Interrogation.

🅱 SPEED READING

Cost: 4 Character Points

This Talent allows a character to read books and documents up to ten times faster than normal.

X STRIKING APPEARANCE

Cost:

+1 with Interaction Skill Rolls and +1d6 with Presence Attacks versus all characters for 3 Character Points; +1/1d6 only versus a specific group of characters for 2 Character Points

If you want a character's appearance to have an effect in the game, buy this Talent for him. It provides a bonus to Interaction Skill rolls and Presence Attacks, but exactly which ones depend on how it's defined. If a character's defined as "beautiful" or "handsome," then the bonus applies to many uses of Skills like Charm, Conversation, and Persuasion, and to Presence Attacks that might work better coming from an attractive person (such as, "Won't you please help me?"). If a character's defined as "ugly," the bonus applies to many uses of Interrogation and to Presence Attacks based on fear or disgust. The GM determines whether Striking Appearance applies, and to what extent.

Characters can purchase Striking Appearance multiple times, thus indicating relative "levels" of attractiveness — a character with +2/+2d6 Striking Appearance is prettier than one with only +1/+1d6.

PERKS AND TALENTS SUMMARY TABLE

Perk Name	Description
Contact	Character knows someone who sometimes helps him
Follower	Character has a loyal servant or helper
Fringe Benefit	Character has some influence or authority based on his job or position in society
Money	Character is wealthier than normal
Talent Name	Description
Absolute Time Sense	Character can gauge the passage of time accurately
Ambidexterity	Character doesn't suffer Off Hand penalties
Bump Of Direction	Character has an innate sense of direction
Combat Sense	Character can fight effectively in HTH Combat even while blinded
Danger Sense	Character has a special "sixth sense" for danger
Double Jointed	Character has unusually flexible joints, giving him Skill bonuses
Eidetic Memory	Character has a photographic memory
Environmental	
Movement	Character can move and act
	without restriction in an
	unusual environment
Lightning Calculator	Character has an innate ability
	to perform mathematical cal- culations rapidly
Lightsleep	Character is rarely surprised while asleep
Perfect Pitch	Character can identify musical pitch exactly
Resistance	Character can withstand inter- rogation better than normal
Speed Reading	Character can read ten times faster than normal
Striking Appearance	Character is unusually attractive or ugly
Universal Translator	Character can communicate in any language

💢 UNIVERSAL TRANSLATOR

Cost: 20 Character Points for INT Roll, +1 to roll for 1 Character Point

A character with Universal Translator can understand any form of communication — from verbal speech, to obscure body language, to written text — and communicate back in a crude fashion. He must make an INT Roll; if successful he comprehends what's being said or read. The roll has negative modifiers (-1 to -3) if the language he tries to understand is extremely different from known forms of communication. Conversely, if he tries to understand a language similar to others he has already encountered, he gets a bonus (+1 to +3) to his INT Roll. He can improve this roll by spending more time, just like a Skill Roll.

POWERS

CAUTION SIGNS AND STOP SIGNS

Each Power's point cost serves to balance it against the other Powers. But some Powers may be extremely effective in certain circumstances. They're marked with a

Additionally, some Powers can alter a GM's storyline substantially. These are marked with a . The GM should carefully consider the impact of these Powers before permitting them in a scenario.

POWER VERSUS POWER

As you read this section, keep in mind the distinction between a Power (capital P) and a power (lower-case p). A Power is a game element listed in this section of the book, such as Blast, Desolidification, or Resistant Protection. A power is an ability a character possesses, usually a superhuman one such as a villain's superpower or a wizard's spell. You use Powers to build powers.

owers are, typically, abilities far beyond those of mortal men — for example, flying or firing energy bolts. They represent the superpowers of a superhero, the spells of a sorcerer, or the abilities of an alien. You can also use Powers to simulate a wide variety of abilities and skills common to characters from many genres of fiction, but which don't fit the standard definition of "superpowers" (such as the ability to run faster than most people or punch harder than normal).

Equipment, particularly weapons, is often built using Powers. For example, a sword is a Hand-To-Hand Killing Attack with the *Focus* Limitation.

The rules for each Power define the basic structure of an ability built with that Power. For example, when a character buys a Blast, the rules define the amount of damage the attack does, how to perform the Attack Roll, and the maximum Range of the power.

You can create most characters' abilities by purchasing the appropriate Power. However, if an ability requires more than a Power by itself, you can apply Advantages (BR 62) and Limitations (BR 67) to improve or restrict the Power.

BUYING POWERS

Characters purchase Powers by paying the Character Point cost listed under each Power. These are the same Character Points used to buy Characteristics and Skills. The minimum cost for any Power, even one with Limitations, is 1 Character Point.

SPECIAL EFFECTS

One of the most important things to remember when you use the *HERO System*, particularly for creating superpowers, spells, and other abilities, is the concept of *special effects*.

The HERO System explains Powers in game terms: a certain number of Character Points buys so many dice of Blast; 30 points of Resistant Protection always provides 20 points of defense; and so forth. But the Power descriptions don't explain what Powers look like, or what they're made of. For example, the text of Blast just describes it as a way to inflict damage at Range. It doesn't mention whether the beam is made of fire, lightning, magic, "pulson particles," rubber bullets, plasma, or something else. A Power's descriptions simply explains what it does in rules terms. It's up to you to provide the exact definition for what the power is and what it looks like — in other words, you decide what its special effect is.

If you read through the BR, you won't find any specific rules for things like "fire blasts" or "lightning bolts" or "magic." Fire, lightning, and magic are all special effects, and the *HERO System* rules let you pick the special effect you want. So, if you want your character to have the power to project a lightning bolt, you might spend 40 Character Points to buy him a Blast 8d6, then label that Blast "Lightning Bolt." Later on, if you design a character who's a fire elemental, you might want him to have the power to shoot a blast of fire at his enemies. You could spend 40 Character Points on a Blast 8d6 and call it "Fire Blast." Both characters have a Blast 8d6, but for one character the special effect is "lightning," while for the other the special effect is "fire."

The accompanying sidebar has a list of some special effects. But that's just a few of the dozens of possibilities. There's no "master list" of special effects because there are no restrictions on the concept other than your own imagination.

THE EFFECT OF SPECIAL EFFECTS

The special effects of a Power define exactly how it works, what it looks like, and any other incidental effects associated with it. Sometimes a Power receives minor benefits and drawbacks because of its special effects. These minor modifiers don't change the cost of the Power. However, if the special effect provides a major benefit you have to pay Character Points for that to buy an Advantage (BR 62). If the special effect significantly restricts an ability, you can save Character Points by taking a Limitation (BR 67) for it. In the *HERO System*, you have to pay Character Points for things that help your character, but you save points if something hinders your character — in short, you get what you pay for.

For example, a character with Fire powers can help keep his friends warm if they're trapped in a freezer. While the character could buy this (as a form of Life Support), the effect is so minor the GM should allow him to do it without paying Character Points for it — it's just an "indirect benefit" of his chosen special effect. Only if this effect becomes useful in the game on a frequent basis, or the character tries to exploit it in combat, should the GM make him pay points for it (or make him use his Power Skill, if he has it, to achieve the desired effect). Once the benefits or drawbacks of the Power become significant, the cost of the Power should reflect them.

Another example of a special effect is Flight, defined as a spell which leaves a glowing trail of light as the character flies through the air. The trail helps the character because it shows his friends

where he's gone. However, it hinders him because his enemies can follow it, too. These effects balance out, so the character does not modify the cost of his Flight. However, suppose part of the special effect of the character's powers is that he's made of energy, so he can power his Flight without any effort. In game terms, that means it costs no END. That's a significant benefit, so he has to pay Character Points for it by buying the Advantage Reduced Endurance.

Often, a specific set of special effects provides inspiration for the design for a PC or NPC. A character who flies through the air with wings differs from one who has a jetpack, even though both buy the Power Flight. Extra Running bought through a skateboard has some inherent Limitations and Advantages which simple sprinting wouldn't have to deal with (a skateboard doesn't work well offroad, but gets velocity bonuses going downhill). The better you know your character's special effects, the more fun you'll have with the character.

REASONING FROM SPECIAL EFFECTS

Most roleplaying games don't work the way the *HERO System* does. Instead of letting you choose the special effects of a power and create the power the way you want, they give you a list of powers and abilities, and you have to pick from what they offer. For example, in some games you might find "Lightning Bolt" and "Fire Shield" listed among the powers you can choose from. You won't find that in the *HERO System*; instead, you'll find generic Powers like Blast and Resistant Protection from which you could create your own "lightning bolt" or "fire shield."

This has important ramifications for how you create your character and his abilities. To get the most enjoyment out of the *HERO System* — to take advantage of the enormous creative freedom it offers you — you have to *reason from special effects*. In other words, you have to do three things:

1. Decide what sort of power you want to create by choosing the power's special effect.

At this step, don't think about the rules. Instead, focus on what you want the power to be and to do: "I want my character to have weather powers"; "I want my character to have the power to fire laser bolts from his eyes."

2. Once you've chosen a special effect for a power, decide what game effect you want that power to have. Think about what you expect the character to do with the power in the game. Does he use it to hurt people? To move around the battlefield? To make another character tired and weak? To protect himself from energy attacks?

At this step, you need to think in rules terms. Remember, the *HERO System* rules are "generic." You won't find a rule or a Power called "laser bolts." You have to think about what a laser bolt power does generically: it causes damage to people and objects. What types of powers in *HERO System* cause damage? The Attack Powers. Therefore you want to use the rules for one of the Attack Powers to create a laser bolt power.

3. Last but not least, you have to put 1 and 2 together, combining your power idea with your knowledge of the rules to build the power you want. All you have to do is decide which Power (and possibly which Advantages and Limitations) works best for the effect you have in mind. Think of the HERO System rules as a set of building blocks,

This may sound a little complicated, but it's really pretty simple. The more you do it, the easier it becomes. Here are a couple of examples:

then choose the right ones to build what you have

Weather Powers

Suppose you want to create a character who can control the weather and generate various weather-based effects. As with any *HERO System* ability, step back from the idea for a minute. You've done the first step — you've decided on a special effect, "weather control." But there's no Power in the book called "Weather Control." You have to build your character's weather control powers yourself.

So, you proceed to the second step and decide what weather control can do for your character in game terms. In other words, what game effect does "weather control" have?

First, there's the simple effect of "changing the weather." Looking through the Powers, you decide Change Environment seems like the best way to alter the local weather — and you're right, that's one of the classic uses of that Power. So you buy some Change Environment defined as "changing the weather." For the basic combat effect which comes with the power, you choose -1 to PER Rolls — blinding rain, snow, fog, or distorting heat waves, things like that. You add the Area Of Effect Advantage so you can affect the weather over a large area.

But you have some other weather-based effects in mind, too. Change Environment just lets you alter the local weather; it doesn't let you blast people with lightning bolts or use the wind to fly. So you've got some more powers to build. You decide you want three more powers: the ability to project lightning bolts; the ability to create intensely cold mini-blizzards; and the power to fly on the wind.

Step two recommends that you determine a power's game effect and use that to tell you how to build a power. For the Lightning Bolt, the power's game effect is "it causes electrical damage at range." That definitely sounds like an Attack Power (BR 38) of some sort. After you look through the list of Attack Powers, you decide either Blast and Ranged Killing Attack would work for your Lightning Bolt. You choose Blast.

For the mini-blizzard, once again the effect of the power is to hurt people — by freezing them so quickly, you can make them pass out. Only people who can keep themselves warm somehow can resist the attack. Once again it seems like an Attack Power is in order, but none of the basic Powers seems quite right. You decide to look at the Advantages to see if you can use one of them to make the power work in game terms like you envision. Sure enough, there's an Advantage called Attack Versus

SPECIAL EFFECTS: A SAMPLE LIST

- Acid
- Air/Wind
- Animal Powers
- Athletic Prowess
- Body Control
- Ch'i Manipulation
- Cosmic Energy
- Cyberkinesis
- Darkness
- Density Alteration
- Dimensional Manipulation
- Earth/Stone
- Electricity
- Emotion Control
- Energy Control
- Fire/Heat
- Force Manipulation
- Gadgets
- Gravity
- Hypersenses
- Ice/Cold
- Illusions
- Kinetic Energy
- Light
- Luck
- Magic
- Magnetism
- Martial Arts
- Matter Manipulation
- Mental/Psionic
- Precognition
- Radiation
- Shape Alteration
- Size Alteration
- Sleep/Dreams
- Solar/Celestial
- Sonic
- Speedster Powers
- Strength/Toughness Powers
- Stretching Powers
- Super-Skills
- Technology
- Telekinetic
- Teleportation
- Time
- Training, Advanced
- Vibration
- Water
- Weapons
- Weather
- Wood/Plant

36 ■ Character Creation Hero System 6th Edition

POWER CREATION CHECKLIST

For easy reference, here are the steps in building a power or ability using Powers.

- 1. Choose the Power that best represents the ability you want your character to have.
- Spend the amount of Character Points indicated in the Power's description to buy as much of the Power as you want your character to have.
- 3. Spend the indicated amount of Character Points to buy any "Adders" (such as the ability to increase a Movement Power's rate of Noncombat Movement) that you want the power to have.
- 4. Apply any Advantages (BR 62) you want the power to have to make it better (and thus more expensive). To determine how much an Advantage or Advantages increase the cost of a power, use this formula: (1 + (total value of Advantages)) x Character Points already spent on the power. The result of the formula is the Active Points in the power.
- 5. Apply any Limitations (BR 67) you want the power to have to make less useful or effective (but also cheaper). To determine how much a Limitation or Limitations decrease the cost of a power, use this formula: Active Cost of the power divided by (1 + (total value of Limitations)). The result of the formula is the Real Points in the power — in other words, the amount of Character Points the character actually spends to buy it.

Adders, Advantages, and Limitations are all optional — you don't have to include any as part of the power you build if you don't want them.

Alternate Defense. By applying the "No Normal Defense" form of AVAD to Blast, you can create a mini-blizzard that knocks out anyone who doesn't have fire powers or the Power Life Support (Safe Environment: Intense Cold).

For flying on the wind, the game effect is obvious: you can move quickly through the air. Moving around means a Movement Power is involved. The list of Movement Powers makes it obvious which one you need: Flight. All you have to decide is how many meters of Flight you want to buy.

Laser Bolt Eyes

This concept is a little easier. "Weather Control" is a broad special effect with lots of possible uses, but being able to shoot laser beams from your eyes is simple and straightforward.

Once again, the step two analysis tells you exactly what you want: this power causes damage to people and objects at range. But it's a little better than most attack powers; lasers can cut through targets easily. Being "better than most" suggests the power has an Advantage.

Choosing the basic power isn't too difficult. It's definitely an Attack Power, and once again it comes down to a choice between Blast and Ranged Killing Attack. Since lasers are supposed to be pretty deadly, you choose RKA. To make the laser cut through targets more easily than normal, you apply the Advantage Armor Piercing. Voila! — in just a few seconds you've got a laser bolt power that's just the way you want it.

GENERAL RULES

The text fully describes each Power, including examples. For easy reference, each Power's description includes: the Power's category(ies), duration, Range (if applicable), END cost, cost in Character Points, special rules, and any other important facts.

POWER CATEGORY

The *HERO System* groups Powers into 11 categories, based on how they're used or special rules that apply to them. See Power Categories, below, for more information.

DURATION

HERO System classifies all Powers as Instant, Constant, or Persistent. You can change a Power's duration with an Advantage or Limitation.

Instant: An Instant Power lasts just long enough for the character using it to make an Attack Roll. Examples include Blast and Flash. Although an Instant Power lasts for just a second (at most), its effects may linger; the damage from a Blast could last for minutes, or even days.

Constant: A character can maintain a Constant Power over time. Once a character has turned a Constant Power on, all he has to do is spend END each Phase to keep it activated, and it remains in effect. Constant Powers include Change Environment, Flight, and Invisibility. A character doesn't have to make a new Attack Roll or use a Half Phase

WHAT POWERS DO

Here's a quick list of the primary Power categories and what the Powers in them allow a character to do, to help you when conceptualizing an ability.

Power Category Adjustment Powers	What These Powers Do Raise or lower the power of Characteristics or Powers
Attack Powers	Hurt or hinder another character
Body-Affecting Powers	Alter or improve the character's body
Defense Powers	Protect the character
Mental Powers	Attack or affect another character mentally
Movement Powers	Move the character
Sense-Affecting Powers	Blind or fool another character's senses
Sensory Powers	Improve the character's senses
Size Powers	Increases or decreases a character's size

Action to maintain a Constant Power; once he's set it up, he can perform other Actions freely.

If a Constant Power works against a target, the character must make an Attack Roll on the Phase he activates the Power. If he succeeds, the target takes the damage (or is affected by the Power) normally in the Phase when the attack occurred, and on every one of the character's Phases (on the character's DEX) thereafter until the Power turns off.

If a Constant Power affects an area, the Power remains in effect in the Segments between the attacker's Phases. Any target who enters the area takes damage or is affected in the Segment he enters and every time the attacker's Phase occurs while the target remains within the area.

If a character loses Line Of Sight to the target/location of a Constant Power, stops paying END for it, or is Stunned or Knocked Out, it turns off at the end of the Segment.

Persistent: A Persistent Power stays activated unless the character deliberately turns it off — it even remains active if he's Knocked Out or goes to sleep. It's presumed to be activate at all times unless the character indicates otherwise. Persistent Powers include Mental Defense, Resistant Protection, and Enhanced Senses.

RANGE

Many Powers work at Range. Typically the Range of a Power equals 10 meters times the Base Points in the Power. For example, a Blast 10d6 (50 Active Points) has a Range of 500m (50 points x 10m); a Blast 10d6, Armor Piercing (base cost of 50 Character Points, but final cost of 62 Active Points) also has a Range of 500m. Mental Powers have a Range defined as "Line Of Sight"; see BR 39.

Some Powers have "No Range." This means they can only affect targets within the character's Reach (about 1m; see BR 94). "Self Only" Powers only work on/for the character who possesses them.

ENDURANCE

Most Powers cost Endurance (END) to use. Every Phase such a Power is turned on, it costs the character 1 END for every 10 Active Points of Power used. If a character is Stunned or Knocked Out, these Powers stop working at the end of the Segment. Powers cost END even if the character's attack misses or the Power fails to affect the target — just activating them incurs the END cost.

You can change the END cost of a Power with the Advantage *Reduced Endurance* (BR 65) or the Limitation *Increased Endurance Cost* (BR 69).

Removing END

To simplify a *HERO System* game, the GM may want to ignore END altogether. It speeds up the game and reduces bookkeeping if the players don't have to track END costs for powers and Actions.

PERCEIVABILITY

All Powers are to some degree perceivable. Depending on their category and function, they're defined as Obvious, Inobvious, or Invisible (imperceivable), as described below.

Adjustment Powers, Attack Powers, most other Powers that can directly affect another character, Body-Affecting Powers in use, and Movement Powers in use are Obvious. This means they can be perceived by at least two Sense Groups when in use. (No PER Roll is required in most cases.)

Defense Powers are Inobvious. This means they can typically be perceived by two Sense Groups, but in some cases the GM may require that a character succeed with a PER Roll or INT Roll to perceive that another character has one of these Powers.

Mental Powers and Sensory Powers are Invisible — not normally perceivable by other characters at all.

Characters can change the perceivability of a Power with the *Invisible Power Effects* Advantage or the *Focus* or *Perceivable* Limitations.

USING POWERS

As a general rule, a character may use as many Powers as he wants to in the same Phase, provided he (a) has the time to activate all of them, and (b) can afford to pay END for all of them. For example, a character could use Flight while operating his Resistant Protection that costs END and firing a Blast at a target. Activating or "turning on" a Power is a Zero Phase Action; so is turning a Power off.

CATEGORIES OF POWERS

The HERO System organizes Powers into eleven categories: Adjustment Powers, Attack Powers, Body-Affecting Powers, Defense Powers, Mental Powers, Movement Powers, Sense-Affecting Powers, Sensory Powers, Size Powers, Special Powers, and Standard Powers. Each category of Powers has certain special rules which apply to all Powers in that category. Some Powers belong to

multiple categories, since some categories are functional, and others depend primarily on game rules.

Adjustment Powers

Adjustment Powers temporarily add to or subtract from the value of a character's Characteristics or Powers. The Adjustment Powers are:

- Aid
- Drain
- Healing

BUYING ADJUSTMENT POWERS

The costs for the various Adjustment Powers are listed in their descriptions. You define which Characteristic or Power an Adjustment Power affects when you buy it. For example, you could buy an Aid STR (to increase your Strength) or Drain Blast (to reduce the effectiveness of an enemy's Blast).

USING ADJUSTMENT POWERS

When you use an Adjustment Power, roll the dice and add up the total. The total indicates the number of Character Points added to (or subtracted from) the target Characteristic or Power. Since you're adding Character Points, you have to pay the same cost as you would if you were buying the ability directly.

For example, suppose you have a Drain DEX 3d6 and you hit an enemy with it. You roll 13 on the dice. That doesn't mean the enemy loses 13 points of DEX, because you're Draining the Character Points. Since DEX costs 2 Character Points per point, a 13-point Drain removes 6 points of DEX (6 points at 2 Character Points each = 12 points; the remaining point of effect does nothing).

Adjusting Multiple Characteristics Or Powers: Expanded Effect And Variable Effect

Sometimes you want an Adjustment Power to affect more than one Characteristic or Power at once. For this, you need an Advantage called *Expanded Effect*.

To apply an Adjustment Power to any two Characteristics or Powers simultaneously is a $+\frac{1}{2}$ Advantage. Each additional Characteristic or Power that can be affected simultaneously is an additional $+\frac{1}{2}$ Advantage. Thus, affecting three at once is a +1 total Advantage, four is $+1\frac{1}{2}$, 5 is +2, eight is $+3\frac{1}{2}$, and so on. The character must define which game elements he affects when he buys the Adjustment Power, and cannot change them thereafter (unless he also buys the *Variable Effect* Advantage described below).

A related Advantage is called *Variable Effect*. It allows a character to vary which game element his Adjustment Power affects within a defined special effect category. For a +½ Advantage, a character can apply an Adjustment Power to any Characteristic or Power that belongs to a defined special effect. He can then switch which Characteristic(s) and/or Power(s) it can affect from use to use. For example, a character could have Drain Fire Powers 4d6. He could use that Drain against any Characteristic or

Power defined as having a "Fire" special effect. One Phase he could Drain the target's Fire Shield (Resistant Defenses, Costs Endurance), the next Phase his Fireball (Blast 6d6, Explosion), the next his Firebolt (Blast), and so on. Variable Effect becomes particularly powerful in conjunction with the Expanded Effect Advantage.

Regaining Lost Points; Losing Gained Points

The Character Points gained from an Adjustment Power like Aid fade at the rate of 5 Character Points per Turn. (This does not apply to Healing; the points it adds are permanent, because they only heal damage.)

Similarly, the points removed from a character with an Adjustment Power like Drain return to the victim at the rate of 5 Character Points per Turn.

In both cases, the points fade/return at the end of Segment 12, when the character takes his Post-Segment 12 Recovery (see BR 104).

Example: Kasdrevan the Sorcerer uses his Phase in Segment 5 to apply an Aid STR 3d6 to one of his gargoyle servants. He rolls 12 on the dice, so he adds 12 points of STR to the gargoyle. In the next Post-Segment 12 period, 5 of those points fade; after that the gargoyle only has +7 STR.

If you want to delay the rate at which points fade/return, you can apply a special Advantage, Delayed Return Rate. For a +1 Advantage, the fade/return rate increases to 5 Character Points per Minute. For each additional $+\frac{1}{4}$ Advantage, you can move the fade/return rate one step down the Time Chart (BR 23) — $+\frac{1}{4}$ for every 5 Minutes, $+\frac{1}{2}$ for every 20 Minutes, and so on.



Defense Powers

When a character applies an Adjustment Power to PD, ED, any Defense Power, or any other defense, the effect of the roll is halved. For example, a roll of 12 on an Aid PD 3d6 only adds 6 points to PD.

For purposes of this rule, the Characteristics CON, DCV, DMCV, PD, ED, REC, END, BODY, and STUN count as "defenses."

Attack Powers

Attack Powers are Powers characters primarily use in an offensive manner in combat to hurt or hinder an opponent. The Attack Powers are:

- Blast
- Change Environment
- Characteristics (STR only)
- Darkness
- Dispel
- Drain
- Entangle
- Flash
- Hand-To-Hand Attack (HA)
- Images
- · Killing Attack
- · Mental Blast
- · Mental Illusions
- Mind Control
- TelekinesisTransform

Attack Powers typically require an Attack Roll or MCV Attack Roll to use. If the roll indicates a hit, you have to make another roll to determine the effects of the power — how much damage it does or the like. See the rules under each Attack Power's description for specifics.

Body-Affecting Powers

Body-Affecting Powers alter a character's physical form or nature in some way. They may change a character's shape (Shape Shift, Stretching), size (Growth, Shrinking), or other properties (Density Increase). The Body-Affecting Powers are:

- · Density Increase
- Desolidification
- Extra Limbs
- Growth
- Multiform
- Shrinking
- Stretching

No special rules apply to buying or using Body-Affecting Powers in general. See each Power's description for specifics.

Defense Powers

Defense Powers protect the character from damage or harm in some way. The Defense Powers are:

- Barrier
- Characteristics (PD and ED only)
- Flash Defense
- Knockback Resistance
- Mental Defense
- Power Defense
- Resistant Protection

Characters can buy several a special Advantages for Defense Powers. The first is *Resistant* (+½). It converts PD and ED (or other defenses it's bought for) into Resistant Defenses that protect against the BODY of Killing Damage attacks (see BR 101).

The second is *Hardened* (+½). This Advantage counteracts the effects of the Advantage *Armor Piercing*. Attacks with Armor Piercing apply against Hardened defenses as if they were ordinary, un-Advantaged attacks.

Similarly, some Defense Powers take a Limitation, Only Works Against [Limited Type Of Attack], because they only protect against certain types of attacks. The Limitation's value depends on how frequently the character is likely to encounter that type of attack: if it's a Rare attack (Life Force Energy, Dimensional Manipulation attacks), -1; an Uncommon attack (Sonic, Telekinetic, poisons), -¾; a Common attack (Electricity, Fire, Magic), -½; and a Very Common attack (Blasts, Killing Attacks, energy, punches), -¼. (The GM determines which frequency category a type of defense falls into for his campaign.)

Mental Powers

Mental Powers define a character's mental, rather than physical, abilities. They directly affect the target's mind, ignoring conventional defenses. The Mental Powers are:

- · Mental Blast
- Mental Illusions
- · Mind Control
- Mind Link
- Mind Scan
- Telepathy

BUYING MENTAL POWERS

The costs for the various Mental Powers are listed in their descriptions. However, some special Limitations sometimes apply to them.

First, if a Mental Power always has a specific effect — such as Mind Control that can only make targets angry, or Mental Illusions that can only show a target his greatest fear — then it takes the Limitation *Set Effect*, worth -½ or -1 (depending on how restrictive the specific effect is).

Second, you can use the *HERO System*'s Mental Powers to create some drugs or other physical effects, such as a truth serum or a hallucinatory drug. To do this you apply the Limitation *Based On CON* (-1). This means the Mental Power affects the target through his CON instead of his EGO. The power also has a standard range (10m x Base Points) instead of Line Of Sight, uses an OCV-based Attack Roll instead of an MCV Attack Roll and is visible.

USING MENTAL POWERS

Characters target Mental Powers with Mental Combat Value (MCV), using an MCV Attack Roll:

MCV Attack Roll: Attacker's OMCV + 11 - 3d6 roll = the DMCV the attacker can hit

Willing targets can voluntarily lower their DMCV or EGO to 0, making it easy for a friendly mentalist to "lock on." A willing target can also lower his Mental Defense to 0. A sleeping or unconscious mind has DMCV 0.

All Mental Powers are invisible to characters who do not have the Enhanced Sense *Mental Awareness*. However, the target of a mental attack can sense the source of the attack and knows what Power he's been attacked with (though with Mental Illusions, he only realizes it after he breaks free from the illusion).

Line Of Sight

Mental Powers use special rules for Range. Instead of having a normal Range (10m x Base Points), they have a Line Of Sight Range ("LOS"). This means a character can use them on anyone he can see with the naked eye, and the Range Modifier does not apply to his attack.

If a Mental Power has a continuing effect (such as Mind Control and Mental Illusions), the character only needs LOS to attack the target. After that, he doesn't need LOS to maintain the power.

Effect Rolls And Breakout Rolls

Once a character succeeds with an MCV Attack Roll, he makes an Effect Roll using the dice he bought for the Power (Mind Link, which doesn't involve dice, doesn't require an Effect Roll).

For Mental Blast, the total rolled on the Effect Roll minus the target's Mental Defense equals the STUN damage inflicted on the target.

For continuing-effect Mental Powers — Mental Illusions, Mind Control, Mind Scan, and Telepathy — the attacker declares the effect he wants to cause (such as "I want to make him cluck like a chicken" or "I want to pinpoint his mind precisely enough to attack him with my Mental Blast"). Then he makes his Effect Roll. The GM compares the roll to the target's EGO on the Effects Table for each Power. If the Effect Roll equals or exceeds the target's EGO plus a modifier based on the desired effect, the attack succeeds. If it is less than the target's EGO plus the modifier, the attack fails and has no effect.

HERO SYSTEM POWERS

The full *HERO System* rules contain several more Powers characters can buy:

Absorption, the power to absorb incoming attacks and use them to enhance the power of one's own Characteristics or Powers

Automaton Powers, a category of Powers used to give special defensive powers to beings like zombies and robots

Damage Negation, a Defense Power that reduces damage by Damage Classes

Damage Reduction, a Defense Power that reduces damage sustained by a percentage

Deflection, the ability to Block a Ranged attack at Range

Duplication, the ability to split into two (or more) characters

Endurance Reserve, the ability to set up a separate pool of END and REC to fuel powers

Reflection, the ability to make a Blocked Ranged attack hit the person who fired it, or even another target

Shape Shift, a distinct shape-changing power rather than an option for Multiform (see BR 58)

Summon, the ability to summon or create other beings, most often used in Fantasy Hero games.

Additionally, many of the Powers described in the Basic Rulebook are discussed in much greater detail in the full HERO System rules, with more options and variations so you can customize your character.

Resisting And Breaking Free From Mental Powers

If a character successfully uses Mental Illusions, Mind Control, Mind Scan, or Telepathy on someone, the target gets a chance to break free from the attack with a modified EGO Roll called a Breakout Roll. Breakout Rolls are subconscious; making one takes no time.

A character makes his first Breakout Roll on his next Phase after being successfully attacked with a Mental Power. This occurs before he takes any actions or has to react to the Mental Power. Thus, a character always gets at least one Breakout Roll before he suffers the effects of a Mental Power.

A character's Breakout Roll is his EGO Roll (9 + (EGO/5)). The Breakout Roll suffers a penalty of -1 for every 5 points rolled over the minimum needed to achieve the desired level of effect on the Effects Table. For example, if a mentalist tries to achieve an EGO+20 effect and rolls EGO+30 for his Effect Roll, the Breakout Roll is at -2.

After the initial attempt to break free, the victim can re-attempt the modified EGO Roll at +1 for each step on the Time Chart (BR 23). The character thus gets to roll at +1 after one Turn has passed, +2 after one Minute has passed, and so forth. This means continuing-effect Mental Powers get weaker over time until the victim breaks free.

The Duration Of Mental Powers

Mental Blast, Mental Illusions, Mind Control, and Telepathy are Instant Powers. When a character attacks someone with one, he pays END for it when he makes the attack. He doesn't have to pay END for it after that, even if its effects last for a long time.

If a character wants to change a Mental Illusion, give a new order with Mind Control, or communicate on a different Telepathic level, he must make a new MCV Attack Roll and pay END for the power again. If he hits, he makes a new Effect Roll based on the new effect he desires. If the Effect Roll succeeds, he makes the change he wanted; if it fails the target automatically breaks free from the effect of the Power.

Mind Scan works a little differently. Characters only pay END for it when they attack with it, as described above. However, if something cuts off the Mind Scan — such as if it's in a Multipower (BR 72) and the character switches to a different slot — it stops working. The character has to go through the whole process of activating it and attacking with it all over again.

Movement Powers

Movement Powers allow a character to move from place to place. Some are extensions of existing abilities, like Running or Swimming; others are completely new modes of movement, such as Teleportation or FTL Movement. The Movement Powers are:

- Extra-Dimensional Movement
- Faster-Than-Light (FTL) Travel
- Flight
- Leaping
- Running
- Swimming
- Swinging
- Teleportation
- Tunneling

BUYING MOVEMENT POWERS

All characters begin the game with Running 12m, Swimming 4m, and Leaping 4m. The costs for additional Running, Swimming, or Leaping, as well as the cost for more exotic Movement Powers, are listed in the individual Power descriptions.

USING MOVEMENT POWERS

All Movement Powers except Extra-Dimensional Movement and FTL Travel have a Noncombat velocity mode. When moving at Noncombat speeds, a character moves twice as fast — in other words, he moves two times as many meters as he has in the power. However, this speed comes at a price: the character is at ½ DCV and 0 OCV. Moving at Noncombat velocity does not change the END cost of a Movement Power.

A character can improve his Noncombat velocity. For every +5 Character Points he spends on a Movement Power, he doubles his Noncombat velocity (to x4 for +5 points, x8 for +10 points, and so forth).

Accelerating And Decelerating

A character can't instantly go from standing still to moving at full speed, or vice-versa. He has to accelerate or decelerate at the rate of 5m per meter. Thus, a character moving with Flight 40m needs 8m to come to a complete stop, or to get up to a full speed of 40m from standing still.

Accelerating or decelerating is a Zero Phase Action, but characters can do it only once per Phase. A character can also Abort (BR 93) to decelerate if necessary.

Sense-Affecting Powers

Sense-Affecting Powers are Powers that limit, hinder, or trick a character's Senses. The Sense-Affecting Powers are:

- Darkness
- Flash
- Images
- Invisibility

Refer to Enhanced Senses (BR 48) and Senses And Perception (BR 90) for more information on Senses.

BUYING SENSE-AFFECTING POWERS

The cost for various Sense-Affecting Powers are listed in the individual Power descriptions. They have different costs depending on whether they affect Targeting or Nontargeting Sense Groups. Targeting refers to the Sight Group. All other Sense Groups are Nontargeting (meaning a character cannot normally use them to acquire a target in combat).

Sensory Powers

Sensory Powers heighten or improve a character's Senses, or provide him with Senses most characters lack. The Sensory Powers are:

- Clairsentience
- Enhanced Senses
- · Mind Scan

The cost for various Sensory Powers are listed in the individual Power descriptions.

Size Powers

Size Powers enable a character to change his size. The Size Powers are:

- Growth
- Shrinking

See the descriptions of those Powers for costs, and for information on the effects of being taller or shorter than normal.

Special Powers

Special Powers are Powers that characters cannot put in Multipowers unless the GM specifically permits them to. The Special Powers are:

- Enhanced Senses
- Extra Limbs
- Flash Defense
- Luck
- Mental Defense
- Mind Link
- Power Defense
- Regeneration
- Skills

Standard Powers

"Standard Powers" is a catch-all designation for any Power that's not an Adjustment, Mental, Movement, Size, or Special Power. The Standard Powers are:

- Barrier
- Blast
- Characteristics
- Clairsentience
- Clinging

- Change Environment
- Darkness
- Density Increase
- Desolidification
- Dispel
- Entangle
- Flash
- Hand-to-Hand Attack (HA)
- Images
- Invisibility
- Killing Attack
- Life Support (LS)
- Multiform
- Resistant Protection
- Stretching
- Telekinesis
- Transform

Each Power's description mentions any special rules pertaining to it.



POWERS TABLE

Power Name	Power Category	Duration	Target	Range	END
Aid	Adjustment	Instant	Target's DCV	No	N
Barrier	Standard/Defense	Instant	Area	Yes/x10m	Υ
Blast	Standard/Attack	Instant	Target's DCV	Yes/x10m	Υ
Change Environment	Standard	Constant	Hex	Yes/x10m	Υ
Characteristics	Standard	Persistent	Self Only	Self	Varies
Clairsentience (STOP)	Standard/Sensory	Constant	Hex	Yes/x10m	Υ
Clinging	Standard	Constant	Self Only	Self	N
Darkness	Standard/Attack/Sense-Affecting	Constant	Hex	Yes/x10m	Υ
Density Increase	Standard/Body	Constant	Self Only	Self	Υ
Desolidification (TOP)	Standard/Body	Constant	Self Only	Self	Υ
Dispel	Standard/Attack	Instant	Target's DCV	Yes/x10m	Υ
Drain	Adjustment/Attack	Instant	Target's DCV	No	Υ
Enhanced Senses	Special/Sensory	Persistent	Self Only	Self	N
Entangle	Standard/Attack	Instant	Target's DCV	Yes/x10m	Υ
Extra-Dimensional Movement 500	Movement	Instant	Self Only	Self	Υ
Extra Limbs	Special/Body	Persistent	Self Only	Self	N
Faster-Than-Light (FTL) Travel 500	Movement	Constant	Self Only	Self	N
Flash	Standard/Attack/Sense-Affecting	Instant	Target's DCV	Yes/x10m	Υ
Flash Defense	Special/Defense	Persistent	Self Only	Self	N
Flight	Movement	Constant	Self Only	Self	Y
Growth	Size/Body	Constant	Self Only	Self	Y
Hand-to-Hand Attack (HA)	Standard/Attack	Instant	Target's DCV	No	Y
Healing	Adjustment	Instant	Target's DCV	No	Y
Images	Standard/Attack/Sense-Affecting	Constant	Hex	Yes/x10m	Y
Invisibility	Standard/Sense-Affecting	Constant	Self Only	Self	Y
Killing Attack	Standard/Attack	Instant	Target's DCV	Yes/x10m	Ϋ́
Knockback Resistance	Special/Defense	Persistent	Self Only	Self	N
Leaping	Movement	Constant	Self Only	Self	Y
Life Support	Standard	Persistent	Self Only	Self	N
Luck	Special	Persistent	Self Only	Self	N
Mental Blast	Mental/Attack	Instant	Target's DMCV	Yes/LOS	Y
Mental Defense	Special/Defense	Persistent	Self Only	Self	N
Mental Illusions	Mental	Instant	Target's DMCV	Yes/LOS	Y
Mind Control	Mental	Instant	Target's DMCV	Yes/LOS	Ϋ́
Mind Link	Mental	Persistent	Target's DMCV	Yes/LOS	N
Mind Scan	Mental/Sensory	Constant	Target's DMCV	Yes	Y
Multiform	Standard/Body	Persistent	Self Only	Self	N
Power Defense	Special/Defense	Persistent	Self Only	Self	N
Regeneration 1	Special Special	Persistant	Self Only	Selft	N
Resistant Protection	Standard/Defense	Persistant	Self Only	Self	N
Running	Movement	Constant	Self Only	Self	Y
Shrinking	Size/Body	Constant	Self Only	Self	Ϋ́
Skills	Special	Constant	Self Only	Self	N
Stretching	Standard/Body	Constant	Self Only	Self	Y
Swimming	Movement	Constant	Self Only	Self	Y
Swinging	Movement	Constant	Self Only	Self	Υ
Telekinesis	Standard/Attack	Constant	Target's DCV	Yes/x10m	Y
Telepathy	Mental	Instant	Target's DMCV	Yes/LOS	Y
Teleportation	Movement	Instant	Self Only	Self	Y
Transform STOP	Standard/Attack	Instant	Target's DCV	Yes/x10m	Υ
Tunneling	Movement	Constant	Self Only	Self	Y
Turnomy	WOVOITION	Ounduill	Our Only	OGII	,

POWERS SUMMARY TABLE

Power Name	Description
Aid	Temporarily increases the power of a Characteristic or Power
Barrier	Character can create a wall to protect himself or divide an area
Blast	Lets character make a Normal Damage attack at Range
Change Environment	Alters an area in ways that hinder, harm, or inconvenience characters
Characteristics	Allows character to buy Characteristics with Advantages or Limitations
Clairsentience (STOP)	Character can perceive at a distance despite obstacles, corners, and the like
Clinging	Character can walk on walls and similar surfaces
Darkness	Creates an area that blocks Sight (or some other sense)
Density Increase	Makes character denser, stronger, and harder to hurt or move
Desolidification STOP	Character can become intangible, walk through walls, and ignore most attacks
Dispel	Turns off another character's Power
Drain	Temporarily decreases the power of a Characteristic or Power
Enhanced Senses	Improves the character's normal senses, or gives him unusual new senses
Entangle	Restrains, immoblizes, or paralyzes another character
Extra-Dimensional Movement (500)	Allows character to travel to another dimension or through time
Extra Limbs	Gives character one or more additional limbs
Faster-Than-Light (FTL) Travel 🕡	Lets character move faster than light in outer space
Flash	Temporarily blinds a character's Sight (or some other sense)
Flash Defense	Protects one of a character's senses from Flashes
Flight	Allows character to fly
Growth	Makes character taller, stronger, and tougher
Hand-to-Hand Attack (HA)	Improves the character's ability to do Normal Damage in HTH Combat
Healing	Heals injuries
Images	Creates an image perceivable by other characters
Invisibility	Renders character imperceptible by Sight (or some other sense)
Killing Attack	Lets character make a Killing Damage attack
Knockback Resistance	Makes a character take less Knockback from attacks
Leaping	Lets character leap further than normal
Life Support	Protects character from environmental dangers, such as lack of oxygen
Luck	Character is exceptionally lucky
Mental Blast	Lets character make a mental attack at Range to inflict STUN damage
Mental Defense	Protects a character from the effects of Mental Powers
Mental Illusions	Creates an illusion in a character's mind that only he can perceive
Mind Control	Allows character to take control of another character's mind
Mind Link	Establishes mental communication between two or more characters
Mind Scan	Allows character to mentally search for another character's mind
Multiform	•
Power Defense	Allows character to change shape or form
^	Protects a character from Drain, Transform, and similar attacks
Regeneration 1	Allows character to heal BODY damage rapidly
Resistant Protection	Provides points of Resistant Defense
Running	Lets character run faster than normal
Shrinking	Makes character smaller, and thus harder to see and hit
Skills	Allows character to buy Skills with Advantages or Limitations
Stretching	Lets character elongate his body and make HTH attacks at "range"
Swimming	Lets character swim faster than normal
Swinging	Lets character swing great distances on a line
Telekinesis	Lets character move or affect objects at range, without touching them
Telepathy	Character can read other characters' minds and communicate mentally
Teleportation	Character can move without crossing the intervening physical space
Transform Stor	Allows character to impose a lasting change on a person or object
Tunneling	Character can move by making a tunnel in the ground

POWERS COSTS TABLE

Power Name Description

Aid 6 Character Points for every 1d6 of Aid

Barrier 3 Character Points for a 1m long, 1m tall, ½m thick barrier with 0 BODY and 0 PD/0 ED

Blast 5 Character Points for 1d6 of Blast

Change Environment Varies (see page 46)
Characteristics Varies (see page 46)

Clairsentience 20 Character Points for a PER Roll with one Sense Group, +10 Character Points per additional Sense Group

Clinging 10 Character Points for ability to exert character's normal STR; +3 Clinging STR for +1 Character Point

Darkness Table, page 47

Density Increase 5 Character Points for every level of Density Increase (see page 47)

Desolidification 40 Character Points

Dispel 3 Character Points for every 1d6 of Dispel
Drain 10 Character Points for every 1d6 of Drain

Enhanced Senses Varies (see pages 48-50)

Entangle 10 Character Points for every 1d6 BODY, 1 DEF of Entangle

Extra-Dimensional Movement Table, page 50

Extra Limbs 5 Character Points
Faster-Than-Light (FTL) Travel See FTL Table, page 51
Flash See Flash Table, page 51

Flash Defense 1 Character Point for every 1 point of Flash Defense to protect a single Sense Group

Flight 1 Character Points for every 1m of Flight

Growth 15 Character Points for every level of Growth (see page 52)

Hand-to-Hand Attack (HA) 5 Character Points for every +1d6 of HA, but with a mandatory -1/4 Limitation

Healing 10 Character Points for every 1d6 of Healing

ImagesSee Images Table, page 52InvisibilitySee Invisibility Table, page 53

Killing Attack 15 Character Points for every 1d6 of KA

Knockback Resistance 1 Character Points for every -1m of Knockback Resistance

 Leaping
 1 Character Point for every +2m Leap

 Life Support
 See Life Support Table, page 54

 Luck
 5 Character Points for every 1d6 of Luck

 Mental Blast
 10 Character Points for every 1d6 of Mental Blast

 Mental Defense
 1 Character Point for every 1 point of Mental Defense

 Mental Illusions
 5 Character Points for every 1d6 of Mental Illusions

 Mind Control
 5 Character Points for every 1d6 of Mind Control

Mind Link Table, page 56

Mind Scan 5 Character Points for every 1d6 of Mind Scan

Multiform 1 Character Point for every 5 Character Points in most expensive form; 2x the number of forms for +5 points

Power Defense 1 Character Point for every 1 point of Power Defense

Regeneration A See Regeneration Table, page 58

Resistant Protection 3 Character Points for every 2 points of Resistant defense

Running 1 Character Points for every +1m of Running

Shrinking 6 Character Points for every level of Shrinking (see page 58)

Skills As per the Skill (see page 59)

Stretching 1 Character Points for every 1m of Stretching
Swimming 1 Character Point for every 2m of Swimming
Swinging 1 Character Point for every 2m of Swinging

Telekinesis 3 Character Points for every 2 points of Telekinetic STR
Telepathy 5 Character Points for every 1d6 of Telepathy

Teleportation 1 Character Points for every 1m of Teleportation

Transform (see page 60)

Tunneling 3 Character Points for every 1m of Tunneling through 1 PD materials; +1 PD per +2 Character Points

POWER DESCRIPTIONS

(X) AID

Type: Adjustment Power

Duration: Instant
Range: No Range
Costs END: Yes

Cost: 6 Character Points per 1d6 of Aid

A character with Aid may increase one of his or someone else's Characteristics or Powers. Some examples of Aid include a character who acts as a "living battery" to boost others' STR, or an enchanted item which increases a wizard's magical powers.

A character must define what Characteristic or Power his Aid can increase when he buys it. Aid cannot give a character abilities he does not have; it can only improve abilities a character already possesses.

To use Aid, the character makes an Attack Roll (he automatically hits if he uses Aid on himself or a willing target, but still must make an Attack Action). If he succeeds, he rolls his Aid dice. The total rolled represents the number of Character Points added directly to the Active Points of the Characteristic or Power being Aided (see BR 37).

Aid has a defined maximum effect. It can add a maximum amount of points equal to the maximum amount you can roll on the dice — for example, Aid STR 2d6 could add a maximum of 12 Character Points to a character's STR. A character may achieve this maximum with one or more rolls. For example, that Aid 2d6 could roll 8 points of effect one time, and 7 points of effect the next, but it only adds 12 points to STR (even though the two rolls total 15). The "left over" 3 points from the second roll don't affect the character at all.

The points gained from an Aid fade at the rate of 5 Active Points per Turn (see BR 38).

BARRIER

Type: Defense Power Duration: Instant

Range: 10m x Base Points

Costs END: Yes

Cost: 3 Character Points for a 1m long, 1m

tall, ½m thick barrier with 0 BODY and 0 PD/0 ED; 1 Character Point per +1m of length or height or +½m of thickness; 1 Character Point per +1 BODY; 3 Character Points per +2

points of Resistant Defense

A character with Barrier can create a wall for defensive purposes. Some examples of Barriers include protective screens of energy, raising a wall of "living rock" up from the ground, force domes, and walls of enchanted glass. Barrier costs END to use.

A Barrier starts at 1m long, 1m tall, and ½m thick, with 0 BODY and 0 PD/0 ED, for 3 Character Points. Each +1m of length or height, or each +½m of thickness, costs +1 Character Point. Each +1 BODY for a Barrier costs 1 Character Point; this applies to all sections of the Barrier (for these

purposes, each section is up to 2m x 2m x 2m in size). Each +2 points of defense for a Barrier costs 3 Character Points; these 2 points are Resistant, and must be defined when bought as PD or ED. A character must choose the defense(s) his Barrier provides when he buys it, and cannot change them thereafter.

Barriers are ordinarily transparent to Sight and all other Senses, but a character can make his Barrier opaque to any Sense Group for +10 Character Points. Barriers are immobile once created.

Attacks treat Barriers like real walls (see BR 112). An attack (from either side) must penetrate the Barrier to continue to its target. Compare the BODY damage rolled by the attack to the appropriate defense of the Barrier:

- If the BODY of the attack is equal to or less than the Barrier's appropriate defense, the attack doesn't break through the Barrier and no STUN or BODY gets through at all.
- If the BODY of the attack is greater than the Barrier's appropriate defense, it does BODY damage to the wall. Once the BODY of a Barrier's been reduced to 0, that creates a 2m wide, 2m high, 2m deep hole in the Barrier; the entire Barrier doesn't collapse or vanish. The hole remains in existence from that point forward, and anyone on either side who's close enough can attack through it without the Barrier interfering in any way.

A Barrier acts like a real wall — attacks won't penetrate in either direction until the attack's BODY damage exceeds the Barrier's appropriate defense. This means a character can't effectively shoot through his own Barrier with attacks that do BODY damage unless he wants to break the Wall. Alternately, the GM can allow the character to buy an attack with the Advantage Indirect (+½) so that it bypasses the Barrier.

BLAST

Type: Standard Power/Attack Power

Duration: Instant

Range: 10m x Base Points

Costs END: Yes

Cost: 5 Character Points for 1d6 of Blast

A character with Blast can attack at Range, doing Normal Damage. Examples of Blasts (EBs) include a superhero's force blast, many types of blunt throwing weapons, a wizard's bolt of mystic energy, rubber bullets, or a Galactic Trooper's blaster rifle.

To use Blast, a character states his target and makes an Attack Roll. If he succeeds, he rolls his dice to determine the Normal Damage done (see BR 101).

An Blast can apply against Physical Defense instead of Energy Defense (for example, force beams or thrown chunks of rock), but the character must specify this when he buys the Power.

EXAMPLE POWERS

Strength Booster Pill: Aid STR 4d6, Delayed Return Rate (points fade at the rate of 5 per Hour; +1¾) (66 Active Points); OAF (-1), 1 Charge (-2). Total cost: 16 points.

Blaster Pistol: Blast 8d6 (40 Active Points); OAF (-1), 12 Charges (-1/4). Total cost: 18 points.

Blaster Rifle: Blast 10d6, 2 clips of 30 Charges each (+½) (75 Active Points); OAF (-1), Total cost: 37 points

Fire Bolt: Blast 8d6, Armor Piercing (+½) (50 Active Points); Does No Knockback (-½). Total cost: 40 points.

Lightning Bolt Spell:
Blast 12d6 (60 Active
Points); OAF (wizard's
staff; -1), Gestures
(-¼), Incantations (-¼),
Requires A Magic Skill
Roll (-½). Total cost: 20
points.

Flare Blast: Blast 8d6 (40 Active Points) (total cost: 40 points) plus Sight Group Flash 4d6 (20 Active Points); Linked (-½) (total cost: 13 points). Total cost: 53 points. 46 ■ Character Creation Hero System 6th Edition

EXAMPLE POWERS

Slippery Ice Sheet: Change Environment, -4 to DEX Rolls to move on, Area Of Effect (16m Radius Surface [of the ground]; +1). Total cost: 24 points.

Obscuring Fog Spell: Change Environment, -3 to Sight Group PER Rolls, Area Of Effect (16m Radius; +34) (16 Active Points); OAF (wizard's staff; -1), Gestures (-1/4), Incantations (-1/4), Requires A Magic Skill Roll (-1/2). Total cost: 5 points.

Fearlessness: +30 PRE (30 Active Points): Only To Protect Against Fear-**Based Presence Attacks** (-11/2). Total cost: 12 points.

Reaction-Enhancing Pill: +2 SPD (20 Active Points); OAF (-1), 1 Continuing Charge lasting 1 Hour (-1/4). Total cost: 9 points.

💢 CHANGE ENVIRONMENT

Type: Standard Power **Duration:** Constant

Range: Range (10m x Base Points)

Costs END:

Cost: See Change Environment Combat

Effects Table; the Area Of Effect Advantage is usually applied

A character with Change Environment can cause changes to his environment. The character could, for example, create an intense magnetic field, change the weather, or cause all plants in the area to bloom. A character must specify the effect he can create when buying Change Environment; this cannot be changed thereafter.

To buy Change Environment, a character must first decide what type of effect he can create (such as making an area hotter, changing the weather, or making it gloomy so other people have difficulty seeing). A character must specify the effect he can create when he buys Change Environment, and cannot change it thereafter.

After he decides on an effect, the character must buy the combat effects that represent the penalties or other difficulties created by that effect (see the Change Environment Combat Effects Table). A Change Environment must have at least one combat effect, but can have more if desired.

At its base level, Change Environment only affects a single target. However, characters often buy the Area Of Effect Advantage for it (typically in Radius form) so that it affects an Area.

COMBAT EFFECTS TABLE

Cost Per	
Additional -1	Effect
1	1 meter of any one mode of Movement
2	PER Roll for one Sense
3	PER Roll for one Sense Group
3	Additonal -1 to the Range Modifier
4	Characteristic Roll and all Skill Rolls based on
	same Characteristic
5	Point of damage (player specifies type of
	damage and may, at the GM's option, include
	appropriate Advantages; otherwise Advan-
	tages may be purchased for the damage)
5	Point of Telekinesis STR

💢 CHARACTERISTICS

Type: Standard Power **Duration:** Persistent Range: Self Only Costs END: Varies Cost: Varies

Characters can purchase Characteristics as Powers, with Limitations and Advantages and in Power Frameworks. Examples include a "superspeed drug" that increases a character's DEX for a few minutes, or extra STR only for the purposes of lifting objects. The Characteristic costs the same amount of Character Points described on BR 17-19. If using the Characteristic normally costs END, then the Characteristic bought as a Power also costs END.

💢 CLAIRSENTIENCE 🚥



Type: Standard Power/Sensory Power

Duration: Constant

Range: 10m x Base Points

Costs END: Yes

20 Character Points for a PER Roll Cost:

with one Sense Group. For each additional Sense Group, +10 Character Points. For each x2 Range, +5 Charac-

A character with Clairsentience can use one or more of his Sense Groups (usually Sight) at a distance. Examples of Clairsentience include mystic scrying spells, borescopes used to see through walls and around corners, and closed-circuit television

When a character uses Clairsentience, it is as if he were standing some distance away from his current position, trying to perceive something. He designates a "perception point" from which his Clairsentience works. He can change this perception point from use to use, and can put it anywhere within the range of his Clairsentience, but he cannot move it once he creates it. It lets him perceive in any direction from the perception point just as if he were standing there himself. Calculate the Range Modifier for PER Rolls made via Clairsentience from the perception point, not from where the character actually is.

Clairsentience is not a Targeting Sense and cannot establish Line Of Sight for Mental Powers.

CLINGING

Type: Standard Power **Duration:** Constant Range: Self Only Costs END: No

Cost: 10 Character Points for ability to exert

character's normal STR; +3 Clinging

STR for +1 Character Point.

A character with Clinging may cling to walls and sheer surfaces and move on them as if they were level. Some examples of Clinging include high-tech cling-grips used by climbers or insectbased wall-crawling powers.

Movement along a surface (like running along a wall) is the same as normal ground movement. If an opponent wants to pull a Clinging character from a surface, he must exceed the character's total Clinging STR in a STR Versus STR Contest; otherwise the character remains stuck.

DARKNESS

Type: Standard Power/Attack Power/Sense-

Affecting Power

Duration: Constant

Range: 10m x Base Points

Costs END: Yes

See Darkness Table Cost:

A character with Darkness can create a field which is impervious to one Sense Group (usually the Sight Group). The character must choose this Sense Group when he buys Darkness, and cannot change it thereafter. Some examples of Darkness include smoke grenades, mystic spells of silence, and blinding fields of impenetrable blackness.

DARKNESS TABLE

Sense Group Targeting (Sight) Nontargeting (all others)

Extra Radius Targeting Sense Nontargeting Sense Cost To Fill 1m Radius

5 Character Points 3 Character Points

Cost per +1m Radius +5 Character Points +3 Character Points

To use Darkness, a character makes an Attack Roll against a target Area (DCV 3) to place the Darkness field where he wants it. If the roll succeeds, the character has placed the center point of his Darkness field on the target point; after he does that, he can't move the field.

Darkness makes the covered area impenetrable by the Sense Group it affects — characters using Senses in that group cannot perceive into, out of, or through the Darkness, nor perceive sensory effects generated within the Darkness. A character in a Darkness field who cannot perceive his opponent(s) with a Targeting Sense usually suffers penalties to his DCV and OCV (see BR 90).

DENSITY INCREASE TABLE

Points	Mass (KG)	STR	KB	PD	ED
0	100	+0	-0	+0	+0
4	200	+5	-2m	+1	+1
8	400	+10	-4m	+2	+2
12	800	+15	-6m	+3	+3
16	1,600	+20	-8m	+4	+4
20	3,200	+25	-10m	+5	+5
24	6,400	+30	-12m	+6	+6
28	12,500	+35	-14m	+7	+7
32	25,000	+40	-16m	+8	+8
36	50,000	+45	-18m	+9	+9
40	100,000	+50	-20m	+10	+10
44	200,000	+55	-22m	+11	+11
48	400,000	+60	-24m	+12	+12
52	800,000	+65	-26m	+13	+13
56	1,600,000	+70	-28m	+14	+14
60	3,200,000	+75	-30m	+15	+15

💢 DENSITY INCREASE

Type: Standard Power/Body-Affecting Power

Duration: Constant Range: Self Only Costs END: Yes

Cost: See Density Increase Table

A character with Density Increase ("DI") can increase his density, thereby making himself heavier, stronger, and physically tougher. Some examples of Density Increase include characters whose bodies are made of rock or metal, or a superhero with gravitic powers who can make himself denser. See the Density Increase Table for the effects of buying DI.

(X)

DESOLIDIFICATION



Type: Standard Power/Body-Affecting Power

Duration: Constant Range: Self Only Costs END: Yes

Cost: 40 Character Points

A character with Desolidification can become intangible, allowing him to walk through walls and ignore attacks. Some examples of Desolidification include the intangible body of a ghost and a superhero who can pass through solid objects by synchronizing the "phase vibrations" of his molecules.

A Desolidified character is immune to most physical and energy attacks. Mental Powers, Flashes, and Presence Attacks can still affect him. Additionally, he must define the special effects of a reasonably common group of attacks that can affect him while he's Desolidified. For example, Desolidification defined as "turning to mist" could still be affected by wind and heat attacks; one defined as "mystic intangibility" could still be affected by magic.

While Desolidified, a character cannot touch objects or affect the physical world in any way. His attacks against the physical world have no effect; he cannot even use Mental Powers against solid targets. If a character wants to use a power against a solid target while Desolidified, he must apply the Advantage Affects Physical World (+2) to that power.

(X)

DISPEL

Type: Standard Power/Attack Power

Duration: Instant

Range: 10m x Base Points

Costs END: Yes

Cost: 3 Character Points for 1d6 of Dispel

A character with Dispel can turn off another character's Power. Some examples of Dispel include spells designed to disrupt or "break" other spells, light-based powers which can destroy Darkness fields, or the ability to destroy or ruin gadgets. Each 1d6 of Dispel costs 3 Character Points. The character must specify which Power he can Dispel when he purchases Dispel.

To use Dispel, the character must make an Attack Roll. If successful, he rolls and totals the Dispel dice and subtracts the target's Power Defense (if any). If the remaining total exceeds the Active

EXAMPLE POWERS

Crvstal Ball: Clairsentience (Sight and Hearing Groups), 16x Range (4,800m) (50 Active Points); OAF (-1), Extra Time (5 Minutes to activate; -1). Total cost: 17 points.

Boots Of Spider Climbing: Clinging (normal STR) (10 Active Points); OIF (-1/2). Total cost: 7 points.

Shadow Zone: Darkness to Sight Group 10m radius (50 Active Points). Total cost: 50 points.

Spell Of Silence: Darkness to Hearing Group 10m radius (30 Active Points); OAF (wizard's staff; -1), Gestures (-1/4), Incantations (-1/4), Requires A Magic Skill Roll (-1/2). Total cost: 10 points.

EXAMPLE POWERS

Transform Self To Stone:
Density Increase (25,000 kg mass, +40 STR, +8 PD/ED, -16m KB),
Reduced Endurance (0 END; +½) (60 Active Points). Total cost: 60 points.

Phantasmic Form: Desolidification (affected by magic) (40 Active Points); Extra Time (Full Phase to activate; -1/4). Total cost: 32 points.

Dispel Magic Spell:
Dispel 15d6, any Magic
power or spell one at
a time (+½) (67 Active
Points); OAF (wizard's
staff; -1), Gestures
(-¼), Incantations (-¼),
Requires A Magic Skill
Roll (-½). Total cost: 22
points.

Touch Of Fear: Drain PRE 4d6 (40 Active Points); No Range (-½). Total cost: 27 points.

Weakness Darts: Drain STR 4d6 (40 Active Points); OAF (-1), 4 Charges (-1). Total cost: 13 points. Point total of the target Power, the target Power is Dispelled: it stops working. If the victim of the Dispel wants to restart the Power, he can, but he must start from scratch — he must perform any preparations again. Obviously, Dispel is most effective against Powers which are difficult to turn on or take a long time to activate (like many Fantasy spells) or against objects (which must be repaired or rebuilt). Dispel is all-or-nothing: it either completely turns off a Power or it has no effect.

To create a Dispel that can affect more than one type of Power at once, apply the *Expanded Effect* and/or *Variable Effect* Advantages (BR 37).

🂢 DRAIN

Type: Adjustment Power/Attack Power

Duration: Instant

Range: 10m x Base Points

Costs END: Yes

Cost: 10 Character Points for 1d6 of Drain

A character with Drain can temporarily lower the value of one of an opponent's Characteristics or Powers. The character must specify which Power or Characteristic he can Drain when he purchases Drain.

To use Drain, a character must make an Attack Roll. If successful, he rolls and totals the Drain dice, then subtracts the target's Power Defense (if any). The total remaining is the number of Active Points lost from the affected Power or Characteristic.

Drained Character Points return at the rate of 5 Active Points per Turn (see BR 38).

Suppress

As an option for Drain, GMs can allow characters to buy a slightly different form of the Power known as Suppress. Suppress is Drain with the Limitation Costs Endurance (to maintain; -½). This means the character has to continue to pay END every Phase to keep the Suppressed Characteristic or Power at its Suppressed level (doing this is an Action that takes no time). Some examples of Suppress include a mystic spell that interferes with a character's ability to move, or a neuro-energy field that inhibits the use of all mutant powers.

Suppress remains in effect as long as the attacker pays END — it doesn't fade at the usual rate of 5 Character Points per Turn. When the character stops paying END, all points that have been Suppressed immediately "return" to the affected character. If a power is completely Suppressed (it has no Active Points left), then the power has been "turned off"; the victim has to restart it when the Suppress is removed.

X ENHANCED SENSES

Type: Special Power/Sensory Power

Duration: Persistent
Range: Self Only
Costs END: No

Cost: Varies (see text)

These Sensory Powers allow a character to sense things beyond the capacity of normal human Senses. Characters may buy several Enhanced Senses to reflect a wide array of sensory abilities.

HERO System organizes senses into six Sense Groups: Hearing; Mental; Radio; Sight; Smell/ Taste; and Touch. All Enhanced Senses fall into one of these Sense Groups, though one, Detect, has no set Group (it falls into whichever one you define it as belonging to when you buy the power). Additionally, there are Sense Modifiers which you can buy for any Sense or Sense Group.

See BR 90 for more information about Senses in *HERO System*.

Hearing Sense Group

In addition to Normal Hearing, which every character has for free, the Hearing Group includes:

Active Sonar: A character with Active Sonar can sense nearby objects by emitting high-frequency sound which bounces off those objects and returns to him. Active Sonar cannot perceive fine detail (such as colors, print on paper, or fine textures). Ultrasonic Hearing or Active Sonar can detect the use of Active Sonar.

Active Sonar is a Targeting Sense. It can only perceive objects in front of the character.

Cost: 15 Character Points

Enhanced Hearing: The character can hear better than normal.

Cost: +1 to Hearing Group PER Rolls for 2 Character Points

Ultrasonic Hearing: The character can perceive very high and very low frequency sounds, such as dog whistles or Active Sonar.

Cost: 3 Character Points

Mental Sense Group

Mental Awareness: The character can perceive the use of Mental Powers within his Line Of Sight. He can perceive the user and target of a Mental Power, but not the type of Mental Power (that requires Discriminatory).

Cost: 5 Character Points

Radio Sense Group

All Radio Sense Group Senses except for Radar have a 360 Degree arc of perception — a character can use them to perceive radio signals coming from any direction.

Enhanced Radio: The character can perceive radio signals better than normal.

Cost: +1 to Radio Group PER Rolls for 2 Character Points

Radar: A character with Radar can sense nearby objects by emitting radio waves which bounce off those objects and return to him. Radar cannot perceive fine detail (such as colors, print on paper, or fine textures). HRRP or Radar can detect the use of Radar.

Cost: 15 Character Points

Radio Perception/Transmission: The character can perceive and transmit local AM, FM, and policeband radio signals.

Cost: 10 Character Points

High Range Radio Perception ("HRRP"): The character can perceive and transmit along the entire broadcast spectrum, from radio to television to cellular telephone transmissions. Characters with HRRP may locate a specific frequency or channel by making an INT Roll.

Cost: 12 Character Points

Sight Sense Group

The Sight Group senses are the ones most commonly used by humans and most other characters. Normal Sight is the only Targeting Sense humans naturally possess. In addition to Normal Sight, which every character has for free, the Sight Group includes:

Enhanced Sight: The character can see better than normal.

Cost: +1 to Sight Group PER Rolls for 2 Character Points

Infrared Vision: The character can see heat patterns and traces, but can only perceive the outlines of people and objects (unless there is a source of infrared light available). Cold objects are perceived as "dark," while hot objects may be blindingly "bright."

Cost: 5 Character Points

Miscroscopic Vision: The character can see objects in quantities so small Normal Sight cannot perceive them. Microscopic Vision allows a character to see objects at 10x magnification. A character can buy it multiple times, increasing the magnification by 10x for each +5 Character Points (x100 for +5 points, x1,000 for +10 points, and so forth).

Cost: 5 Character Points per level of magnification for the Sight Group

Nightvision: The character can see in total darkness (not including the Power Darkness, but including some forms of Change Environment which obscure vision) as though it were normal daylight.

Cost: 5 Character Points

Ultraviolet Vision: The character can see ultraviolet (UV) light. He perceives as well at night as he can during the day, provided there is a source of UV light such as the moon or stars.

Cost: 5 Character Points

X-Ray Vision: The character can make normal PER Rolls through materials which block ordinary sight (such as walls). However, he cannot perceive through force-fields, lead, or gold.

Cost: 15 Character Points

Smell/Taste Sense Group

In addition to Normal Smell and Normal Taste, which every character has for free, the Smell/ Taste Group includes:

Tracking Smell: The character can use his sense of smell to identify and track a person or object if the character makes a PER Roll. Modifiers for time and circumstances can affect the PER Roll tremendously.

Cost: 10 Character Points

Touch Group

The Touch Group includes Normal Touch. No Enhanced Senses belong to it, but characters can buy Sense Modifiers for Normal Touch if they wish.

Detect

Detect allows the character to perceive whatever he defines as its subject — Detect Gold, Detect Minds, Detect Aliens, whatever he can think of and the GM allows. The basic cost of a Detect depends upon how broad a category of things the Power can detect (see accompanying table).

A basic Detect requires a Half Phase to use and has no Range. The PER Roll with the Detect can be increased by +1 for every +1 Character Point. Characters may apply Sense Modifiers like Sense or Discriminatory to make a Detect better or easier to use.

If the character makes a PER Roll, a Detect provides two basic types of information. The first is that the object or phenomenon exists, or does not exist, at the character's current location. Second, it tells the character what the perceived object or phenomena's "intensity" is.

When a character buys a Detect, he must assign it to one of the Sense Groups described above. It gains all the benefits of that Sense Group (it functions as a Targeting Sense if that group does, it has the same Range as that Sense Group does), but is affected by Sense-Affecting Powers used versus that group. A character may define his Detect as belonging to "no Sense Group," but then he must buy Sense Modifiers like Range and Targeting for it individually, making it quite expensive.

DETECT TABLE

Cost Detect Category

- 3 A single thing (an uncommon object or phenomena, one which has little or no effect on combat; examples include Necromantic Magic, Denebians, or Gold).
- 5 A class of things (a common object or phenomena, or any object or phenomena which significantly affects combat; examples include Magic, Aliens, Metals, or Minds)
- A large class of things (very common or abstract objects or phenomena; examples include Life Energy, Physical Objects, or Enemies)
- +5 Each extra thing or class of things

Sense Modifiers

Characters can apply Sense Modifiers to any Sense or Sense Group, as appropriate.

Enhanced Perception: The character has better perception than normal.

Cost: +1 to PER Roll for all Sense Groups for 3 Character Points

Discriminatory: Discriminatory allows a Sense to perceive a greater range of information about an object or phenomena. A Sense with Discriminatory can identify, distinguish, and analyze an object if the character makes a PER Roll. Normal humans have this Sense Modifier for Normal Sight and

EXAMPLE POWERS

Thermovision Goggles: Infrared Vision (5 Active Points); OAF (-1). Total cost: 2 points.

Detect Magic Spell:
Detect Magic (INT Roll +3) (Sight Group), Discriminatory (13 Active Points); OAF (wizard's staff; -1). Total cost: 6 points.

Glue Grenade: Entangle 4d6, 4 PD/4 ED, Area Of Effect (8m Radius Explosion; +½) (50 Active Points); OAF (-1), Range Based On STR (-½), 6 Charges (-¾). Total cost: 17 points.

Spell Of Paralysis: Entangle 4d6,4 PD/4 ED, Takes No Damage From Attacks (+½) (60 Active Points); OAF (wizard's staff; -1), Gestures (-¼), Incantations (-¼), Requires A Magic Skill Roll (-½). Total cost: 20 points.

Ice Bonds: Entangle 6d6, 6 PD/6 ED (60 Active Points); Vulnerable (takes 2x damage from Fire attacks; -1). Total cost: 30 points.

Astral Portal: Extra-Dimensional Movement (one location in the Astral Plane), Increased Weight (800 kg) (35 Active Points). Total cost: 35 points. Normal Hearing automatically, but not for other Senses.

Cost: 5 Character Points for a single Sense; 10 Character Points for an entire Sense Group.

Increased Arc Of Perception: Most Senses function in a 120-degree arc in front of the user. This Sense Modifier allows them to function in a 360-degree arc. A Sense with 360-Degree Perception operates all around the character, making it much more difficult to surprise him.

Cost: 5 Character Points for a single Sense; 10 Character Points for a single Sense Group; 25 Character Points for all of the character's Sense Groups at once.

Range: A nonranged Sense (such as Touch or Detect) with this Sense Modifier can perceive at Range in a 120-degree arc with the usual Range Modifier (just like, for example, Normal Sight).

Cost: 5 Character Points for a single Sense; 10 Character Points for a single Sense Group.

Sense: A Detect (or other Enhanced Senses, at the GM's option) may be turned into a Sense for 2 Character Points. Characters can use a Sense without a Half Phase Action; it can be set off by contact at any time.

Cost: 2 Character Points.

Targeting Sense: A Nontargeting Sense (such as Normal Hearing) with this Sense Modifier can be used as a Targeting Sense to locate targets in combat. See BR 90.

Cost: 10 Character Points for a single Sense; 20 Character Points for one Sense Group.

Telescopic: A Sense with this Sense Modifier works more accurately over longer distances than an ordinary Sense — it provides PER Roll bonuses that only counteract the Range Modifier (BR 96).

Cost: 3 Character Points for +2 PER, only to offset the Range Modifier with a single Sense Group.

(X) ENTANGLE

Type: Standard Power/Attack Power

Duration: Instant

Range: 10m x Base Points

Costs END: Yes

Cost: 10 Character Points for 1d6 BODY, 1

PD/1 ED of Entangle

A character with Entangle can restrain, immobilize, or paralyze another character. Some examples of Entangles include ice bonds, handcuffs, glue bombs, paralytic touch, and gravity manipulation.

To use Entangle, a character must make an Attack Roll. If successful, he rolls his Entangle dice and counts the Normal Damage BODY. The BODY of the Entangle is the BODY rolled; the Entangle has 1 PD and 1 ED (Resistant) for each 1d6 of Entangle. When a character is Entangled, his arms and legs are restrained, giving him a DCV of 0. An Entangle completely immobilizes a character, making it impossible for him to move.

To escape an Entangle, an Entangled character must either do sufficient BODY damage to exceed the Entangle's DEF and destroy its BODY, use a Power which allows him to overcome the Entangle's effects (such as Desolidification or Teleportation), or find some other appropriate method of escape based on the special effect of the Entangle (like using Contortionist). No Attack Roll is necessary for an Entangled character to hit or do damage to the Entangle restraining him. When the Entangle's BODY is reduced to 0, he is free.

Characters with abilities that cause BODY damage and are innate or bought through Inaccessible Foci can use those powers to try to break free. Characters with abilities bought through Accessible Foci normally cannot use those powers to break free from an Entangle.

If an Entangled character is attacked, the Entangle takes damage from the attack first. After the attack does damage equal to the Entangle's defense + BODY, the Entangle is destroyed and the Entangled character takes the remaining damage (if any) normally. Attacks which do not cause BODY damage (such as most NNDs or Drains) are not affected by an Entangle in this way; the damage injures the Entangled character directly.

Characters other than the Entangled character can try to attack and damage the Entangle without hurting the person trapped inside it. They must make their Attack Roll at a -3 OCV penalty. If they succeed, they damage the Entangle but not the victim; if they fail, they may attack the Entangle normally (see above), or just miss altogether. For a +½ Advantage, *Takes No Damage From Attacks*, a character may create an Entangle that's normally "transparent" to damage — attacks against the victim don't hurt the Entangle at all, just the victim. The only way to damage the Entangle from outside it is to target it specifically at -3 OCV, as described above.

Type: Movement Power

Duration: Constant Range: Self Only Costs END: Yes

Cost: See Extra-Dimensional Movement

Table

A character with this Movement Power can travel from one dimension to another, or travel through time. Some examples of Extra-Dimensional Movement include wizards who can open gates to other planes, starships capable of breaching dimensional barriers, and time travel machines. The cost of Extra-Dimensional Movement depends on how many different dimensions a character can travel to, as indicated on the accompanying table. Using Extra-Dimensional Movement takes a Full Phase.

EXTRA-DIMENSIONAL MOVEMENT TABLE

04	F#+
Cost	Effect
20	Travel to a single location in a single dimension
25	Travel to any location in a single dimension
30	Travel to any location in a related group of dimensions
40	Travel to any location in any dimension
	Time Travel
40	Travel to a single point in time (past or future)
50	Travel to a related group of points in time (e.g., any date in the past)
60	Travel to any point in time
	Weight Carried
+0	Character himself, plus clothing, personal
	equipment, and Foci (100 kg)
+5	x2 weight (200 kg)
+10	x4 weight (400 kg)
and s	o on (+5 points per x2 weight)

EXTRA LIMBS

Type: Special Power/Body-Affecting Power

Duration: Persistent Range: Self Only Costs END: Yes

Cost: 5 Character Points to have any number

of Extra Limbs

A character with Extra Limbs has one or more usable extra limbs. Some examples of Extra Limbs include a prehensile tail, extra arms, or a group of tentacles. For 5 Character Points, the character can have as many Extra Limbs as he wants, be it 1 or 100. Extra Limbs provide no OCV bonus, and don't allow a character to make any extra attacks, but characters can use them to perform maneuvers not possible to bipedal humans (like holding someone with both hands and then punching him, or hanging from the ceiling by a tail).

🏋 FASTER-THAN-LIGHT (FTL)

Type: Movement Power

Duration: Constant Range: Self Only Costs END: No

Cost: See FTL Table

A character with FTL Travel can travel as fast as, or faster than, light when in space (but never in an atmosphere). Some examples of FTL Travel include a starship's hyperdrive or a character who can transform himself into pure light.

FTL TABLE

Points	Velocity	Approximation
10	1 Light-Year/year	The speed of light
12	2 Light-Years/year	
14	4 Light-Years/year	1 LY/season
16	8 Light-Years/year	
18	16 Light-Years/year	1 LY/month
20	32 Light-Years/year	
22	64 Light-Years/year	1 LY/week
24	128 Light-Years/year	
26	250 Light-Years/year	
28	500 Light-Years/year	1 LY/day
30	1,000 Light-Years/year	
32	2,000 Light-Years/year	
34	4,000 Light-Years/year	
36	8,000 Light-Years/year	1 LY/hour
and so fo	orth	

💢 FLASH

Type: Standard Power/Attack Power/Sense-

Affecting Power

Duration: Instant

Range: 10m x Base Points

Costs END: Yes

Cost: See Flash Table

A character with Flash can temporarily disable or "blind" one of an opponent's Sense Groups — typically his Sight Group. The character must choose this Sense Group when he buys Flash, and cannot change it thereafter. The cost of the power depends on whether the Sense Group the Flash affects is a Targeting or Nontargeting Sense Group. Some examples of Flash include blinding bursts of light, deafening shrieks of sound, pepper spray, or poking someone in the eyes.

To use Flash, a character must make an Attack Roll. If successful, he rolls the Flash dice and counts the Normal Damage BODY. The total number of BODY rolled, minus the target's Flash Defense (if any), is the number of Segments (beginning in the Segment in which the character uses the attack) which the target's Sense(s) is (are) disabled. A Flashed character who cannot perceive his opponent(s) with a Targeting Sense suffers penalties to his DCV and OCV (see BR 90).

FLASH TABLE

Sense Group	Cost per 1d6
Targeting (Sight)	5 Character Points
Nontargeting (all others)	3 Character Points

EXAMPLE POWERS

Light Blast: Sight Group Flash 10d6 (50 Active Points). Total cost: 50 points.

Screamer Grenade: **Hearing Group Flash** 10d6, Area Of Effect (20m Radius Explosion; +1/2) (45 Active Points); OAF (-1), Range Based On STR (-1/4), 6 Charges (-3/4). Total cost: 15 points.

Photosensitive Goggles: Sight Group Flash Defense (12 points) (12 Active Points); OAF (-1). Total cost: 6 points.

Wizard's Flight Spell: Flight 24m, x4 Noncombat (29 Active Points); OAF Expendable (feather from a griffin's wing; -1¼), Gestures (-1/4), Incantations (-1/4), Requires A Magic Skill Roll (-1/2). Total cost: 9 points.

Wings: Flight 20m (20 Active Points); Restrainable (character cannot use Flight if Grabbed or Entangled; -1/2). Total cost: 13 points.

52 - Character Creation Hero System 6th Edition

HEALING EXAMPLE

Hemdring suffers a wound in combat that does 21 STUN, 7 BODY. Friar Hengist uses his Spell Of Curing (Healing 4d6) to heal the injury. He rolls 15 STUN, 4 BODY on his Healing dice, so now Hemdring is only down 6 STUN, 3 BODY. Father Geoffrey decides to apply his own Spell Of Curing to Hemdring's wound. He rolls 17 STUN, 5 BODY. His Healing only helps Hemdring to the extent that it exceeds the first Healing — 2 STUN, 1 BODY. So, Hemdring still has a total of 4 STUN, 2 BODY damage. In a day, both Friar Hengist and Father Geoffrey can try their Healing spells on Hemdring's wound again.

🏋 FLASH DEFENSE

Type: Special Power/Defense Power

Duration: Persistent Range: Self Only Costs END:

1 Character Point for 1 point of Flash Cost:

Defense to protect a single Sense

Group

A character with Flash Defense suffers less effect from Flashes. Examples include sunglasses or earplugs. Each point of Flash Defense reduces the length of a Flash attack by 1 Segment. The character must choose which Sense Group his Flash Defense protects when he buys the Power, and cannot change it thereafter.

💢 FLIGHT

Type: Movement Power

Duration: Constant Range: Self Only Costs END: Yes

Cost: 1 Character Point for every 1m of

A character with Flight can fly through the air. Some examples of Flight include wings, jetpacks, boot rockets, and planes. With Flight, the character can move, hover in place, gain altitude, and so forth.



💢 GROWTH

Type: Size Power/Body-Affecting Power

Duration: Constant Range: Self Only Costs END: Yes

Cost: See Growth Table

A character with this Size Power can increase his size, making himself taller, heavier, stronger, and tougher. The accompanying table summarizes the effects of Growth; see the Size Templates on BR 85 for more information. A character using Growth may have trouble fitting into cars or buildings.

🏋 HAND-TO-HAND ATTACK

Type: Standard Power/Attack Power

Duration: Instant Range: No Range **Costs END:** Yes

Cost: +1d6 Hand-To-Hand Combat damage

for 5 Active Points with a mandatory

-1/4 Limitation

A character with Hand-To-Hand Attack (HA) does increased damage in HTH combat. Some examples of HA include clubs, especially powerful (or mystically enhanced) punches, or energized gauntlets which improve a character's punch.

Each die of HA adds directly to a character's dice of Normal Damage from his STR (see BR 18). To buy an HA, a character spends 5 Active Points per 1d6, and applies any Advantages to derive an Active Point total. He then applies a mandatory -1/4 Limitation, *Hand-To-Hand Attack* (plus any other Limitations taken for the Power) to derive a Real Cost. This Limitation signifies that the HA damage only works if it adds to a character's damage dice based on STR. It cannot function on its own, does not add to any other attacks, and does not add to a character's STR in any other way.

(X) HEALING

Type: Adjustment Power

Duration: Instant Range: No Range **Costs END:**

Cost: 10 Character Points for 1d6 of Healing

A character with Healing can heal the injuries suffered by himself or another character. Examples of Healing include a wizard's spell which heals damage from sword-blows or a werewolf's ability to regenerate damage.

To use Healing, roll the dice and count the STUN and BODY rolled. The character to whom Healing was applied regains that much BODY and STUN. However, Healing can only restore BODY

GROWTH TABLE

Cost	Category	Height	Width	Mass (KG)	STR	CON	PRE	Defs	BODY	STUN	Reach	KB
25	Large	Up to 4m	Up to 2m	101-800	+15	+5	+5	+3	+3	+6	+1m	-6m
50	Enormous	5-8m	3-4m	801-6,400	+30	+10	+10	+6	+6	+12	+3m	-12m
90	Huge*	9-16m	5-8m	6401-50,000	+45	+15	+15	+9	+9	+18	+7m	-18m
120	Gigantic	17-32m	9-16m	50,001-400,000	+60	+20	+20	+12	+12	+24	+15m	-24m
150	Gargantuan	33-64m	17-32m	400,001-3.2mil	+75	+25	+25	+15	+15	+30	+31m	-30m
215	Colossal	65-125m	33-64m	3.3-25.6mil	+90	+30	+30	+18	+18	+36	+63m	-36m
and so on												

^{*:} Beginning at the Huge level of Growth, the character's hands and feet become large enough to qualify as Area Of Effect attacks; see the Size Templates on BR 84 for details.

Each level of Growth imposes upon the character a Physical Complication that makes him easier to hit and to perceive (+2 OCV to hit and +2 to PER Rolls to perceive for each doubling of height); see the Size Templates on BR 84 for details.

and STUN lost to an injury; it can't give a character "extra" STUN or BODY beyond that, no matter how high the roll is.

Healing can only be applied to a given injury or wound once per day. If a second character tries to apply Healing to the same wound, he must exceed the amount rolled by the first application to have any effect, and the second application of Healing only affects the subject to the extent it exceeds the first use.

(X) IMAGES

Type: Standard Power/Attack Power/Sense-

Affecting Power

Duration: Constant

Range: 10m x Base Points

Costs END: Yes

Cost: See Images Table

A character with Images can create images which other characters can perceive with their appropriate Sense Group (usually the Sight Sense Group). Some examples of Images include holograms and spells of illusion. When a character purchases Images, he pays for two things: the Sense Group the Images can affect; and, if desired, penalties to onlookers' PER Rolls (making it harder to discover the Images aren't real).

At its base level, Images can only create an Image no larger than one cubic meter. However, characters usually buy the Area Of Effect (Radius) Advantage (BR 63) for Images so they can create large illusions and similar effects. An Image that has Area Of Effect doesn't have to fill the entire space available; it can fill however much of its maximum space its creator wants it to.

IMAGES SUMMARY TABLE

Cost	Sense Group
10	Targeting
5	Nontargeting
Cost	Extra Senses
+10	Targeting Sense Group
+5	Targeting Sense (single)
+5	Nontargeting Sense Group
+3	Nartargeting Sense (single)
Cost	Decreased PER Roll
3	-1 to target's PER Rolls

Characters often apply the Area Of Effect (Radius) Advantage to make large Images.

PERCEPTION MODIFIERS TABLE

PER Roll Bonus Image +0 Very Simple Image: an unmoving object; a single odor or musical note +2 Simple Image: a ball rolling, a simple melody +4 Complex Image: a man walking, a conversation, the smells of a hamburger +6 Multiple Complex Images: a football team in action, an orchestral symphony, the smells of Thanksgiving dinner

To project an Image, the character decides what Image to produce, where to produce it, and what actions (if any) the Image performs. He makes an Attack Roll (against DCV 3) to place the center of the Image in the target Area. If he succeeds, all characters with Line Of Sight notice the Image and may make a PER Roll (with the modifiers listed on the Images Table and Perception Modifiers Table). The more complex the Image, the easier it is to recognize as a fake.

If an observer misses his modified PER Roll, he believes the Image is real. If an observer makes his modified PER Roll, he perceives the Image but knows it's not real.

Images cannot cause any physical effects, are intangible (unless they affect the Touch Sense Group), and can never cause damage or hold objects off the ground.



EXAMPLE POWERS

Stealth Suit: Invisibility to Sight Group, Reduced Endurance (0 END; +½) (30 Active Points); IIF (-1/4). Total cost: 24 points.

Questionite Claws: HKA 2d6 (up to 4d6 with STR), Armor Piercing (+1/4), Reduced Endurance (0 END; +1/2) (52 Active Points); OIF (-1/2). Total cost: 35 points.

Laser Pistol: RKA 2d6, Armor Piercing (+1/4) (37 Active Points); OAF (-1), Does No Knockback (-1/4), 12 Charges (-1/4). Total cost: 15 points.

Rain Of Knives Spell: RKA 1d6, Area Of Effect (16m Radius: +34) (26 Active Points); OAF (wizard's athame; -1), Gestures (-1/4), Incantations (-1/4), Requires A Magic Skill Roll (-1/2). Total cost: 9 points.

Spring-Boots: Leaping +30m (15 Active Points); OIF (-1/2). Total cost: 10 points.

Gas Mask: Life Support (Self-Contained Breathing) (10 Active Points); OAF (-1). Total cost: 5 points.

(X) INVISIBILITY

Type: Standard Power/Sense-Affecting

Power **Duration:** Constant Range: Self Only Costs END: Yes

Cost: See Invisibility Table

A character with Invisibility can become invisible to one Sense Group (usually the Sight Sense Group). Some examples of Invisilibity include a "stealth plane" that's Invisible to radar or a magic ring that lets the wearer fade from sight.

An Invisible character has a "fringe" around himself. Others may perceive the fringe with a normal PER Roll at a range of 2m or less. The character can pay +10 Character Points to have no fringe.

In combat, Invisibility often makes the character harder to hit, and can make it much easier for him to obtain bonuses for Surprise attacks (see BR 95). However, Invisibility does not automatically make a character's attacks or other Powers Invisible as well (that requires the Advantage Invisible Power Effects; see BR 65).

INVISIBILITY SUMMARY TABLE

Sense Group Cost

20 Character Points **Targeting** 10 Character Points Nontargeting Modifiers Cost

No Fringe +10 Character Points

KILLING ATTACK

Type: Standard Power/Attack Power

Duration: Instant

Range: Choose Standard Range or No Range

(see text)

Costs END: Yes

Cost: 15 Character Points for every 1d6 Kill-

ing Attack, either HTH or Ranged (see

text)

A character with Killing Attack ("KA") can make an attack that causes Killing Damage (see BR 101).

Each 1d6 of Killing Attack costs 15 Character Points (adding a single point of Killing Damage to a KA costs 5 points; adding a half die costs 10 points). When a character purchases a die of Killing Attack, he must define it as working in HTH Combat (an "HKA") or Ranged Combat (an "RKA"). Some examples of HKA include claws, fangs, bladed weapons such as knives, and laser swords. Some examples of RKA include bullets, arrows, lasers, flamethrowers, and throwing knives. A character must define his KA as Physical or energy damage (i.e., whether it works against Resistant PD or Resistant ED) when he buys it, and cannot change this thereafter. Killing Attack costs END to use.

An RKA has a Range of 10m x Base Points and is subject to other standard rules for Ranged attacks. An HKA only works in HTH Combat, but the character may add +1d6 to his HKA for every 15 points of STR used with it. He must pay END for the STR used to improve his HKA, at the standard

To use a KA, a character chooses a target and makes an Attack Roll. If he succeeds, he rolls his KA dice. The total on the dice is the BODY damage done. Then he rolls another 1/2d6. He multiplies the BODY by that number — the STUN Multiplier to determine the amount of STUN done.

KNOCKBACK RESISTANCE

Type: Special Power/Defense Power

Duration: Persistent Range: Self Only Costs END: No

Cost: 1 Character Point for every -1m of

Knockback

A character with Knockback Resistance reduces the Knockback he takes from attacks. Each -1m of Knockback Resistance costs 2 Character Points, and reduces both the meters traveled and the amount of damage done by Knockback (see BR 103).

💢 LEAPING

Type: Movement Power

Duration: Constant Range: Self Only Costs END:

1 Character Point for every +2m Leap

A character with Leaping can leap great distances. Examples of Leaping include characters with super-strong leg muscles, a martial artist's phenomenal leaping ability, or spring-boots.

Purchased meters of Leaping add to a character's standard 4m of Leaping. In combat, leaps are identical to Flight, except the character must indicate the target point for his leap when he begins his leap, and he cannot change direction in mid-leap.

LIFE SUPPORT

Type: Standard Power **Duration:** Persistent Range: Self Only

Costs END: No

Cost: See Life Support Table

A character with Life Support can operate in unfriendly or deadly environments without harm, and/or needs reduced resources to maintain his health and life. Examples of Life Support include gas masks, SCUBA gear, elixirs of eternal youth, and taking tiny doses of a poison to build up an immunity to its effects. The Life Support Table shows the Character Point cost for various types of Life Support.

A character with a Safe Environment Life Support does not take damage from that type of environmental condition, or from a Change Environment which creates that condition. However, he still takes damage from attacks with that special effect, due to the sudden system shock.



Type: Special Power **Duration:** Persistent Range: Self Only Costs END: No

purchasing others.

Cost: 5 Character Points per 1d6 of Luck

This Power represents a quality of fate which helps events turn out in a character's favor. The GM indicates when a character with Luck should make a Luck Roll. Each "6" rolled on the Luck dice counts as 1 point of Luck. The GM then decides what (if any) lucky event happens to a character. The more points of Luck the character rolled, the luckier he should be. One point of Luck means something minor but helpful (like finding a previously-overlooked clue); three or more points of Luck could lead to incredible coincidences and nigh-miraculous defiance of probability.

💢 MENTAL BLAST

Type: Mental Power/Attack Power

Duration: Instant Range: Line Of Sight

Costs END: Yes

10 Character Points for 1d6 of Mental Cost:

A character with Mental Blast can directly attack another character's mind to cause STUN damage. Some examples of Mental Blast include pain infliction, induced sleepiness or euphoria, or harmful "mental feedback."

To use Mental Blast, the character makes an MCV Attack Roll. If successful, he rolls his Mental Blast dice. The target subtracts his Mental Defense (if any) and takes the remaining damage as STUN. Mental Blasts only do STUN damage, have no effect on inanimate objects, and do no Knockback.

(X) MENTAL DEFENSE

Type: Special Power/Defense Power

Duration: Persistent Range: Self Only Costs END:

Cost: 1 Character Point for 1 point of Mental

Defense

A character with Mental Defense is resistant to mental attacks — he can withstand some of the effects of Mental Powers (such as Mental Blast and Mind Control). Some examples of Mental Defense include psionic shields or extremely strong willpower.

Each point of Mental Defense is subtracted from the total rolled on the Effect Roll for Mental Powers before those Powers are applied to the character.

LIFE SUPPORT TABLE

Cost Breathe Underwater: The character can breathe normally underwater. 10 Self-Contained Breathing: The character's breathing is self-contained (he doesn't need to breathe at all). 3 Diminished Eating: The character does not have to eat or drink. 3 Diminished Sleep: The character does not have to sleep. 1-2 Safe Environment: The character is safe in the following environments: Cost 2. Character is safe in Low Pressure/Vacuum Character is safe in High Pressure Character is safe in High Radiation Character is safe in Intense Cold 2. Character is safe in Intense Heat Longevity: All characters have a base lifespan of 100 years. For every point of Longevity, double that lifespan 1-5 (200 years, 400 years, and so on). For 5 points, a character is Immortal. 1,5 Immunity: The character is immune to the effects of a particular drug, poison, disease, or similar substance. For 1 point, he's immune to any one poison, venom, gas, biowarfare agent, or the like. For 5 points, he's immune to all substances in one of the following categories: terrestrial diseases and biowarfare agents; terrestrial poisons and chemical warfare agents.

A character can buy whichever forms of Life Support he wants; he does not have to purchase some as a condition for

56 ■ Character Creation Hero System 6th Edition

EXAMPLE POWERS

Mind-Blast: Mental Blast 6d6 (60 Active Points); Perceivable (attack appears as a greenish beam of energy lancing out from the character's forehead; -1/4). Total cost: 48 points.

Psi-Shield Helmet: Mental Defense (10 points) (10 Active Points); OIF (-½). Total cost: 7 points.

Mindscapes: Mental Illusions 12d6, Reduced Endurance (0 END; +½). Total cost: 90 points.

Cupid's Dart: Mind Control 12d6 (60 Active Points); OAF (-1), Only To Control/Inflict Love (-1). Total cost: 20 points.

Charm Others Spell: Mind Control 10d6 (50 Active Points); OAF (wizard's staff; -1), Gestures (-¼), Incantations (-¼), Requires A Magic Skill Roll (-½). Total cost: 17 points.

(X) MENTAL ILLUSIONS

Type: Mental Power/Attack Power

Duration: Instant **Range:** Line Of Sight

Costs END: Yes

Cost: 5 Character Points for 1d6 Mental Illu-

sions

A character with this Mental Power can project illusions directly into an opponent's mind. Some examples of Mental Illusions include psionic illusion powers and hallucination-inducing drugs.

To use Mental Illusions, the character makes an MCV Attack Roll. If successful, he defines the illusion he wants the target to perceive, and the GM determines what level of effect he needs on the Mental Illusions Effects Table to create that illusion. The character then makes a standard Effect Roll (BR 39), subtracts the target's Mental Defense (if any), and compares the result to the Mental Illusions Effects Table. If the Effect Roll is not sufficient to reach the desired level, the attack has no effect, but it does alert the target. If the Effect Roll is high enough to achieve the desired effect, the illusion is established in the target's mind; the target won't know he's experiencing an illusion until he succeeds with a Breakout Roll.

On the target's first Phase after a Mental Illusion is established, he may attempt to see through or "disbelieve" the illusion by making a Breakout Roll (BR 39). The target remains under the influence of the illusion (at the given level) until he succeeds with a Breakout Roll — but since he gets a Breakout Roll on his first Phase after being affected, he always gets one attempt to shake off the Illusion's effects before he can take any actions based on it.

The target of a Mental Illusion receives a chance to make another Breakout Roll (with a bonus to the roll) if the illusion performs in a way which does not meet his expectations (for example, if an illusory loved one does not recognize him). At the GM's discretion, he receives additional bonuses to his roll if other persons try to "snap him out of it."

MENTAL ILLUSIONS EFFECTS TABLE

Total rolled on dice minus

Mental Defense is: Effect

Greater than EGO

EGO + 10

EGO + 20

EGO + 30

Cosmetic changes to setting

Major changes to setting

Completely alters setting

Character no longer interacts with real environment

Modifiers (can be applied at any level)

-10 Illusion matches target's
Psychological Complications
+10 Illusion contradicts target's
Psychological Complications

MIND CONTROL EFFECTS TABLE

Total rolled on dice minus Mental Defense: Effect Greater than EGO Target will perform actions he is inclined to perform anyway EGO +10 Target will perform actions he wouldn't mind doing EGO +20 Target will perform actions he is normally against doing EGO +30 Target will perform actions he is violently opposed to doing Modifiers (can be applied at any level) Order is worded in an exceptionally convincing manner +5 Order is poorly conceived or contradictory -10 Order matches target's **Psychological Complications** +10 Order contradicts target's **Psychological Complications** +10Target will not remember actions

Target will remember actions and

think they were natural

X MIND CONTROL

+20

Type: Mental Power/Attack Power

Duration: Instant
Range: Line Of Sight

Costs END: Yes
Cost: 5 Character Points for 1d6 Mind Con-

trol

A character with this Mental Power can take control of another character's mind, and thus of his actions. Examples of Mind Control include psionic domination powers, some forms of brainwashing, and hypnosis.

To use Mind Control, the character makes an MCV Attack Roll. If successful, he gives the target an order (the character must have some way to communicate the order to his target, such as his voice or Telepathy; otherwise, he cannot establish Mind Control). The GM determines what level of effect the character needs on the Mind Control Effects Table to establish that control, based on how agreeable the target is to the command. The character then makes a standard Effect Roll (BR 39), subtracts the target's Mental Defense (if any), and compares the result to the Mind Control Effects Table. If the Effect Roll is insufficient to reach the desired level, the attack has no effect, but it does alert the target. If the Effect Roll is sufficient to achieve the desired effect, the character establishes control over the target's mind; the target will not be aware that he is experiencing Mind Control until he succeeds with a Breakout Roll.

On the target's first Phase after Mind Control is established, he may attempt to break free from the control by making a Breakout Roll (BR 39). He remains under the influence of the control (at the given level) until he succeeds with a Breakout Roll. However, since he gets a Breakout Roll on his first Phase after being affected, he always gets

one attempt to shake off the Mind Control's effects before he can take any actions based on it.

If a character is put under Mind Control at a given level, and the situation later changes to require a higher level of Mind Control, then he gets to make another Breakout Roll with a +2 bonus to his EGO Roll per level of change on the table. Thus, if a character was given an EGO +10 command, and the situation changed to require an EGO+30 effect, the character would receive a +4 bonus to his EGO Roll.

X MIND LINK

Type: Mental Power
Duration: Persistent
Range: Line Of Sight

Costs END: No

Cost: See Mind Link Table

A character with Mind Link, a variation of Telepathy, can set up a specific link with a willing mind for instant mental communication. The cost of Mind Link depends on three factors: the group of minds within which the character's Mind Link works; the number of minds the character can Link to at one time; and miscellaneous modifiers pertaining to range and related factors (see accompanying table).

To establish a Mind Link, the character must have Line Of Sight to the target and must make an MCV Attack Roll to set up the Link. The target must be completely willing (MCV 0), otherwise the Link fails. Once established, Mind Link does not require Line Of Sight, and only ends when either party wants to "hang up." Characters can use Mental Powers through a Mind Link; such attacks hit automatically (they don't require an MCV Attack Roll).

MIND LINK TABLE

Normale are Of Minute

Cost	Number Of Minds
5	Character can Link with a single mind, defined when
	he buys the power
10	Character can Link with any one mind in a group of
	minds, defined when he buys the power (e.g., every-
	one in a family; everyone on a superteam)
15	Character can Link with any one mind
Cost	Number Of Minds In Link At Once
+5	Character can Link with two minds at once
+10	Character can Link with four minds at once
+15	Character can Link with eight minds at once
and so	forth (+5 points per x2 minds)
Cost	Modifiers
+0	Mind Link has a planetary range
+5	Mind Link has unlimited range in this dimension
+5	Mind Link can reach into other dimensions
+10	Character can establish Mind Link without Line Of
	Sight (planetary range)

MIND SCAN

Type: Mental Power/Sensory Power

Duration: Constant

Range: Planetary (can be used to find a mind

anywhere on the same planet)

Costs END: Yes

Cost: 5 Character Points for 1d6 Mind Scan;

+1 MCV with Mind Scan for +2 Char-

acter Points

A character with this Mental Power can mentally search an area to find another mind.

To use Mind Scan, the character defines the area (of any size) he wishes to scan. He makes an MCV Attack Roll versus the DMCV of the target mind. However, his OMCV suffers a penalty based on the number of minds in the search area, as indicated on the Mind Scan Modifiers Table.

If the MCV Attack Roll fails, the character cannot make contact with the target. If the roll succeeds, he determines the general location and presence of the target.

MIND SCAN MODIFIERS TABLE

Number Of People	Modifier
1 (Freelance Game Designer)	0
10 (Small Gaming Company)	-2
100 (Theater)	-4
1,000 (Apartment Building)	-6
10,000 (Small Town)	-8
100,000 (Large Town; Super Bowl)	-10
1,000,000 (Major Metropolis)	-12
10,000,000 (State)	-14
100,000,000 (Large Country)	-16
1,000,000,000 (Continent)	-18
10,000,000,000 (Large Planet)	-20
and so forth	
Nature Of Minds	
Familiar mind	+1 to +5
Unfamiliar mind	-1 to -5
Strange, unique, or powerful mind	+1 or more

MIND SCAN EFFECTS TABLE

Total rolled on	
dice minus Mental	Fffeet
Defense is:	Effect
Greater than EGO	Mentalist can establish Mind Link or
	use first level of Telepathy (communication
	tion). He also knows in which direction
	the target is located.
EGO +10	Mentalist can use all Mental Powers of
	target, and can estimate the general
	distance to the target.
EGO +20	Mentalist knows the exact location
	of the target. He can attack with all
	attacks. If he wishes to attack the
	target with a non-Mental Power, the
	attack must be able to reach the
	target.

Modifiers (can be applied at any level)

+20 Mind Scan is undetectable by target

EXAMPLE POWERS

Werewolf Form: Multiform (assume 400-point wolfman form or 180point giant wolf form) (85 Active Points); Extra Time (1 Turn to activate; -¾), Can Only Change Forms At Night (-1). Total cost: 31 points.

Dracoform Amulet: Multiform (assume 1,000-point dragon form) (200 Active Points); OIF (-½), Extra Time (Full Phase to activate; -¼), 1 Charge (-2). Total cost: 53 points.

Ultimate Disguise: Shape Shift (any humanoid form), Imitation, Reduced Endurance (0 END; +½) (60 Active Points); Extra Time (Full Phase to activate; -¼). Total cost: 48 points.

58 - Character Creation

Hero System 6th Edition

EXAMPLE POWERS

Rapid Healing Factor: Regeneration (2 BODY per Turn). Total cost: 32 points.

Enchanted Armor: Resistant Protection (12 PD/12 ED) (36 Active Points); OIF (-1/2). Total cost: 24 points.

Protective Personal Energy Shield: Resistant Protection (8 PD/12 ED (30 Active Points); Costs Endurance (-1/2), Perceivable (-0). Total cost: 20 points.

Protection From Fire: Resistant Protection (0 PD/20 ED) (30 Active Points); Costs Endurance (-1/2), Only Works Against Fire (-1/2). Total cost: 15 points.

Hyper-Running: Running +48m (60m total), Reduced Endurance (1/2 END; $+\frac{1}{4}$). Total cost: 60 points.

After a successful MCV Attack Roll, the character declares the desired Mind Scan level and makes a standard Effect Roll (BR 39) using the Mind Scan Effects Table. If the Effect Roll is not enough to reach the desired level, the Mind Scan has no effect — the target cannot be contacted mentally, and no "lock-on" is established, but the target knows someone is mentally scanning for him. If the Effect Roll is enough to achieve the desired effect, the character has "locked on" to the target with Mind Scan. The target can make Breakout Rolls (BR 39) in the usual manner. Whether the Breakout Roll succeeds, the target knows someone is searching for him with Mind Scan.

Once established, a Mind Scan lock-on is a two-way circuit. If the character can mentally attack his target, then his target can mentally attack him; if he knows where his target is, his target knows where he is. Two characters can carry on a longdistance mental duel through Mind Scan.

X MULTIFORM

Type: Standard Power/Body-Affecting Power

Duration: Persistent Range: Self Only Costs END:

Cost: 1 Character Point for every 5 Charac-

ter Points in the most expensive form; 2x the number of forms for +5 Charac-

ter Points

A character with this Standard Power can change his original form into one or more other forms, each with its own abilities, personality, and Characteristics. Examples include a werewolf's power to switch between human and lupine forms, a character whose suit of armor can "reconfigure" itself into many different types of armor; and a wizard's ability to assume the form of any animal.

The player must choose one of the character's forms to be the "true form." The true form can be any of the character's forms, depending upon character conception. The cost for Multiform, which only the true form pays for, is 1 Character Point for every 5 Character Points the most expensive form is built with (including points from Complications), +5 Character Points for every 2x the number of forms of equal or lesser cost.

Each form a character can change into is as free-willed as the original character. The player must have a complete character sheet for each form. Forms may have different abilities, personalities, or Complications than the true form or each other, if the player so desires. A character's forms are built on the same Base Points as the true form (or fewer points, if the player so desires). Each form must take sufficient Complications to balance out its cost (just like building any other character).

Changing from one form to another requires a Half Phase. When a character shifts forms, the STUN and BODY damage he has taken and the END he has used do not disappear — they carry over to the next form.

SHAPE SHIFT

At the GM's option, a character can buy a special version of Multiform called Shape Shift. Shape Shift allows a character to change his form — the way he looks, feels, sounds, smells, and so forth — but not change his powers, Characteristics, or the like.

Shape Shift costs 15 Character Points for the ability to shift shape into a single alternate form, defined when the character purchases the power. For +5 Character Points, the character can shift shape into up to four forms, defined when the character purchases the power. For +10 Character Points (a total cost of 30 points), the character can shift shape into any form. In all cases, forms must be no more than +/-10% of the character's height and mass.

Shape Shift does not allow characters to imitate other persons or objects unless the character pays an additional +10 Character Points.

X POWER DEFENSE

Type: Special Power/Defense Power

Duration: Persistent Range: Self Only Costs END: No

Cost: 1 point of Power Defense for 1 Charac-

A character with Power Defense is especially resistant to Drains, Transforms, and related attacks. When an attack against which Power Defense applies is used on the character, he subtracts his Power Defense from the attack. Any remaining points of effect in the attack apply normally to him.

X REGENERATION **A**



Type: Special Power **Duration:** Persistent Range: Self Costs END:

Cost: See the Regeneration Table

This Special Power allows a character to regain BODY lost to injuries and other effects at a much faster rate than normal. Some examples of Regeneration include mutant abilities that hyperaccelerate the healing process, or a spell that rapidly restores the caster's BODY over a period of time.

The cost of Regeneration depends on how quickly the character wants to be able to Recover lost BODY (see accompanying table). All characters Recover lost BODY at the rate of their REC in BODY per Month, but a character with Regeneration gets to use 1 or more points of REC to Recover BODY much more often. Characters cannot buy Regeneration to Recover BODY more frequently than once per Turn.

REGENERATION TABLE

Cost 1 BODY Regeneration Per... 2 Week 4 Day 6 6 Hours 8 1 Hour 10 20 Minutes 12 5 Minutes 14 1 Minute 1 Turn (Post-Segment 12)

RESISTANT PROTECTION

Type: Standard Power/Defense Power

Duration: Persistent Range: Self Costs END: No

Cost: 3 Character Points for every 2 points

of Resistant defense

Resistant Protection provides a character with points of Resistant Defense. Examples of Resistant Protection include suits of armor, a superhero's personal force-field, a cop's bulletproof vest, or a spell of protection against fire. Each 2 points of Resistant Defense (either PD, ED, any type of Flash Defense, Mental Defense, or Power Defense) costs 3 Character Points.

Characters often buy Resistant Protection with the Limitations *Costs Endurance* (-½) and *Perceivable* (usually -0 in this case, since it's not much of a hindrance, but the GM can increase it to -¼ if appropriate). This converts Resistant Protection into a Constant Power, creating a defensive power that has to be maintained with the character's own personal energy. The classic superhero's force-field is a perfect example of this.



RUNNING

Type: Movement Power

Duration: Constant Range: Self Only Costs END: Yes

Cost: 1 Character Point for every +1m of

Running

A character with Running can run faster than normal. Each +1m of Running purchased adds to the character's normal 12m of Running.

$\hat{\mathbf{X}}$

SHRINKING

Type: Size Power/Body-Affecting Power

Duration: Constant Range: Self Only Costs END: Yes

Cost: See Shrinking Table

A character with Shrinking can decrease in size, making it more difficult for other characters to see or attack him. See the accompanying table for the effects. Shrinking does not affect a character's STR, movement, or other abilities; they are just as powerful when he is Shrunk as when he is normal height.

SHRINKING TABLE

Points of			PER Rolls		
Shrinking	Height	Mass	Against	DCV	KB
0	2m	100 kg	0	+0	+0m
6	1m	12.5 kg	-2	+2	+6m
12	.5m	1.6 kg	-4	+4	+12m
18	.25m	.2 kg	-6	+6	+18m
24	.125m	.025 kg	-8	+8	+24m
30	.064m	.0032 kg	-10	+10	+30m
36	.032m	.0004 kg	-12	+12	+36m



SKILLS

Type: Special Power
Duration: Constant
Range: Self Only
Costs END: No

Cost: As per the Skill

With GM's permission, a character can purchase Skills as Powers, with Power Modifiers. The cost is computed as if the Skill were a Power.

If a character buys a Characteristic-Based Skill through a Focus, then the appropriate Characteristic is assumed to be 0. Thus an enchanted glove with the Skill Sleight Of Hand would have a 0 DEX, and the base Skill Roll would be 9 + CHAR/5 = 9-.



STRETCHING

Type: Standard Power/Body-Affecting Power

Duration: Constant Range: Self Only Costs END: Yes

Cost: 1 Character Point for every 1m of

Stretching; +5 Character Points to up to double one dimension of the character's body while halving another

dimension

A character with Stretching can stretch his body, make HTH attacks at a distance from himself, and reach for things which are a long distance away from him. Some examples of Stretching include a character with an elastic body or a robot with mechanical servos that let it elongate its arms.

Attacks made at Range with Stretching suffer no Range Modifier — the character is always considered to be in HTH Combat. Stretching allows a character to reach around walls or obstacles, reach over or around a target to hit it from behind even though the character is standing in front of him, and so forth.

A character who buys 2m or more of Stretching can also buy the ability to alter the dimensions of his body. For every +5 Character Points a character with Stretching can increase one of the dimensions of his body (height, width, or thickness) by up to x2 (or reduce it by half), but must at the same time alter one of the other dimensions proportionately to compensate — for every doubling he has to halve something else (and vice-versa). For example, he could double his height, but would have to become half as wide or thick at the same time. Depending on how small a character can get in one dimension, he may be able to squeeze through tiny spaces.



Type: Movement Power
Duration: Constant
Range: Self Only
Costs END: Yes

Cost: 1 Character Point for every +2m of

Swimming

A character with Swimming can swim on or through water and other liquids. Each +2m of Swimming purchased adds to the character's normal 4m of Swimming.

EXAMPLE POWER

Insect Size: Shrinking (.032 m tall [about 1 inch], .0004 kg mass, -12 to PER Rolls to perceive character, +12 DCV, takes +36m KB). Total cost: 36 points.

Lockgun: Lockpicking 14- (13 Active Points); OAF (-1). Total cost: 6 points.

Elastic Body: Stretching 20m, x8 body dimension, Reduced Endurance (½ END; +¼). Total cost: 44 points.

Swimfins: Swimming +8m (12m total) (4 Active Points); OAF (-1). Total cost: 2 points. 60 ■ Character Creation

Hero System 6th Edition

EXAMPLE POWERS

Wind Manipulation: Telekinesis (30 STR). Total cost: 45 points.

Psychokinesis: Telekinesis (30 STR), Fine Manipulation, ACV (uses OMCV against DCV; +0), Line Of Sight (+½) (82 Active Points); Extra Time (Full Phase; -½). Total cost: 55 points.

Mind-Reading: Telepathy 8d6, Reduced Endurance (0 END; +½). Total cost: 60 points.

Teleportation Harness: Teleportation 40m (40 Active Points); OIF (-½). Total cost: 27 points.

Teleportation Chamber: Teleportation 20m, x500 Noncombat (60 Active Points); OAF Immobile (-2), Extra Time (1 Turn; -11/4). Total cost: 14 points.

🏋 SWINGING

Type: Movement Power

Duration: Constant Range: Self Only Costs END: Yes

Cost: 1 Character Point for 2m of Swinging

A character with Swinging can swing great distances from a line (assuming he has an appropriately tall structure or object to attach his swingline to). The character can also move upwards by climbing or pulling himself up a swingline. Some examples of Swinging include jungle characters who cross the jungle by swinging from vines and arachnid-based superheroes who create their own "webs" to swing from.

X TELEKINESIS

Type: Standard Power/Attack Power

Duration: Constant

Range: 10m x Base Points

Costs END: Yes

Cost: 3 Character Points for 2 points of

Telekinetic STR

A character with Telekinesis ("TK") can manipulate objects at a distance. Some examples of TK include psychokinesis (manipulating objects with mental force) and magical spells which allow wizards to move huge blocks of stone effortlessly.

A character can use Telekinetic STR any way which normal STR can — it can pick things up, Grab characters, "squeeze" something, throw things, or "punch" an opponent. (Normal rules for these actions, including the Range Modifier, apply unless the GM rules otherwise.) Telekinesis can move an object a number of meters per Phase equal to the number of meters which the Telekinetic could throw the object (see BR 19). However, a character can't pick himself up with Telekinesis or grab a flying character and be dragged along.

The GM may require a character with Telekinesis to make a DEX Roll to perform fine work (such as typing, threading a needle, or using Lockpicking), or may forbid it entirely unless the character pays +10 Character Points for "Fine Manipulation" for his Telekinesis.

🏋 TELEPATHY

Type: Mental Power
Duration: Instant
Range: Line Of Sight

Costs END: Yes

Cost: 5 Character Points for 1d6 of Telepathy
A character with Telepathy can read or send

A character with Telepathy can read or send thoughts. Some examples of Telepathy include classic mind-reading abilities and some truth drugs.

To use Telepathy, the character makes an MCV Attack Roll. If successful, he declares the desired Telepathy level, makes a standard Effect Roll (BR 39), subtracts the target's Mental Defense (if any), and compares the result to the Telepathy Effects Table. If the Effect Roll isn't sufficient to reach the desired level, the attack has no effect, but it does alert the target. If the Effect Roll is sufficient to achieve the desired effect, mental contact has been

established with the target, who may make a standard Breakout Roll (BR 39). If the Breakout Roll is made, the Telepathy fails, but the target is aware of the attempt to read his mind. If the Breakout Roll is not made, each Phase thereafter the telepath can search for one fact, or get the answer to one question; the target will be aware of the fact that his mind is being read with Telepathy.

Telepathy cannot be used to alter or remove another character's memories or Psychological Complications. Doing that requires Mind Control (for short-term effects) or Transform (for longterm or permanent effects).

TELEPATHY TABLE

Total rolled on dice

minus

Mental Defense is: Effect

Greater than EGO The telepath can read or send surface

thoughts

EGO +10 The telepath can read deep, hidden

thoughts

EGO +20 The telepath can read into the target's

memory

EGO +30 The telepath can read into the target's

subconscious

Modifiers (can be applied at any level)

+20 Telepathy cannot be detected by target

🏋 TELEPORTATION

Type: Movement Power

Duration: Instant
Range: Self Only
Costs END: Yes

Cost: 1 Character Point for every 1m Tele-

portation; 2x mass for +5 Character

Points

A character with this Movement Power can move from one point to another without physically traveling through the space in between the two points (typically the character "disappears" at the first point and "reappears" at his desired destination).

Normally a character can only Teleport himself, his clothes, and his personal effects (including Foci). This is assumed to be a total weight of 100 kilograms. For each +5 Character Points, the character can double the amount of weight he can carry (200 kg, 400 kg, and so forth), thus allowing him to take his friends along when he Teleports.

Teleportation has a Noncombat Movement mode like all other Movement Powers; Noncombat Teleportation takes one extra Phase, regardless of how far the character Teleports. Characters cannot use Teleportation to perform Move Throughs or Move Bys.

🂢 TRANSFORM 🛭

Type: Standard Power/Attack Power

Duration: Instant

Range: 10m x Base Points

Costs END: Yes

Cost: 3 Character Points for every 1d6 Cos-

metic Transform; 5 Character Points for every 1d6 Minor Transform; 10 Character Points for every 1d6 Major Transform; 15 Character Points for every 1d6 Severe Transform.

A character with Transform can change a target into something else or impose a lasting change on it. Some examples of Transform include spells that turn princes into toads, the ability to permanently blind people, or the power to transmute things to stone. You can use Transform to simulate any attack which has a long-term or permanent effect (other than injury or death) on the target, or to create objects out of thin air. The cost of Transform depends on how radical the Transformation is (see accompanying table).

To use Transform, the character makes an Attack Roll. If successful, he rolls the Transform dice, counts the total, and subtracts the target's Power Defense (if any). If the remaining total is equal to or greater than twice the target's normal full BODY, the target is Transformed. If the total is less than twice the target's normal full BODY, he suffers no ill effects from the Transform (though his appearance may alter slightly, which alerts him to what's happening to him). However, the target must keep track of the "damage" he has taken from that Transform. If he is later attacked with the same Transform, the additional Transform "damage" is added to the previous "damage" to determine whether a Transformation has occurred. When the accumulated Transform damage equals twice the target's normal full BODY, the Transformation takes place. Transform "damage" from different Transforms is not added together; you must keep track of "damage" from each Transform separately.

Transform ordinarily only affects a character's body, not his mind. To Transform his mind — for example, to implant or remove memories, or make someone a willing slave — the Transform must have the Advantages Alternate Combat Value (uses OMCV against DMCV) and Attack Versus Alternate Defense (works against Mental Defense, not Power Defense). In this case the Transform works against EGO, not BODY.

When a character buys Transform, he must define a way for the target to regain its normal form; he may not change this method later. A Transform could heal as if it were BODY damage, through a second application of the same or similar power, or when some special action is taken (such as getting a princess to kiss the victim, or taking the victim to a particular location).

TUNNELING

Type: Movement Power

through materials of +1 PD.

Duration: Constant Range: Self Only Costs END: Yes

Cost: 3 Character Points to Tunnel 1m

through 1 PD materials, +1 Character Point for each +1m of velocity, +2 Character Points for each +1 PD char-

acter can Tunnel through

A character with Tunneling can move through the ground or other substances by creating a tunnel roughly his own size. Some examples of Tunneling include the ability to burrow through the ground rapidly, or a gigantic drilling vehicle.

For 3 Character Points, a character can Tunnel 1m through material with 1 PD or less. To Tunnel faster or through tougher substances, the character must buy up his speed and penetrability separately. For each +1 Character Point he can Tunnel +1m faster; for each +2 Character Points he can Tunnel

Characters cannot use Tunneling on living creatures to cause damage. A character trapped in an Entangle cannot use Tunneling to escape from it.

EXAMPLE POWERS

Spell Of Petrification:
Severe Transform 6d6
(living being into stone statue, heals back through another application of this or a similar spell) (90 Active Points);
OAF (wizard's staff; -1), Gestures (-1/4), Incantations (-1/4), Limited Target (living beings only; -1/4), Requires A Magic Skill Roll (-1/2). Total cost: 28 points.

Mole Machine: Tunneling 24m through 12 PD material (48 Active Points); OIF (-½), No Noncombat Multiple (-¼). Total cost: 27 points.

TRANSFORM TABLE

Туре	Cost for every 1d6	Examples
Cosmetic	3 Character Points	Changes object's appearance only, not its function: changing someone's hair color, making passable food into better fare
Minor	5 Character Points	Minor changes in the target's functions: rendering inedible
		food edible, turning a dagger into a sword
Major	10 Character Points	Major changes in the target's functions: granting abilities he
		doesn't have, or removing ones he does; creating objects out
		of thin air
Severe	15 Character Points	Total, fundamental changes to the target: turning base
		metals into gold, transforming a living being into a stone
		statue, rendering a person blind or permanently paralyzed,
		turning a handsome prince into a frog.

ADVANTAGES

CALCULATING ADVANTAGES AND LIMITATIONS

Don't have a calculator handy? You can still determine the effect of Advantages and/or Limitations on the cost of a power by using the reference tables on BR 66. The Advantages Quick-Reference Table tells you the Active Points in a power; the Limitations Quick-Reference Table tells you the Real Points in a power.

ometimes you want to make a power or ability better than what you can create with just Powers. In that case, you should consider applying an Advantage to a Power.

Advantages modify ordinary Powers to make them more useful and effective — but since they make a Power better, they also increase its Active Point cost. For example, to build a grenade, you might buy a Ranged Killing Attack 2d6 with the Area Of Effect (10m Radius Explosion) Advantage. But while you'd only pay 30 Character Points for an ordinary RKA 2d6, one with that type of Explosion costs 37 Character Points.

ADVANTAGES SUMMARY TABLE

Advantage Name

Affects Desolidified

Allocia Describilio

Alternate Combat Value

Area Of Effect

Armor Piercing

Attack Versus Alternate

Defense

Autofire

Charges

Duration Advantages Invisible Power Effects Personal Immunity

Range Advantages

Ranged

Reduced Endurance Uncontrolled

Description

Power can affect Desolidified

characters

Changes the type of CV used for attack and/or defense

Power affects everyone within a defined area, targets DCV 3 Only half of target's defenses

apply against the attack Changes the type of defense the Power works against, but

Power only does STUN damage Power can fire up to 5 shots Power has a large number of

uses per day

Improve power's duration
Power cannot be perceived

Power doesn't affect character who uses it Improve power's range, or

make it work better at range Makes non-ranged power

work at range

Power costs less (or no) END Power can maintain itself without conscious thought or effort from character

Buying Advantages

Each Advantage has a multiplier value which you use to figure the Active Cost of a Power plus Advantage. The Active Point cost of a Power with Advantages equals:

Active Cost = Base Cost x (1 + Advantages)

Example: Sapphire wants to buy a Blast 8d6 with the $+\frac{1}{4}$ Advantage Armor Piercing. Sapphire's Blast has an Active Cost of $40 \times (1 + \frac{1}{4}) = 50$ Points.

You apply Advantages to Powers after applying any other modifier that increases the Power's cost. For example, suppose a character has Teleportation 20m and can carry x4 mass (which costs +10 Character Points). Now he wants to make the Power Reduced Endurance (0 END; $+\frac{1}{2}$). You apply the Advantage after adding the +10 points, so the final cost is: $((20+10) \times 1\frac{1}{2}) = 45$ Character Points.

Using Advantages

If a character buys an Advantage for a Power, he must always use that Advantage when using that Power. He can't "turn off" the Advantage.

Adding an Advantage increases a Power's END cost, since it increases the Power's Active Points. In the example above about Sapphire's Blast, ordinarily a Blast 8d6 would cost 4 END (40/10 = 4). But a Blast 8d6, Armor Piercing $(+\frac{1}{4})$ costs 5 END (50/10 = 5).

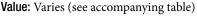
ADVANTAGE DESCRIPTIONS



Value: $+\frac{1}{2}$

A Power with Affects Desolidified can affect a character or object who is Desolidified just as if he were solid.

💢 ALTERNATE COMBAT VALUE 🕰



Alternate Combat Value ("ACV") lets you change the type of Combat Value a power uses (and/or is targeted against). For example, a character could buy a Drain STR that uses OMCV against DMCV, instead of the usual OCV and DCV for Drain. If a character buys it twice for a power, add the two values together to determine a final value (for example, Drain STR, uses OMCV against DMCV, would have a final value of $(+0 + +\frac{1}{4} =) +\frac{1}{4}$ Advantage.

ALTERNATE COMBAT VALUE

Value	Effect
+1/4	Mental Power uses OCV instead of OMCV
-1/4	Mental Power attacks against DCV instead of
	DMCV
+0	Non-Mental Power uses OMCV instead of
	OCV
+1/4	Non-Mental Power attacks against DMCV instead of DCV



(X) AREA OF EFFECT

Value: Varies

Powers with Area Of Effect affect all targets in an area. Areas Of Effect come in different sizes and shapes; a character must choose which shape Area Of Effect his power has when he buys it, and cannot change it thereafter.

Radius: An Area Of Effect (Radius) is a sphere. The size of the Radius depends on the value of the Advantage, as indicated by the Area Of Effect Table.

Cone: An Area Of Effect (Cone) is triangular. The length of the triangle's sides depends on the value of the Advantage, as indicated by the Area Of Effect Table.

Line: An Area Of Effect (Line) is a 2m wide line with a length that depends on the value of the Advantage, as indicated by the Area Of Effect Table.

Surface

The fourth form of Area Of Effect is Surface. This allows a character to apply a power to a surface (starting at a human-sized or smaller surface for +1/4, or a 2m radius on surfaces like floors and walls). This doesn't affect the surface at all, but any character who comes into contact with that Surface suffers the Power's effects immediately. Area Of Effect (Surface) powers are often made Constant so their effects last as long as the character keeps paying END.

A Constant Area Of Effect (Surface) power that a character applies to himself is known as a Damage Shield. If a Damage Shield involves a Ranged power, it must take the No Range (-1/2) Limitation. A Damage Shield moves with the character as he moves. A character doesn't have to use an Attack Action to "hit himself" with his Damage Shield; he only has to use a Zero Phase Action to activate it. A Damage Shield inflicts damage on

anyone who makes a successful Attack Roll in HTH Combat to hit or Grab the character. It also inflicts damage on anyone whom the character Grabs, but not on someone he simply hits. The Damage Shield does not prevent the character from taking damage when hit or Grabbed (it's not a defense).

Explosion is a modifier for Area Of Effect (usually Radius) that means the Power loses effectiveness as it spreads out from the center — it has an "explosive" effect, in other words. It's worth ½ less Advantage (but with a minimum cost of +1/4 for Area Of Effect). For example, an Area Of Effect (20m Radius Explosion) is only worth +½, not +1 like usual for a 20m Radius.

If an Explosion attack hits the target Area (see below), the full damage applies at the target point and 2m beyond that within the Area. The damage done by or effect of the power decreases by one Damage Class (see BR 101) or 5 Active Points in the power for every 2m distance beyond the target 2m radius Area. You always subtract the largest die rolled first, followed by the next largest, and so on until you've subtracted all the dice.

Using An Area Of Effect Attack

When a character uses an Area Of Effect attack, he chooses an Area to target. He makes an Attack Roll against that Area, which has DCV 3. The DCVs of the characters caught in the Area Of Effect don't matter — if the character's Attack Roll hits DCV 3, he hits everyone covered by the Area Of Effect.

If the Area Of Effect attack succeeds, you have to place the Area over the target zone properly. For a Radius, place the center point of the Radius on the target point that was hit. For a Cone, place the target point is the triangle "point" that points toward the character. For a Line, place the first short edge of the Line on the target point that was hit, with the rest of the Line projecting away from the character.

An Area Of Effect affects everyone within the "footprint" of the Area Of Effect takes damage from the attack (roll damage once and apply it in full to everyone in the Area). Targets in the area cannot Dodge or Block the attack. If an Area Of Effect attack misses, it misses entirely and has no effect on anyone.

If an Area Of Effect attack has No Range (see BR 36, 71), then the target point is automatically where the character stands (he takes the damage unless the attack also has Personal Immunity). However, for a Cone or Line, the character may define the target point as the point immediately in front of him (this is a good way to build abilities like a dragon's breath or a wide laser beam).

HERO SYSTEM **ADVANTAGES**

The full HERO System rules contain several more Advantages characters can buy:

- Cumulative
- Damage Over Time
- Delayed Effect
- Difficult To Dispel
- Does BODY
- Does Knockback
- Double Knockback
- . Hole In The Middle
- Invisible Power Effects
- MegaScale
- Penetrating
- Sticky
- Time Limit
- Transdimensional
- Trigger
- Usable On Others
- Variable Advantage
- Variable Special Effects

Additionally, many of the Advantages described in the Basic Rulebook are discussed in much greater detail in the full HERO System rules, with more options and variations so you can customize your character.

AREA OF EFFECT TABLE

Value	Radius	Cone	Line	Surface
+1/4	Up to 4m	Up to 8m side	Up to 16m	Up to 2m
+½	5-8m	9-16m	17-32m	3-4m
+3/4	9-16m	17-32m	33-64m	5-8m
+1	17-32m	33-64m	65-125m	9-16m
		and so or	1	

AREA OF EFFECT (EXPLOSION) **EXAMPLE**

Kasdrevan has a Blast 8d6, Area Of Effect (16m Radius Explosion) (50 Active Points). He attacks with this Power and hits his target point. For damage he rolls 1, 2, 3, 3, 4, 5, 6, 6. The target point and everything within a 2m radius around it takes 1+2+3+3+4+5+6+6 = 30 STUN and 0+1+1+1+1+1+2+2=9BODY. Someone 6m away from the target point would take the same damage, less the two sixes: 1+2+3+3+4+5 = 18 STUN and 0+1+1+1+1+1=5BODY.

ARMOR PIERCING

Value: +1/4

Armor Piercing ("AP") allows an attack to cut through defenses more easily: it reduces the target's defenses by half. For example, if a character takes 28 STUN from an AP attack, and he has 20 points of defense, he only applies half his defenses — 10 to the attack, so he takes 18 STUN.

To counteract Armor Piercing, characters can buy defenses with the Hardened Advantage (BR 39).

X ATTACK VERSUS ALTERNATE DEFENSE 4

Value: Varies (see accompanying table)

A power with Attack Versus Alternate Defense ("AVAD") is affected by a defense other than the one that's standard for it. Examples include a Blast that applies against Power Defense or Flash Defense or a Transform that applies against Mental Defense instead of Power Defense. The character must choose the defense when he purchases the power, and cannot change it thereafter. AVAD attacks only do STUN damage (even if in their ordinary form they do BODY), and the specified defense reduces their effect as usual.

The value of AVAD depends on how common the new defense is compared to the type of defense the attack usually applies against. The AVAD Table organizes defenses into a "ladder" of four categories: Very Common (such as PD and ED); Common (such as Resistant PD and ED); Uncommon (such as Power Defense); and Rare (such as Touch Group Flash Defense). The GM determines which category any given defense belongs to (the listed examples are for a typical campaign).

For every step down the table (i.e., making the defense less common), AVAD is a cumulative +1/2 Advantage. Thus, to switch a power from working against PD to working against Power Defense would be a +1 Advantage, because that's two steps down the table. For every step up the table (i.e., making the defense more common), AVAD is a cumulative -1/2 Limitation. For example, making a Drain BODY apply against Resistant PD is a

ATTACK VERSUS ALTERNATE DEFENSE TABLE

Defense Is...

Example*

Very Common Common Uncommon

PD. ED (the Characteristics) Resistant PD or ED (any type) Flash Defense (Sight or Hearing), Mental Defense, Power Defense,

Life Support

Rare

("NND")

Flash Defense (any other Sense Group), a specified defense not

listed here (see text)

Damage Modifiers All Or Nothing

Additional -1/2 Limitation (see text)

-1/2 Limitation. If a character wants to buy an attack that works against a different defense in the same category (i.e., he's not going up or down the table), that's a + 0 Advantage.

No Normal Defense (NND) Attacks

One form of AVAD is known as No Normal Defense, or "NND." An NND is like an AVAD, except for two differences. First, an NND often specifies unusual forms of defense, rather than common defensive powers. When a character purchases an NND attack, he must define a reasonably common power or circumstance, or a set of uncommon powers or circumstances, as the defense. Second, if the target has the defense, he totally ignores the attack; it does no damage to him at all. Some examples of NNDs include knockout poisons and drugs (defense is Life Support (Immunity)) and some types of sonic attacks (defense is Hearing Group Flash Defense, covering one's ears, or being deaf).



Value: +½

A character can use a Power with Autofire to hit a target more than once in a single Phase, or to hit multiple targets with the same attack. He can fire up to five shots. See BR 97 for Autofire rules.

A character using an Autofire attack must pay END for each separate shot (if he applies the Reduced Endurance Advantage to an Autofire attack, the value of Reduced Endurance is doubled). Each hit from a Autofire attack applies separately against the target's defenses.

If a character buys Autofire for an attack that doesn't require a normal Attack Roll or isn't applied against standard defenses (PD and ED) — including all Mental Powers, Darkness, Drain, Transform, or attacks with the Advantages Area Of Effect or AVAD — then he must pay an additional +1 for Autofire.

(X) CHARGES

Value: Varies

Because a Power with Charges uses no END, a Power with a lot of Charges is actually better than a normal Power, and must be bought with an Advantage. See Charges, BR 68.

X) DURATION ADVANTAGES

These Advantages improve a Power's duration.

Constant

Value: +½

This Advantage converts an Instant Power into a Constant Power (see BR 36).

Persistent

Value: +1/4

This Advantage converts a Constant Power into a Persistent Power (see BR 36). The Power must cost 0 END, either inherently or because the character applies the Advantage Reduced Endurance $(0 \text{ END}; +\frac{1}{2})$ to it.

(X) INVISIBLE POWER EFFECTS

Value: Varies

Most Powers and/or their sources can be perceived (see BR 37). This Advantage makes them invisible. To make an Obvious Power invisible to one Sense Group is a +½ Advantage; to make it invisible to two Sense Groups is a +1 Advantage. To make an Inobvious Power invisible to one Sense Group is a +1/4 Advantage; to make it invisible to two Sense Groups is a +1/2 Advantage.



PERSONAL IMMUNITY

Value: +1/4

This Advantage prevents the character from being affected by his own power. If bought for an attack (such as an Area Of Effect attack with No Range), that attack can't harm the character; if bought for Darkness, the character can perceive through it normally. This has no effect on other characters' similar powers, however.



💢 RANGE ADVANTAGES

These Advantages affect how a Power works at range.

Increased Maximum Range

Value: +1/4

This Advantage increases a Power's maximum range. For every +1/4 Advantage, double the maximum range of the Power. The Power still suffers the standard Range Modifier, however.

No Range Modifier

Value: +½

A character using a Power with this +½ Advantage ignores the Range Modifier (BR 96). The Power has as good a chance to hit at its maximum range as at point blank range.



RANGED

Value: +½

Powers which ordinarily have No Range (such as Aid or Drain) can be used at Range if a character purchases this Advantage for them. The Power gains a range of 10m x Base Points and suffers the standard Range Modifier.



💢 REDUCED ENDURANCE

Value: $+\frac{1}{4}$ or $+\frac{1}{2}$

This Advantage reduces the normal END cost of a Power. For a +1/4 Advantage, reduce the Power's END cost by half; for a $+\frac{1}{2}$ Advantage, reduce the Power's END cost to 0. Do not include the Character Points added by this Advantage when calculating a Power's END cost.





Value: +1/2

A Constant Power with this Advantage can maintain itself without conscious thought from its

To set up an Uncontrolled power, the character must activate and use the Power as normal (including succeeding with an Attack Roll, if necessary). If he succeeds, he feeds as much END as he desires into the power to create a pool of END to fuel it. The Uncontrolled power runs for as long as there is END to power it. However, any power bought with this Advantage must have a reasonably common and obvious set of circumstances which turns it off.

Once a character has set up an Uncontrolled power, he's not restricted in any way. He can, for example, make more attacks or move away from the Uncontrolled power without affecting it at all. Even if he's Stunned or Knocked Out, the Uncontrolled power keeps working until it runs out of END.

ADVANTAGES AND LIMITATIONS CALCULATIONS TABLES

These tables are a quick-reference for calculating the effects of Advantages and Limitations when you don't have a calculator handy. To determine the Active Cost of a power with Advantages, find the base cost of the power in Character Points across the top, then cross-reference with the total value of all Advantages applied in the left-hand column (the value listed is before the base 1 is added). To determine the Real Cost of a power with Limitations, find the Active Cost of the power in Character Points across the top, then cross-reference with the total value of all Limitations applied in the left-hand column (the value listed is before the base 1 is added).

					AD	VAN	ATI	GES	CA	LC	ULA	TIO	N T	ABL	E.					
Val	5	10	15	20	25	30	35	40	45	50	55	60	65	70	75	80	85	90	95	100
+1/4	6	12	19	25	31	37	44	50	56	62	69	75	81	87	94	100	106	112	119	125
+½	7	15	22	30	37	45	52	60	67	75	82	90	97	105	112	120	127	135	142	150
+¾	9	17	26	35	44	52	61	70	79	87	96	105	114	122	131	140	149	157	166	175
+1	10	20	30	40	50	60	70	80	90	100	110	120	130	140	150	160	170	180	190	200
+1¼	11	22	34	45	56	67	79	90	101	112	124	135	146	157	169	180	191	202	214	225
+1½	12	25	37	50	62	75	87	100	112	125	137	150	162	175	187	200	212	225	237	250
+1¾	14	27	41	55	69	82	96	110	124	137	151	165	179	192	206	220	234	247	261	275
+2	15	30	45	60	75	90	105	120	135	150	165	180	195	210	225	240	255	270	285	300
+21/4	16	32	49	65	81	97	114	130	146	162	179	195	211	227	244	260	276	292	309	325
+2½	17	35	52	70	87	105	122	140	157	175	192	210	227	245	262	280	297	315	332	350
+2¾	19	37	56	75	94	112	131	150	169	187	206	225	244	262	281	300	319	337	356	375
+3	20	40	60	80	100	120	140	160	180	200	220	240	260	280	300	320	340	360	380	400
					LIF	WIT/	ATI(NS	CA	LCI	JLA	TIOI	N TA	\BL	E					
Val	5	10	15	20	25	30	35	40	45	50	55	60	65	70	75	80	85	90	95	100
-1/4	4	8	12	16	20	24	28	32	36	40	44	48	52	56	60	64	68	72	76	80
-1/2	3	7	10	13	17	20	23	27	30	33	37	40	43	47	50	53	57	60	63	67
-3⁄4	3	6	9	11	14	17	20	23	26	29	31	34	37	40	43	46	48	51	54	57
-1	2	5	7	10	12	15	17	20	22	25	27	30	32	35	37	40	42	45	47	50
-11⁄4	2	4	7	9	11	13	16	18	20	22	24	27	29	31	33	36	38	40	42	44
-1½	2	4	6	8	10	12	14	16	18	20	22	24	26	28	30	32	34	36	38	40
13/	2	4	5	7	9	11	13	15	16	18	20	22	24	25	27	29	31	33	34	36
-1¾				_	0	10	12	13	15	17	18	20	22	23	25	27	28	30	32	33
-1%4	2	3	5	7	8	10		.0												
	2 1	3	5 5	6	8	9	11	12	14	15	17	18	20	22	23	25	26	28	29	31
-2									14 13	15 14	17 16	18 17	20 19	22 20	23 21	25 23	26 24	28 26	29 27	31 28
-2 -2¼	1	3	5	6	8	9	11	12												

LIMITATIONS

ometimes you have an idea for a power or ability that's not quite as good as normal. Maybe it only works a few times a day, or it takes a long time to turn on, or it doesn't always work. In *HERO System*, you represent this by applying a Limitation to the power.

A Limitation describes situations or conditions in which a Power does not function, functions less effectively, or suffers some other restriction. Because they make a Power less useful, Limitations lower its cost. Most importantly, though, Limitations help you develop your character's conception and background. Many backgrounds automatically suggest particular Limitations, and vice versa. Be careful not to take too many Limitations on a single power, though — the GM will use those weaknesses against your character.

THE UNIVERSAL RULE OF LIMITATIONS

A very simple rule governs all Limitations:

A Limitation which doesn't limit the character isn't worth any bonus!

A Limitation has to actually restrict, hinder, or otherwise cause problems for a character, or it's not legitimate. For example, in many campaigns the Limitation Does Not Work Against Magic would be valid, because magic exists. But if you're in a game where magic does not exist, this isn't a legitimate Limitation — it doesn't restrict the character because he's never going to encounter magic. The GM must approve all Limitations before allowing them in play.

Taking Limitations

Each Limitation has a divisor value that you use to determine the Real Cost of the power. Add up the total value of all Limitations on a power (treat them as positive numbers even though they're listed with a minus sign), and then use this formula:

Real Cost = Active Cost / (1 + Total Bonus from all Limitations)

The Real Cost is the number of Character Points the character must spend to buy the power. The Active Cost is the number of Character Points the power has when figuring its effect and END cost — the power plus all Advantages (BR 62). The Total Bonus is the total of the listed values for the Limitations the power has.

Example: Lorraine d'Arbois, a space pilot, buys 15 Character Points in HKA with the Limitation Obvious Inaccessible Focus (Powered Armor). This Limitation is worth -½. That means the Real Cost is $(15/(1+\frac{1}{2})) = 10$. She pays 10 Character Points for 15 Active Points of HKA.

Example: Lazer wants to build an energy pistol which does Blast 8d6, No Range Modifier damage; that's $(40 \times (1 + \frac{1}{2})) = 60$ Active Points. The pistol only has 12 Charges $(-\frac{1}{4})$ and it's an Obvious Accessible Focus (-1). Thus, the Real Cost is $(60 / (1+\frac{1}{4} + 1)) = 26.67$, which rounds to 27 Character Points. Lazer pays 27 Character Points for his 60 Active Point pistol.

LIMITATIONS SUMMARY TABLE

Always On Po Charges Po tin Concentration Ch an or Endurance Limitations Po Extra Time Po no Focus Po Gestures Ch dis po Incantations Ch

Limitation Name

Limited Power

Linked

Only In Alternate Identity

Perceivable

Range Limitations

Requires A Roll

Side Effects

Unified Power

Description

Power cannot be turned off Power can only be used a few times per day

Character has reduced DCV and PER Rolls when activating or using power

Power costs END, or more

END than normal Power takes longer than normal to activate or use Power works through an

object or device Character must make special, distinctive gestures to use

power

Character must speak special, distinctive words to use power Power is restricted in some way defined by character Power can only be used when another power is used

Power only works for one of the character's identities A normally invisible power is

perceivable

Power has no range, or less range than normal

Character must make a roll or some sort to use power

If power fails to work, character suffers harm

Two or more powers are affected simultaneously by negative Adjustment Powers

APPLYING ADVANTAGES AND LIMITATIONS TO THE SAME POWER

Although Advantages and Limitations are listed with a plus and a minus, do not add the Advantages and subtract the Limitations to get a total. Apply the total Advantages and total Limitations separately to the cost of a power.

Example: Lisa creates a throwing knife for her thief character. She wants to buy an HKA 1d6 with the Advantage Ranged (+1/2) and the Limitation Obvious Accessible Focus (-1). She cannot subtract the Advantage from the Limitation to get a total -1/2 Limitation (which would make the knife cost 10 points). Instead, she must first apply the Advantage (for an Active Point cost of 22) and then the Limitation (for a Real Point cost of 11).

68 ■ Character Creation Hero System 6th Edition

HERO SYSTEM LIMITATIONS

The full HERO System rules contain several more Limitations characters can buy:

- Inaccurate
- Lockout
- No Conscious Control
- Physical Manifestation
- Reduced Penetration
- Requires Multiple Users
- Restrainable
- Variable Limitations

Additionally, many of the Limitations described in the Basic Rulebook are discussed in much greater detail in the full HERO System rules, with more options and variations so you can customize your character.

CONTINUING **CHARGES EXAMPLE**

The Verdict, a gun-toting vigilante, wants to buy four smoke grenades. He wants to convert the 4 **Charges into Continuing** Charges, because a cloud of smoke that only lasts for a Phase doesn't help him much. He decides he wants the smoke cloud to last for 1 Turn (12 seconds). The Continuing Charges Table says that for a 1 Turn duration, the value of the Limitation goes down two levels on the Charges Table. Counting down two levels from 4 Charges (-1), the Verdict comes to 7-8 Charges (-1/2). So, his 4 Continuing Charges lasting 1 Turn each are worth a -1/2 Limitation.

LIMITATION DESCRIPTIONS



X ALWAYS ON

Value: -1/2

If a character can never turn off a power, and this restricts and hinders him, he may take the Limitation Always On for that power. Before a power can take Always On, it must first have the Advantages Reduced Endurance (0 END) and Persistent (unless it is naturally Persistent).

(X) CHARGES

Value: Varies (see table)

A character can only use a Power with this Limitation a limited number of times per day. Examples include a gun with just ten shots or a magic spell that only works once a night. The number of uses determines the value of the Limita-

A power which has Charges does not cost END to use. Since that is useful in some ways, if a power has a lot of Charges (more than 16), Charges becomes an Advantage instead. However, as an Advantage it can never be worth more than +1, no matter how many Charges the power has.

CHARGES TABLE

Number Of Uses	Charges Value	Recoverable Charges Value
1	-2	-11/4
2	-11/2	-1
3	-11/4	-3/4
4	-1	-1/2
5-6	-3/4	-1/4
7-8	-1/2	-0
9-12	-1/4	+1/4
13-16	-0	+1/2
17-32	+1/4	+3/4
33-64	+1/2	+1
65-125	+3/4	+11/4
126-250	+1	+11/2
251-500 and so fortl	+1 n.	+13/4

Charges Options

Here are a few ways to change or increase the effectiveness of Charges:

Clips: A character can split a power's Charges up into clips having fewer Charges than his overall total. If a character takes a Limitation value one step down the Charges Table, he can have two times the number of clips of those Charges.

For example, normally a character who has 8 Charges gets a -1/2 value for the Limitation. If he reduces the value one step down the table (to -1/4), he can have two clips, each with 8 Charges. Thus, he's got 16 Charges overall, but they're split into two clips of 8.

Changing Clips takes a Full Phase (but see Fast Draw, see BR 27).

Continuing Charges: Charges normally last for, at most, a character's Phase, which means they're not efficient for Constant Powers like Flight or Darkness. Characters can make Charges last longer by converting them into Continuing Charges.

Continuing Charges only apply to Constant or Persistent Powers. A Continuing Charge functions like a Constant Power (BR 36) in terms of when and how it affects targets. However, all powers bought with Continuing Charges must include a reasonably common way to turn the power off. If the power turns off for any reason, the Charge is consumed; the character must use another Charge to reactivate the power.

Converting a Charge into a Continuing Charge reduces the value of the Limitation (and may even turn it into an Advantage). See the Continuing Charges Table.

CONTINUING CHARGES TABLE

Duration	Change in Charge Limitation
Full Phase	No change
Extra Phase	-1 level on Charges table
1 Turn	-2 levels on Charges table
1 Minute	-3 levels on Charges table
5 Minutes	-4 levels on Charges table
20 Minutes	-5 levels on Charges table
	and so forth

Recoverable Charges: Sometimes characters can quickly recover a Charge after using it. Examples include a knife the character throws, or arrows he shoots — after the battle's over, he can recover them and use them again. These are called Recoverable Charges, and they have a value listed on the Charges Table.

Charges Never Recover: Charges which Never Recover — such as a magic wand with a limited supply of arcane "energy" — are worth an additional -2 Limitation.

(X) CONCENTRATION

Value: Varies (see table)

This Limitation requires the character to concentrate while activating or using a Power, making him less able to defend himself or take notice of events occurring around him.

- If a Concentrating character is at ½ DCV and -3 to PER Rolls while activating and using a power, this Limitation is worth -1/4.
- If a Concentrating character is at 0 DCV and -3 to PER Rolls while activating and using a power, this Limitation is worth -1/2.

If a character applies Concentration to a Constant Power and has to Concentrate as long as the power remains in effect (instead of just in the Phase when he activates it), double the value of Concentration.

A character can only use one power requiring Concentration at a time.



X ENDURANCE LIMITATIONS

These Limitations affect the END cost of a power.

Costs Endurance

Value: -1/4 or -1/2

This Limitation makes a Power that doesn't ordinarily cost END (like Resistant Protection or FTL Travel) cost END at the normal rate (Active Points/10 per Phase) and turn off if the character is Stunned or Knocked Out.

If the Power only costs END to activate, this Limitation is worth -¼. If the Power costs END every Phase the character uses it, the value is -1/2.

Increased Endurance Cost

Value: Varies (see table)

A Power with this Limitation costs a character more END than normal (see accompanying table).

INCREASED ENDURANCE TABLE

Endurance Multiple	Limitation	
x 2	-1/2	
х 3	-1	
x 4	-1½	
x 5	-2	
x 6	-21/2	
x 7	-3	
x 8, x9	-3½	
x 10	-4	



Value: Varies (see table)

A Power with this Limitation takes longer than usual to activate and/or use. Normally it requires a Zero Phase Action to activate a Power, and for attacks, a minimum of a Half Phase Action to use the Power. A character must take longer than that to activate and/or use a Power with this Limitation. See the Extra Time Table for times and values.

While a character activates a Power with Extra Time, he may take other actions. However, the Power only activates once the proper amount of time passes. Attacks are an exception: if the character takes this Limitation for a Power requiring an Attack Roll, he cannot make another attack until the Power has been used (unless the GM gives permission otherwise).

A character can stop activating his Power at any time simply by stopping his preparations. At the GM's discretion, if the character is interrupted while activating the Power — for example, if he takes damage — it may stop activating. A character must pay the full END cost for a Power with this Limitation when he begins activating it, so he loses the END even if he stops activating it or is interrupted.

EXTRA TIME TABLE

Time Period/Duration	Value
Full Phase	-1/2
1 Turn (Post-Segment 12)	-11⁄4
1 Minute	-11/2
5 Minutes	-2
20 Minutes	-21/2
1 Hour	-3
6 Hours	-31/2
1 Day	-4
1 Week	-41/2
1 Month	-5
and so forth	

If a Constant or Persistent Power only requires Extra Time to activate (but not to maintain every Phase), halve the value of Extra Time.



X FOCUS

Value: Varies (see table)

A Power with this Limitation works through some sort of object or device. This is a very common Limitation; for example, guns, swords, magic rings, helmets, shields, and powered armor can all be Foci (plural of Focus).

There are four types of Focus Limitation:

Obvious, Accessible Focus (-1): Anyone looking at the character knows the power comes from the Focus, and it can easily be taken away from the character (another character can Grab it, or attack it). Examples include guns (and most other weapons), shields, and magic wands.

Obvious, Inaccessible Focus (-1/2): Anyone looking at the character knows the power comes from the Focus, but taking it away from him requires 1 Turn out of combat. Examples include armor, rings, and clothing.

Inobvious, Accessible Focus (-1/2): It's not immediately clear where the Power comes from, but another character can easily take it away from the character (another character can Grab it, or attack it) once he figures out what it is. Examples include disguised weapons (such as cane-swords) or a magic hat that gives no indication it's the source of the character's spells.

Inobvious, Inaccessible Focus (-1/4): It's not immediately clear where the Power comes from, and even after another character figures it out, taking the Focus away from him requires 1 Turn out of combat. Examples include magic rings that don't obviously grant powers to a character.

Most Foci are Breakable — they have a PD and ED equal to the (Active Points/5) of the largest power bought through the Focus (minimum of 3), and lose one power every time an attack does BODY damage to them. However, some Foci are Unbreakable, meaning they cannot be damaged or destroyed in any way. This is appropriate for some magical or unique items.

Most Foci are Universal, meaning anyone can use them. A gun, for example, can be used not only by the character who buys it, but by anyone else. But some Foci are Personal, meaning only the 70 - Character Creation Hero System 6th Edition

LIMITED POWER EXAMPLES TABLE

Bonus	Limitation
-1	Power Only
	Works On Women
-3/4	Power Does
	No STUN (only
	works for attacks
	which normally
	do STUN)
-1/4 or -1/2	Power Does
	Not Work
	On Dwarves
	(exact value
	depends upon
	how common
	dwarves are in
	the campaign)
-1/4	Power Only
-1/ ₄	Works In Daylight
-1/4	Power Only
	Works While
	Character Is
	Touching The
	Ground
-1/2	Power Only
	Works In Dark-
	ness
-1	Power Only
	Works In Twilight
-11/2	Power Only
	Works In Water
-11/2	Power Only
	Works During
	Natural
•	Rainstorms
-2	Power Only
	Works In Torna-
•	does
-2	Power Only
	Works In Intense
0	Magnetic Fields
-2	Power Only Works Under A
	Works Under A Full Moon
14	
-1/2	Power Does Not Work In Darkness
-1/4	Power Does Not
-74	Work In Water
-1/4	Power Does Not
-74	Work In Intense
	WOLK III IIIGIISE

Magnetic Fields

character who buys them can use them. Enchanted items "keyed" to a single person are examples of Personal Foci.

Other Modifiers For Focus

There are two other ways to customize Focus to create specific types of objects.

Expendability: If a character uses up a Focus every time he activates the power, and must then replace the Focus before he can use the power again, it's worth an additional -1/4 Limitation (or more, for particularly rare or expensive Foci). Examples include the "material components" used to cast spells in some Fantasy worlds.

Size And Mobility: If a Focus is Bulky (moving or using it reduces the character to ½ DCV), it's worth an additional -1/2 Limitation. If it's Immobile (it must always remain in the same place), it's worth an additional -1 Limitation. Examples include large, difficult-to-handle weapons, magic circles, and the

(X) GESTURES

Value: -1/4 or -1/2

A character can use a Power with this Limitation only if he makes gestures that are clearly visible at a distance, obviously out of the ordinary, and not usable for anything else (such as attacking with a weapon). He must be able to move freely; if he is encumbered or in a confined space, the power doesn't work. If he is restrained or Grabbed, he cannot activate and/or use the Power.

Gestures is worth -1/4 in most cases, or -1/2 if the character must Gesture continuously while he activates and maintains a Constant Power. While Gesturing, a character cannot activate any other powers that require Gestures.

💢 INCANTATIONS

Value: -1/4 or -1/2

A character can use a Power with this Limitation only if he speaks loud phrases that are clearly audible at a distance, obviously out of the ordinary, and not usable for anything else (such as communicating with a comrade). He must be able to speak freely and clearly; if he is gagged or has his mouth full, the power doesn't work.

Incantations is worth -1/4 in most cases, or -1/2 if the character must Incant continuously while he activates and maintains a Constant Power. While Incanting, a character cannot activate any other powers that require Incantations.

X LIMITED POWER

Value: Varies (see table)

You can use this catch-all Limitation to construct your own Limitations if you can't find one that does what you want elsewhere in this book. The Limited Power Guidelines Table provides some suggestions for determining the value of a new Limitation, and the Limited Power Examples Table provides some example. The GM must approve all such Limitations, of course.

LIMITED POWER GUIDELINES TABLE

Value Effect On Power

- -0 Power loses less than a fourth of its effectiveness, or condition is Very Uncommon (character will rarely, if ever, be limited)
- Power loses about a fourth of its effectiveness, or condition is Uncommon (character will be limited about a fourth of the time)
- Power loses about a third of its effectiveness, or condition is Common (character will be limited about a third of the time)
- Power loses about half its effectiveness, or condition is Very Common (character will be limited about half
- -11/2 Power loses about two-thirds of its effectiveness, or condition is Extremely Common (character will be limited over half the time)
- -2 Power loses almost all of its effectiveness, or condition is Ubiquitous (character will almost never get to use power)



Value: -1/2

A power with this Limitation may only be used with another power. If the other power (the "greater power") isn't being used, the character can't use the power with the Linked Limitation (the "lesser power"). The lesser power must be the one with the lower Active Point cost; if they have the same Active Point cost, pick one to be the "lesser power."

Linked only applies to and affects the lesser power. The character can use the greater power without using the lesser power if he wants; Linked doesn't restrict the greater power at all. However, he can only use the lesser power when he uses the greater power.

When a character uses Linked powers, he activates and uses both of them at the same time, as a single Action. If one of the powers would reduce the target's defenses or DCV, it applies last.

ONLY IN ALTERNATE IDENTITY

Value: -1/4

A character can only use a Power with "OIAID" while he is in his alternate identity. Obviously, only characters who maintain two distinct identities (for example, a superhero who maintains a secret identity, or some characters with shapechanging powers) can use this Limitation.

For this Limitation to be valid, the character must have some difficulty changing forms — the change must take at least a Full Phase, if not longer, and/or there must be other difficulties or ways to prevent him from changing identities.

Typically a power cannot take both OIAID and the Focus Limitation.

💢 PERCEIVABLE

Value: -1/4

If a Power is normally not perceivable (such as Mental Powers), applying this Limitation to it makes it an Obvious power (see BR 37).



RANGE LIMITATIONS

This suite of Limitations affects how Ranged powers works at Range.

No Range

Value: -1/2

This Limitation means a Ranged Power does not work at Range. The character can only use it at HTH Combat range.

Limited Range

Value: -1/4

This Limitation means a Ranged Power has less Range than normal. The GM determines the exact Range based on special effects, input from the player, and so forth.

Range Based On Strength

Value: -1/4

This Limitation means the power's range depends on the STR used to throw it (see BR 19). It's often used for grenades, throwing knives, and similar weapons.



💢 REQUIRES A ROLL

Value: -1/2

A power with Requires A Roll ("RAR") doesn't work automatically or infallibly — it's unreliable, so the character must succeed with some sort of roll to activate and/or use it. Examples include a wizard who has to successfully "cast" a spell to activate a power, armor that covers only part of the body, a martial artist who must successfully focus his ch'i to make an attack, and complicated gadgets that sometimes malfunction.

RAR comes in two forms:

Activation Roll

This form of Required Roll represents total success or failure — either the ability works or it doesn't, there's no chance for the GM to allow a partial success. The most common example is a suit of armor that partially covers the body. The character must roll the Activation Roll number or less on 3d6 each Phase he wants to use or maintain the powert (even if it's Constant).

An Activation Roll of 11- is worth a -1 Limitation. For each point you want to increase the roll by, reduce the Limitation by 1/4 (thus, -3/4 for a 12- roll, -1/4 for a 14- roll, and so on). For each point you want to decrease the roll by, increase the Limitation by $\frac{1}{4}$ (thus, $-1\frac{1}{4}$ for 10-, $-1\frac{3}{4}$ for 8-, and so on).

Requires A [Skill] Roll

This form of Required Roll uses a specified Skill — Requires A Stealth Roll, Requires A Magic Roll, or the like. It must be a Skill that costs 3 Character Points for a Characteristic-Based Roll and +2 Character Points for each +1 to the roll. It can be a standard Skill (like Stealth or Computer Programming) or some form of the Power Skill (such as Magic or Speedster Tricks). To activate the Power, the character must succeed with a Skill Roll at a penalty of -1 per 10 Active Points in the Power. Making this roll is a Zero Phase Action. Other Skill Modifiers, such as taking extra time or not having the right tools, can also affect the Required Roll.

💢 SIDE EFFECTS

Value: Varies (see table)

This Limitation means disadvantageous or harmful things happen to the character when he fails to use his Power properly. The value depends on the strength of the Side Effect.

Side Effects is usually taken for a Power which has some chance of failure — one with the Limitation Requires A Roll (in either form). Each time the character's attempt to activate or use the Power fails, he suffers the penalty for the Side Effect. The exact nature of the Side Effect is up to the player (with the GM's approval), but it must always be disadvantageous or harmful. Examples include the character taking half damage due to a "backlash" from the power, the character losing extra END, or the character becoming momentarily blind (Flashed).

A Side Effect automatically affects the character - no Attack Roll is necessary, and the character gets no defense against it.

SIDE EFFECTS

Value Side Effect $-\frac{1}{4}$ Minor Side Effect: 15 Active Points, or some other minor or trivial effect $-\frac{1}{2}$ Major Side Effect: 30 Active Points Extreme Side Effect: 60 Active Points

Modifiers

x2 value Side Effect occurs automatically whenever Power is used (or is bought for a Power

which always works)

X UNIFIED POWER 🗘

Value: -1/4

This Limitation, which must be taken for a minimum of two different powers or abilities, represents the fact that the "unified" powers are all aspects or facets of one over-arching "meta-power." That makes them particularly vulnerable to negative Adjustment Powers, such as Drain and Suppress. If a negative Adjustment Power affects any of the powers in a Unified Power suite, it affects all of them in the same amount. (The opposite is not true — if a power with Unified Power is affected by an Aid or other positive Adjustment Powers, only that single power is affected, the other powers it's unified with are not.)

LINKED EXAMPLE

Lazer wants to create a laser attack which both cuts and blinds an opponent. He buys an RKA 3d6 for 45 Character Points and a Sight Group Flash 4d6 for 20 Character Points. Since the Flash has fewer Active Points, it's the "lesser power," and Lazer applies the Linked Limitation to it. The Flash 4d6 now costs $(20/(1+\frac{1}{2})) = 13$ Character Points. Lazer can only use the Flash when he uses the RKA, but he can use the RKA without using the Flash if he prefers. When he uses both, he activates and fires them at a target at the same time as one Action. The RKA applies to the target before the Flash, since the Flash, if successful, reduces the target's DCV.

MULTIPOWERS



FLEXIBLE MULTIPOWERS

At the GM's option, characters can buy Multipowers with flexible slots. The cost of a flexible slot is the slot's Real Points divided by 5 (in other words, it's double the cost of a normal Multipower slot). If you want a Multipower with flexible slots, all slots in the Multipower must be flexible.

The benefit to having flexible slots is that the character can use two or more powers at once, with this restriction: the Active Points in all the powers in use cannot exceed the reserve cost. For example, if a character had a 90-point Multipower with flexible slots, he could use one power at 80 points of effect and one at 10, or two at 45 points of effect each, or three at 30 points of effect each, or any other combination adding up to 90.

Suppose the Energy **Projection Powers** Multipower in the main text had flexible slots. It would cost 60 + 12 + 10+6+12+8=108 Character Points. However. the character could then choose to use Flight 30m (30 points) and Blast 6d6 (30 points), or he could use Blast 5d6 Armor Piercing (31 points) and **Resistant Protection (5** PD/5 ED) (15 points) and Flight 14m (14 points). But he couldn't use Blast 8d6 (40 points) and Flight 40m (40 points), because 40 + 40 = 80, which exceeds the reserve cost of 60.

haracters use Multipowers to buy several powers which group together and draw from a common "reserve" of points. This makes those powers much cheaper, but restricts how and when the character can use them. The individual powers in a Multipower are usually referred to as "slots." Multipowers are most appropriate for Superheroic games. In Heroic games, they're usually only used to represent weapons or other pieces of equipment with multiple functions (such as a three-setting laser pistol).

A character with a Multipower has two or more powers that draw from a common pool of Character Points (known as a Multipower reserve). The character can only use one of the Multipower powers at a time.

BUYING A MULTIPOWER

To buy a Multipower, do the following:

- 1. Define the size of the Multipower reserve and pay for it in Character Points. For example, if you want a 40-point reserve, the reserve costs 40 Character Points.
- 2. Buy the slots.
 - a. No slot can have more Active Points than the Multipower reserve has points.
 - b. The cost of a slot is its Real Points divided by 10.

Here's an example Multipower for a character who has energy projection powers:

Cost Power

- 60 Energy Projection Powers: Multipower, 60-point reserve
- 6 1) Energy Bolt: Blast 12d6
- 5 2) Cutting Energy Bolt: Blast 8d6, Armor Piercing (+½)
- 3 3) Deadly Energy Touch: Ranged Killing Attack 3d6, No Range (-½)
- 6 4) Energy Boost: Flight 60m
 - 5) *Energy Shield:* Resistant Protection (20 PD/20 ED), Costs Endurance (-½)

Total cost: 84 points

As you can see, the reserve has 60 points. That means no slot in the Multipower can have more than 60 Active Points — they could have fewer than 60 Active Points (as Slot 3 does), but 60 is the maximum.

Thanks to the fact that he's bought these five powers through a Multipower, the character pays only 84 Character Points for 260 Character Points' worth of powers. However, he can only use one power at a time.

A character can never buy one Multipower in another Multipower, nor can he have a power in one Multipower add to or modify a power in another Multipower. Slots within a single Multipower cannot add together or modify each other.

Characters may not buy more than one Power in a single Multipower slot unless those Powers are Linked or the character has the GM's permission.

Characters cannot purchase Talents and Special Powers in Multipowers except with the GM's permission.

Advantages And Limitations

Advantages and Limitations apply to a slot's cost normally: Advantages increase a slot's Active Point cost, so you have to make sure it fits within the reserve amount; a Limitation reduces a slot's Real Point cost and saves points. In the example Multipower, look at Slot 2 (which has an Advantage) and Slot 3 (which has a Limitation).

Charges is an exception. If you want the whole Multipower to be usable only a certain number of times per day, apply Charges to the reserve cost. (If you want a slot to have its own specific number of uses, apply Charges to it alone.)

USING MULTIPOWERS

The only restriction on Multipowers is that a character can only use one power in a Multipower at a time. Using the example above, if the character is using his Flight, he cannot use any of his Blasts, his RKA, or his Resistant Protection — all he can do is fly. This remains true even if he uses his Flight at less than full power.

Changing the slots in a Multipower — switching from one power to another — is a Zero Phase Action (BR 92), but a character can only switch slots once per Phase.

EXAMPLE POWERS

o show you just how varied and flexible the *HERO System* can be, here are a few example abilities. (You can find more in the sidebars earlier in this chapter.) These are just examples; there may be other ways to build these abilities, or ways you can customize them by adding or removing Advantages and Limitations.

CYBERWARE

Many science fiction campaigns take place in settings featuring cyberware — special devices (or tailored tissue and organs) implanted in the body. Here's some example cyberware that might crop up in Cyber Hero or Star Hero campaigns.

Cyberware devices aren't usually built with the Focus Limitation — they're so much a part of the character that they'd require surgery to remove, so they're effectively innate abilities. However, some of them have the Limitation *Restrainable* (-½), reflecting the fact that there are some countermeasures other people can take to disable them. For example, in settings with cyberware, the police often have special electromagnetic pulse guns that can temporarily turn off some cyber-systems.

CYBEREYES

Effect: Infrared Vision, Microscopic Vision, Nightvision, Ultraviolet Vision, and Telescopic (Sight Group)

Target: Self

Duration: Persistent

Range: Self **END Cost:** 0

Description: These electronic eyes, installed in place of the character's real eyes, provide greatly aug-

mented visual perception.

Game Information:

Cost Power

Cybereyes — Thermavision: Infrared Vision
 Cybereyes — Magnification: Microscopic Vision

(10x)

Cybereyes — Nightsight: Nightvision
 Cybereyes — UV Vision: Ultraviolet Vision

9 **Cybereyes** — **Telescopic**: Telescopic (+6 versus

Range Modifier for Sight Group)

Total cost: 29 points.

CYBERGUN

Effect: RKA 2d6, Armor Piercing

Target: One character **Duration:** Instant **Range:** 300m

END Cost: 12 Charges

Description: The character has a small but powerful gun built into one of his arms. The gun's internal magazine holds twelve rounds; refilling it requires a few minutes and the removal of a plate of synthetic skin on the arm.

Game Information: RKA 2d6, Armor Piercing (+¼) (37 Active Points); Restrainable (-¼), 12 Charges (-¼). Total cost: 25 points.

EPIDERMAL PLATING

Effect: Resistant Protection (6 PD/6 ED), Perceivable

Target: Self

Duration: Persistent

Range: Self END Cost: 0

Description: Plates of tough biosynthetic material have been implanted in the charater's skin, making him more resistant to damage (and even bulletproof against small-caliber weapons). The plates are distinctive; anyone who looks at the character can see he's "plated."

Game Information: Resistant Protection (6 PD/6 ED) (18 Active Points); Required Roll 13- (-½), Perceivable (-½). Total cost: 10 points.

FINGERTIP BLADES

Effect: HKA 1d6, No STR Bonus

Target: One character
Duration: Instant
Range: Touch
END Cost: 1

Description: Small, razor-sharp, claw-like blades have been installed underneath the character's fingernails. With a simple muscular reflex he can "pop" them and attack. However, he doesn't get a bonus from STR as normal with an HKA; the blades are too small for the user's STR to have any extra effect.

Game Information: HKA 1d6 (15 Active Points), No STR Bonus (-½). Total cost: 10 points.

MUSCLE GRAFTS

Effect: +20 STR
Target: Self

Duration: Persistent

Range: Self

END Cost: 2 when used

Description: The character has had artificial muscles grafted onto his regular muscles. He's a lot stronger,

but not any tougher.

Game Information: +20 STR. Total cost: 20 points.

REFLEX ENHANCEMENT

Effect: +10 DEX
Target: Self
Duration: Persistent

Range: Self END Cost: 0

Description: The character's nervous system has been augmented with additional artificial nerves and microcomputers; this makes him much more agile and fast.

Game Information: +10 DEX (20 Active Points); Restrainable (-1/4). Total cost: 16 points.

PSIONIC POWERS

In many science fiction campaigns, and even some modern-day or fantasy games, characters can have mental powers — psionics, in gaming parlance. Here are some example psionic powers. Most have Limitations like Concentration or Extra Time to make them a little more difficult to use than Skills or weapons, which balances their greater effectiveness.

DOMINATION

Effect: Mind Control 10d6
Target: One character
Duration: Instant
Range: Line Of Sight

END Cost: 5

Description: The character can take control of another person's mind and make the victim do things he ordinarily would not

narily would not.

Game Information: Mind Control 10d6 (50 Active Points); Concentration (½ DCV; -¼), Extra Time (Full Phase; -½). Total cost: 29 points.

EMPATHIC MANIPULATION

Effect: Mind Control 12d6, Emotions Only

Target: One character **Duration:** Instant **Range:** Line Of Sight

END Cost: 6

Description: The character has the ability to manipulate other peoples' emotions. He can make a happy person sad or an enraged person calm, or cause someone to fall hopelessly in love with a person who'd ordinarily repulse them.

Game Information: Mind Control 12d6 (60 Active Points); Concentration (½ DCV; -¼), Only Affects Emotions (-½), Extra Time (Full Phase; -½). Total cost: 27 points.

MEMORY TRANSPLANTATION

Effect: Major Transform 5d6 (change target's memories), ACV, AVAD

Target: One character Duration: Instant Range: No Range END Cost: 6

Description: The character has the power to alter another person's memories. He can remove existing memories (or change them), or put false memories in the target's mind. This takes a long time, though, and the character has to touch the target.

Game Information: Major Transform 5d6 (change target's memories; heals back through a second application of this power or a like power), ACV (uses OMCV versus DMCV; +1/4), AVAD (works against Mental Defense; +0) (62 Active Points); Concentration (0 DCV; -1/2), Extra Time (1 Turn; -11/4), Limited Target (memories in the minds of sentient beings; -1/2), No Range (-1/2). Total cost: 16 points.

PSYCHIC AGONY

Effect: Mental Blast 2d6 Target: One character Duration: Constant Range: Line Of Sight

END Cost: 3

Description: The character can make the target experience intensely painful headaches and other agonizing pains. This lasts as long as the character focuses on the victim (*i.e.*, pays END to maintain the effect).

Game Information: Mental Blast 2d6, Constant (+½) (30 Active Points); Extra Time (Full Phase; -½). Total cost:

20 points.

PSYCHIC INVISIBILITY

Effect: Invisibility to Sight Group, Only Versus Beings With

Minds
Target: Self
Duration: Constant
Range: Self
END Cost: 2

Description: The character can make himself invisible by "erasing" himself from the perceptions of those around him. But this only works on beings with minds; if he's filmed with a camera or the like, he shows up normally

Game Information: Invisibility to Sight Group (20 Active Points); Only Versus Beings With Minds (see text; -½). Total cost: 13 points.

PSYCHOKINETIC BLAST

Effect: Blast 8d6, ACV Target: One character Duration: Instant Range: Line Of Sight

END Cost: 4

Description: The character can project from his brain a blast of pure psychokinetic force strong enough to injure other people, break down doors, and so forth.

Game Information: Blast 8d6, ACV (uses OMCV versus DCV; +0) (40 Active Points); Concentration (½ DCV; -1/4), Extra Time (Full Phase; -1/2). Total cost: 23 points.

SPELLS

Many types of gaming campaigns, particularly Fantasy Hero games, feature magic. Here are some example spells that characters could cast. You can find more spells on BR 126 as part of the character sheet for Valerius the Harper.

The way you create spells in the *HERO System* varies depending on how the magic system for the world works. These spells are for a magic system that requires all spells to have the following Limitations: OAF (Wizard's Staff; -1), Gestures (-¼), Incantations (-¼), and Requires A Magic Roll (-½) (the Magic Skill is a form of the Power Skill). Similarly, all these spells take at least a Half Phase Action to cast; that's a standard rule in most Fantasy Hero games.

GIANT'S STRENGTH SPELL

Effect: Aid STR 10d6 **Target:** One character

Casting Time: Full Phase (Attack Action)

Casting Procedures: Focus, Gestures, Incantations

Duration: Instant **Range:** Touch

Magic Roll Penalty: -6

END Cost: 6

Description: This spell confers titanic strength on the recipient. The strength only lasts for a short while (it wears off at the rate of 5 Character Points' worth per Turn, like most Aids).

Game Information: Aid STR 10d6 (60 Active Points); OAF (Wizard's Staff; -1), Extra Time (Full Phase; -½), Gestures (-½), Incantations (-½), Requires A Magic Roll (-½). Total cost: 17 points.

HEALING-SPELL

Effect: Healing 4d6 **Target:** One character

Casting Time: Half Phase (Attack Action)

Casting Procedures: Focus, Gestures, Incantations

Duration: Instant
Range: Touch
Magic Poll Benelty:

Magic Roll Penalty: -4

END Cost: 4

Description: This spell allows the caster to heal the inju-

ries he or another person suffers.

Game Information: Healing 4d6 (40 Active Points); OAF (Wizard's Staff; -1), Gestures (-1/4), Incantations (-1/4), Requires A Magic Roll (-1/2). Total cost: 13 points.

LIGHTNING BOLT

Effect: RKA 3d6, Armor Piercing

Target: One character

Casting Time: Half Phase (Attack Action)

Casting Procedures: Focus, Gestures, Incantations

Duration: Instant **Range:** 450m

Magic Roll Penalty: -6

END Cost: 6

Description: By uttering the mystic words and making the proper arcane gestures, the caster can blast his foes with a powerful bolt of lightning.

Game Information: RKA 3d6, Armor Piercing (+1/4) (56 Active Points); OAF (Wizard's Staff; -1), Gestures (-1/4), Incantations (-1/4), Requires A Magic Roll (-1/2). Total cost: 19 points.

MAGEHAND

Effect: Telekinesis (10 STR), Fine Manipulation

Target: Self One character

Casting Time: Half Phase (Attack Action)

Casting Procedures: Focus, Gestures, Incantations

Duration: Constant **Range:** 150m

Magic Roll Penalty: -2

END Cost: 2

Description: This simple but effective spell allows a wizard to move and manipulate objects without having to physically touch them. It uses the optional Fine Manipulation ability for Telekinesis.

Game Information: Telekinesis (10 STR), Fine Manipulation (25 Active Points); OAF (Wizard's Staff; -1), Gestures (-¼), Incantations (-¼), Requires A Magic Roll

(-1/2). Total cost: 8 points.

MAGEWALKING

Effect: Teleportation 30m

Target: Self

Casting Time: Half Phase (Attack Action)

Casting Procedures: Focus, Gestures, Incantations

Duration: Instant **Range:** Self

Magic Roll Penalty: -3

END Cost: 3

Description: This spell creates a mystic portal that passes over the caster, transporting him up to 30m away from his current position without his having to physically pass through the intervening space.

Game Information: Teleportation 30m (30 Active Points); OAF (Wizard's Staff; -1), Gestures (-¼), Incantations (-¼), Requires A Magic Roll (-½). Total cost: 10 points.

MYSTIC BOLT

Effect: RKA 2d6, No Range Modifier

Target: 1m Radius Area

Casting Time: Half Phase (Attack Action)

Casting Procedures: Focus, Gestures, Incantations

Duration: Instant **Range:** 300m

Magic Roll Penalty: -5

END Cost: 5

Description: This spell fires a bolt of mystic force at a target point. All characters at the target point and within 1m of it take the damage. The spell has a range of 300m and suffers no Range Modifier penalties.

Game Information: RKA 2d6, Area Of Effect (1m Radius; +½), No Range Modifier (+½) (52 Active Points); OAF (Wizard's Staff; -1), Gestures (-¼), Incantations (-¼), Requires A Magic Roll (-½). Total cost: 17 points.

PELESPAR'S PHANTASMS

Effect: Sight and Hearing Group Images, -4 to PER Rolls

Target: 8m Radius

Casting Time: Half Phase (Attack Action)

Casting Procedures: Focus, Gestures, Incantations

Duration: Constant **Range:** 270m

Magic Roll Penalty: -3

END Cost: 3

Description: Created by the famed sorcerer Pelespar centuries ago, this spell allows the caster to weave potent illusions capable of fooling both eye and ear (though they have no smell, and are intangible to the touch). It uses the optional rule allowing Images to affect more than one Sense Group.

Game Information: Sight and Hearing Group Images, -4 to PER Rolls, Area Of Effect (8m Radius; +½) (34 Active Points); OAF (Wizard's Staff; -1), Gestures (-½), Incantations (-½), Requires A Magic Roll (-½). Total cost: 11 points.

Enchanted Items

Campaigns that feature spells often feature enchanted items as well. Enchanted items possess wondrous magical powers that help characters on their adventures. Here are a few examples.

CAT'S-FOOT BOOTS

Effect: Invisibility to Hearing Group

Target: Self
Duration: Constant
Range: Self
END Cost: 0

Description: These enchanted boots allow the wearer to walk as softly and silently as a cat. He can still make other forms of noise, though — people can hear him if he talks, bumps into something, and so forth.

Game Information: Invisibility to Hearing Group, Reduced Endurance (0 END; +½) (15 Active Points); OIF (-½), Only Applies To Walking (-1). Total cost: 6 points.

GAUNTLETS OF STRENGTH

Effect: +20 STR

Target: Self

Duration: Persistent

Range: Self END Cost: 0

Description: These seemingly ordinary leather gloves increase the wearer's Strength, often making him as strong as an ogre or troll as long as he wears them.

Game Information: +20 STR, Reduced Endurance (0 END; +½) (30 Active Points); OIF (-½). Total cost: 20 points.

MAGIC SWORD

Effect: HKA 1d6, Armor Piercing and +3 OCV and Images (create light)

Target: One character Duration: Instant

Range: Touch **END Cost:** 0

Description: Enchanted blades, hammers, axes, and other weapons are a staple of Fantasy literature. This writeup represents a fairly standard magical longsword — it can cut through armor more easily than a normal blade, is mystically accurate, and gives off a glow that can light the bearer's way through dark places.

Game Information:

Cost Power

- Magic Sword: HKA 1d6 (up to 2d6 with STR), Armor Piercing (+¼), Reduced Endurance (0 END; +½); OAF (-1)
- 3 Magic Sword's Accuracy: +3 OCV with HKA; OAF (-1)
- Magic Sword's Glow: Sight Group Images, Area Of Effect (4m Radius; +¼), Reduced Endurance (0 END; +½); OAF (-1), No Range (-½), Only To Create Light (-1)

Total cost: 21 points.

WAND OF LIGHTNING BOLTS

Effect: RKA 3d6, Armor Piercing

Target: One character
Duration: Instant
Range: 450m
Charges: 30 Charges

Description: This wand, made of silver and tipped with a small emerald, projects a powerful bolt of lightning when the user speaks or thinks a mystic command

Game Information: RKA 3d6, Armor Piercing (+¼), 30 Charges (+¼) (67 Active Points); OAF (-1). Total cost: 33 points.

WINTERWOOD STAFF

Effect: Various ice- and cold-based powers

Target: Varies

Duration: Varies

Range: Varies

Charges: 30 Charges for entire Multipower

Description: This staff, made from the heartwood of an oak tree killed in a winter storm, can create several magical effects involving ice, snow, or cold.

Game Information:

Cost Power

- 22 **Winterwood Staff:** Multipower, 60-point reserve, 30 Charges for entire Multipower which Never Recover (-1¾), OAF (-1)
- 3u 1) **Ice Blast I:** Blast 12d6; OAF (-1)
- 3u 2) Ice Blast II: Blast 6d6, Area Of Effect (20m Cone; +1); OAF (-1)
- 3) Blizzard: Change Environment, -3 to Sight Group PER Rolls, Area Of Effect (32m Radius; +1); OAF (-1)
- 1u 4) **Icy Sheet:** Change Environment, -4 to DEX Rolls to move on the sheet, Area Of Effect (16m Radius Surface [of the ground]; +1), Personal Immunity (+½); OAF (-1)
- 2u 5) **Hailstorm:** Blast 6d6 (physical), Area Of Effect (6m Radius; +½); OAF (-1)

Total cost: 32 points.

SUPERPOWERS

Comic book superheroes and supervillains possess superpowers — wondrous abilities far beyond those of ordinary people. Here are just a few examples.

AQUA-FORM

Effect: Desolidification

Target: Self
Duration: Constant
Range: Self
END Cost: 2

Description: The character has the power to transform his body into water. While in water form, he's immune to most attacks (except for fire/heat, cold, Mental Powers, and Flashes) and can move (seep) through solid objects (such as walls), but cannot affect the solid world.

Game Information: Desolidification (affected by Fire/ Heat and Cold attacks), Reduced Endurance (½ END; +⅓). Total cost: 50 points.

ICY PRISON

Effect: Entangle 6d6, 6 PD/6 ED, Vulnerable (fire/heat)

Target: One character Duration: Instant Range: 600m END Cost: 6

Description: The character can encase his foes in solid blocks of ice. Fire and heat attacks are especially effective at freeing the trapped person.

Game Information: Entangle 6d6, 6 PD/6 ED (60 Active Points); Vulnerable (Entangle takes x2 damage from Fire/Heat attacks; -1). Total cost: 30 points.

POWER BLAST

Effect: Blast 10d6
Target: One character
Duration: Instant
Range: 500m
END Cost: 5

Description: The character can project a powerful blast of energy to injure his foes, smash through walls, and

so forth.

Game Information: Blast 10d6. Total cost: 50 points.

POWER STAFF

Effect: A selection of Energy Powers

Target: Varies

Duration: Varies

Range: Varies

END Cost: Varies

Description: The character possesses an artifact of great power — a Power Staff created by the super-science of a benevolent alien species. With it he can project blasts of power, fly, protect himself, and so forth... but if he's not careful, his enemies can take it away from him!

Game Information:

Cost Power

- 27 1) **Power Staff Power Blast I:** Blast 12d6; OAF (-1), Unified Power (-¼)
- 27 2) **Power Staff Power Blast II:** RKA 4d6; OAF (-1), Unified Power (-1/4)
- 27 3) **Power Staff Power Shackles:** Entangle 6d6, 6 PD/6 ED; OAF (-1), Unified Power (-1/4)
- 27 4) **Power Staff Energy Hand:** Telekinesis (40 STR); OAF (-1), Unified Power (-1/4)
- 22 5) **Power Staff Power Shield:** Resistant Protection (20 PD/20 ED); OAF (-1), Costs Endurance (-½), Unified Power (-½)
- 27 6) **Power Staff Power Flying:** Flight 40m, Reduced Endurance (0 END; +½); OAF (-1), Unified Power (-½)

Total cost: 157 points.

PROBABILITY MANIPULATION

Effect: Luck 12d6
Target: Special
Duration: Constant
Range: Self

END Cost: 6 (and 6 Charges)

Description: The character has the power to manipulate probabilities and change events in his favor — though he can't fully control what happens when he exerts this ability. In game terms, up to six times per day the character can activate Luck 12d6; as usual, the GM determines the exact effects of the Luck roll (if the character gets any 6s).

Game Information: Luck 12d6 (60 Active Points); Costs Endurance (to activate; -1/4), 6 Charges (-3/4). Total cost: 30 points.

X-RAY VISION

Effect: X-Ray Vision

Target: Self
Duration: Constant
Range: Self
END Cost: 1

Description: The character has the power to see through walls and the like. Unlike normal senses, using this

one can tire him out.

Game Information: X-Ray Vision (15 Active Points); Costs Endurance (-½). Total cost: 10 points.

DMPLIGATIO

haracters have weaknesses as well as strengths; you need both to create an interesting, well-rounded individual. In HERO System, you represent a character's weaknesses with Complications. Complications help develop a character's background and personality, and provide the GM with interesting ideas for adventures. They're as important a part of a character as his Powers or Skills.

As discussed on BR 14, characters have to take a certain amount of Character Points' worth of Matching Complications to get their full Total Points: 75 Character Points' worth for Superheroic characters; 50 Character Points' worth for Heroic characters. (You can take more points' worth of Complications for a character if you want, but that

> **COMPLICATIONS SUMMARY TABLE**

Disadvantage	Name
--------------	------

Accidental Change

Character sometimes involuntarily changes between two forms or identities

Description

Dependence

Character suffers harm if he does not regularly have some

substance or item

Dependent NPC

Character must protect/help an NPC who often gets into

trouble

Distinctive Features

Character has an unusual, distinctive feature

Enraged/Berserk

Character sometimes loses control of himself

Hunted

Character is pursued by an

Negative Reputation

Character is known for some negative quality

Physical Complication

Character suffers from some

Psychological

Complication

handicap

Rivalry

Character competes with a

rival

Social Complication

Character's ability to interact with society is restricted

Susceptibility

Character takes damage when

exposed to some

normally harmless substance

or effect

Unluck

Character is unlucky

Vulnerability

Character takes extra damage from some type of attack

doesn't give you more Total Points to spend on that character.)

All Complications are subject to the Basic Law of Complications:

A Complication which isn't a Complication isn't worth any points!

None! For example, if a PC takes Physical Complication: No Legs, and then buys Extra Limbs (legs), he doesn't get the Complication points. Similarly, if a character takes Hunted: Trolls 11- when trolls don't exist in the campaign world, it's not worth any points. The GM has to approve all Complications.

You cannot reduce the value of a Complication below 0, even if it has negative modifiers.

COMPLICATION FREQUENCY

The value of many Complications depends on how often they affect the character or come into play. The more common they are, or the more frequently they factor into the campaign, the more they're worth. The accompanying Complication Frequency Table provides some guidelines for the GM regarding how often a Complication of a given frequency should affect the character or become a part of game play.

COMPLICATION FREQUENCY TABLE

Frequency

Uncommon or Infrequently

Common or Frequently

Very Common or physical handicap Very Frequently

Character suffers from some mental or emotional

Extremely Common or All The Time

The Complication affects the character, or comes into play, about

once every five game sessions or so The Complication affects the character, or comes into play, about once every three or four game

sessions

The Complication affects the character, or comes into play, about once every other game

session

The Complication affects the character almost every single game

CHARACTER **COMPLICATIONS DESCRIPTIONS**

(X) ACCIDENTAL CHANGE

A character with this Complication has at least two forms or identities and sometimes accidentally or involuntarily changes between them. Examples include a character who's a werewolf and changes to wolfman form during the full moon. The value depends on how frequently the phenomena that triggers the change occurs, and the chance (expressed as a 3d6 roll) that the change occurs (see the accompanying table).

Every Phase a character is exposed to the circumstances that cause his change, he rolls 3d6. If he rolls less than the listed number, he changes. He cannot change back until the circumstances which caused the change have altered.

ACCIDENTAL CHANGE

Value 5 10	Circumstances Uncommon Circumstance Common Circumstance
15	Very Common Circumstances
Value +0	Chance To Change Infrequently (8-)
+5	Frequently (11-)
+10	Very Frequently (14-)
+15	Always
Evennlee	

Examples

Blood: Accidental Change 14- when character sees or smells blood (Uncommon): 15 Character Points.

Lunar Change: Accidental Change Always when character experiences stress under a full moon (Uncommon): 20 Character Points.

DEPENDENCE

A character with this Complication is dependent on a certain substance or item. If he cannot get it, he suffers negative effects, possibly even injury or death. Examples include a character with a drug addiction or an aquatic superhero who has to return to the sea every hour.

The value of Dependence depends on three things. The first is the commonality of the substance the character needs is. The rarer the substance, the more the Complication is worth.

The second is what effect being deprived of the substance has. It could inflict damage, cause the character's powers to function poorly, or make the character incompetent or weak.

The third is how long the character can remain away from the substance before he suffers the effects of deprivation. The longer he can go without it, the less his Dependence is worth.

DEPENDENCE

Value 5	Dependent Substance is Very Common/Easy To Obtain
10	Common/Difficult To Obtain
15	Uncommon/Extremely Difficult To Obtain
	,
Value	Effect Damage: The character takes damage per time increment
+5	1d6
+10	2d6
+15	3d6
+5	Character's powers acquire 14- Activation Roll
+10	Character's powers acquire 11- Activation Roll
+5	Incompetence: -1 to all Skill Rolls and related rolls per time increment
+5	Weakness: -3 to all Characteristics per time increment
Value	Time Before Suffering Effects
+25	Segment
+20	Phase
+15	Turn
+10	1 Minute
+5	5 Minutes
+0	20 Minutes
-5	1 Hour
-10	6 Hours
-15	1 Day
and so fo	orth (see Time Chart, page 22)
Examples Spare Par	ts (character must replace the rare high-tech parts

in his armor with new ones every day, or it begins to suffer malfunctions resulting in an 11- Activation Roll for Powers derived from the armor) (Uncommon): 10 Character Points.

Recharging (character must recharge his powers with his "mystic battery" every day or suffer Weakness) (Very Common): O Character Points.

💢 DEPENDENT NON-PLAYER **CHARACTER**

A character with this Complication has a nonplayer character friend, companion, or associate who often gets into trouble, requiring the character to protect or save him. Examples include a "significant other" who always seems to get into trouble, a weak, elderly relative the character looks out for, or an inquisitive pet.

The value of this Complication depends upon two factors: first, how competent the DNPC is in relation to the character; second, how often the DNPC becomes involved in the character's adven-

A DNPC is a Complication. He might help the character once in a while, but mostly he causes trouble. If a "DNPC" is too helpful, the character should buy him as a Contact or Follower instead (see Perks, BR 31).

80 ■ Character Creation Hero System 6th Edition

DEPENDENT NPC

Value	The DNPC is
10	Incompetent (-20 points or lower)
5	Normal
0	Slightly Less Powerful than the PC
-5	As powerful as the PC
-5	DNPC has useful noncombat position or skills
+5	DNPC is unaware of character's adventuring career/Social Complication: Secret Identity
Value	Appearance
+5	Infrequently
+10	Occasionally

+15 **Examples**

Frequently

Nosy Old Mrs. McCreedy: DNPC (character's landlord): Frequently, Incompetent, Unaware of character's Social Complication (Secret Identity): 30 Character Points

Lady Riselda: DNPC (the Baron's lovely young daughter with a knack for getting into trouble): Frequently, Normal, Useful Noncombat Position: 15 Character Points

🕱 DIS1

DISTINCTIVE FEATURES

A character with this Complication has some easily recognizable feature(s) which are difficult to conceal. Examples include distinctive appearances (bright red hair, a facial scar, unusual height, a strange voice), an aura of mystic power, a uniform, or the like.

The value of Distinctive Features depends on three factors: how easy the feature is to conceal; how strong a reaction the feature tends to provoke in others; and senses can detect the feature.

Distinctive Features is a *Complication*. If having a distinctive appearance doesn't inconvenience or hinder the character somehow, it's not worth any points.

DISTINCTIVE FEATURES

Value	Concealability
5	Easily Concealed
10	Concealable (with Disguise Skill or major effort)
15	Not Concealable
Value	Reaction
+0	Feature is Noticed and Recognizable
+5	Feature is Always Noticed and Causes Major Reaction or Prejudice
+10	Feature Causes Extreme Reaction (abject fear, unabiding lust, utter disgust)
Value	Sensing
Value -0	Sensing Feature Detectable By Commonly-Used Senses (Sight, Hearing) and/or By Virtually Everyone
	Feature Detectable By Commonly-Used Senses (Sight, Hearing) and/or By
-0	Feature Detectable By Commonly-Used Senses (Sight, Hearing) and/or By Virtually Everyone Feature Detectable By Uncommonly-Used Senses (Smell, Touch, Taste) and/or

Examples

Mystic Aura: Not Concealable (Always Noticed; Detectable Only With Unusual Senses): 10 Character Points.

Uniform: Easily Concealed (Noticed and Recognizable): 5 Character Points

Hideously Scarred: Concealable With Effort (Always Noticed): 15 Character Points

ENRAGED/BERSERK

Value	Circumstances
5	Uncommon circumstance
10	Common Circumstances
15	Very Common Circumstances
+10	Berserk
Value	Chance to Become Enraged
+0	8-
+5	11-
+10	14-
Value	Chance to Recover
+0	14-
+5	11-
+10	8-
Examples	Trance: Enraged: in combat (Very Common), go 11-,
	-: 25 Character Points
Feeding Frenzy: Berserk: at the sight/smell of blood (Common), go 11-, recover 8-: 35 Character Points	

X ENRAGED/BERSERK

A character with this Complication loses control of himself when confronted by certain situations or stimuli. The value depends on three factors: the commonality of the phenomena that triggers the character's rage; how easily the character becomes Enraged/Berserk; and how easily the character "snaps out of it" and returns to his senses.

When a character encounters the phenomena that Enrages him (or makes him Berserk), roll 3d6. If the roll is less than his chance to become Enraged/Berserk, the Complication takes effect. He can roll to return to his senses whenever he defeats a foe, runs out of END, or someone tries to snap him out of it. If he rolls less than or equal to his chance to recover, he's back to his normal self; otherwise, he remains Enraged/Berserk.

An Enraged character mindlessly attacks the individual (or object) that Enrages him. He cannot try to defend himself, take any defensive actions, or do anything other than attack that person (or object). Furthermore, he must use his most familiar or often used offensive power at full strength against the target.

A Berserk character is like an Enraged character, but with one important difference: he attacks the nearest target, not necessarily the one that angers him. This makes him a danger to his friends and teammates.

(X) HUNTED

A character with Hunted is pursued by some person or group. His Hunter may show up during adventures and try to harm or hinder him.

The value of a Hunted depends on three factors. The first is how capable, competent, and dangerous the Hunter is relative to the character (this includes not just combat abilities, but the Hunter's power to investigate the character or otherwise interfere with his life). The second factor is how often the Hunter tends to show up. The third factor is what the Hunter intends to do to the character — watch him, mildly punish him, or harshly punish him.

Value	Capabilities Hunter is Less Powerful than PC
5 10	Hunter is As Powerful as PC
15	Hunter is More Powerful than PC
+5	Hunter has extensive Non-Combat Influence (NCI)
+5 -5	Hunter is limited to a certain geographical area
+5	PC has a Social Complication: Public Identity or is otherwise very easy to find
Value	Appearance
+0	Infrequently
+5	Frequently
+10	Very Frequently
Value	Motivation
-10	Watched: Hunter is only Watching the character
-5	Hunter desires to Mildly Punish the character (deportation, fining, question, theft of possessions)
-0	Hunter desires to Harshly Punish the character
Evamplee	(imprison, enslave, kill)

Hunted by The Police: (Frequently, More Powerful, NCI, Limited Geographical Area, Imprison): 20 Character Points

Hunted by VIPER: (Infrequently, More Powerful, NCI,

Kill/Imprison): 20 Character Points

Hunted by Private Detective: (Frequently, Less Powerful, Watching): 0 Character Points

Additionally, some Hunteds get extra points for having extensive "Non-Combat Influence" (such as the ability to make the IRS audit the character). This most often applies to the police and like organizations. Some Hunters are worth fewer points because they only operate in a certain geographic area; the character can avoid them by avoiding that

NEGATIVE REPUTATION

A character with Negative Reputation is viewed in an unfavorable light. For example, he could be considered dangerous, violent, a racist, or easily tricked or fooled. The value depends on how often other people recognize or remember the character based on his negative Reputation.

NEGATIVE REPUTATION

Value 5	Recognized Infrequently
10	Frequently
15	Almost always
-5	Reputation Is Known Only To A Small Or Limited Group
Evamnles	

Negative Reputation: Racist, Frequently: 10 Character Points **Negative Reputation:** Untrustworthy, Very Frequently: 15 **Character Points**

(X) PHYSICAL COMPLICATION

A character with this Complication has a physical problem which hampers him, such as blindness, a weak arm, or being so large and heavy he can't ride in cars. The value depends on how often and to what extent the problem hinders or impairs the character in the game.

PHYSICAL COMPLICATION

value	Limitation Occurs
5	Infrequently
10	Frequently
15	Very Frequently
20	All the Time
Value	Limitation Impairs
+5	Slightly
+10	Greatly
+15	Fully

Examples (see also page 86)

No Hands: (All The Time, Fully Impairing): 35 Character Points.

Missing One Eye: Lacks depth perception (1/2 OCV with all Ranged Attacks), no peripheral vision on one side (Frequently, Greatly Limiting): 20 Character Points.

PSYCHOLOGICAL COMPLICATION

A character with this Complication has a mental quirk or impairment of some sort. The value depends on how often the condition affects the character, and how much it impairs or affects him.

PSYCHOLOGICAL COMPLICATION

Situation Is

5	Uncommon
10	Common
15	Very Common
/alue +0	Intensity Moderate: Decides character's choice of targets and reaction to situations; character may only change actions if he makes an EGO Roll at +5.
+5	Strong: Character takes irrational actions con cerning the situation, may only change actions if he makes an EGO Roll.
+10	Total: Character becomes totally useless or completely irrational in the situation, and will not change his mind for any reason; EGO Roll at -5 (minimum) required to change actions (if the GM allows such a roll at all)
xamples	

Value

Code Of Chivalry: (Common, Total): 20 Character Points Code Versus Killing (Common, Total): 20 Character Points Claustrophobia: (Uncommon, Total): 15 Character Points

Overconfidence: (Very Common, Moderate):

15 Character Points

Coward: (Common, Total): 20 Character Points Vengeful: (Uncommon, Strong): 10 Character Points In Love With X (Common, Strong): 15 Character Points 82 ■ Character Creation Hero System 6th Edition



Types of Psychological Complications include:

- Codes of conduct, such as following a code of honor (e.g., chivalry, bushido, or always keeping one's word) or refusing to kill opponents
- Fears and hatreds, such as a character who's afraid of heights, or one who has a burning hatred of dwarves
- Personality traits or compulsions, a large category of negative behaviors including overconfidence, arrogance, being in love with someone, or the like.



A character with this Complication is engaged in a not-so-friendly rivalry with another character. A Rivalry may be Professional, Romantic, or both. If it's one or the other, it's worth 5 Character Points; if it's both, it's worth 10 Character Points. If the Rival is a fellow Player Character, the Rivalry is worth +5 Character Points.

X SOCIAL COMPLICATION

This Complication means the character's ability to interact with society and/or other people is somehow limited, restricted, more difficult than usual, or dangerous to him. Examples include keeping an important secret (such as a secret identity), being well-known or famous, or belonging to a disfavored minority. The value depends upon how often the restrictive circumstances occur and their effects on the character.

SOCIAL COMPLICATION

Value 5	Circumstances Occur Infrequently
10	Frequently
15	Very Frequently
Value	Effects Of Restrictions
+0	Minor (inconvenience but little danger; that which
	is taken away can, eventually, be recovered or
	restored) (character may be fired, disowned, or
	suffer other minor problems)
+5	Major (there is a risk of potential injury or extreme
	inconvenience; that which is taken away can only be
	restored with great difficulty) (character may suffer
	imprisonment, be required to undertake dangerous
	tasks, and so forth)

- +10 Severe (extreme risk of death or injury; that which is taken away cannot be restored)
- Social Complication Is Not Limiting In Some Cultures Or Societies

Examples

Secret Identity: (Frequently, Major): 15 points

Public Identity: (Frequently, Major): 15 points

Subject To Orders: (Very Frequently, Major): 20 points

Slave: (Very Frequently, Major): 20 points.

X SUSCEPTIBILITY

A character with Susceptibility takes damage from objects or effects which are harmless to most people. Examples include demons and undead suffering damage from sunlight or holy objects, or a superhero from the planet Argon suffering damage when exposed to green argonite.

SUSCEPTIBILITY

5	Uncommon
10	Common
15	Very Common
Value	Take Damage Ever
+0	Effect is instant
+15	Segment
+10	Phase
+5	Turn
0	Minute
-5	5 minutes
and so fo	orth
Value	Number Of Dice

Condition Is

Value Number Of Dice +0 1d6 +5 2d6 +10 3d6

Examples

Value

Susceptibility To Holy Ground: suffer Drain STR 2d6 + Drain CON 1d6 every Turn character is on holy or sacred ground (Uncommon): 20 Character Points

Susceptibility To Green Argonite: 3d6 damage per Phase (Uncommon): 25 Character Points

Susceptibility To Being Teleported: 3d6 damage, Instant Effect

(Uncommon): 15 Character Points

The value of a Susceptibility depends on three factors: how frequently the character tends to encounter the object or effect; how much damage he takes from it; and how quickly he takes damage.

A Susceptible character takes STUN damage with no defense immediately when exposed to the object or effect to which he is Susceptible. Thereafter, he takes damage at the time increments defined by the Complication. Once he's unconscious, he also begins to take Normal Damage BODY from the attack until he dies or is removed from the object or effect. He does not stop taking damage, and may not Recover from the damage, until the object or effect is removed.

WUNLUCK

Improbable and unlucky things happen to a character who has Unluck. Unluck is worth 5 points per 1d6 and functions like the opposite of the Luck Power (BR 55). Whenever the GM thinks it's appropriate, he has the character make an Unluck roll. Every "1" that comes up on the dice equals one level of Unluck. The more levels the character gets, the worse the fate that befalls him.

X VULNERABILITY

A character with Vulnerability takes extra damage from a particular attack form. For example, an ice elemental might be Vulnerable to fire, while a character suffering from a curse might be Vulnerable to magic. The value depends on two factors: how common or frequent the attack form is; and the multiplier applied to the damage (x1½ or x2). The multiplier applies to either the STUN and BODY of the attack; the character chooses which one when he takes the Complication (he can have it apply to both by taking Vulnerability twice). The multiplier increases the attack's damage before the character applies his defenses to reduce the damage.

VULNERABILITY

	VULNEKABILIIY
Value	The Attack is
5	Uncommon
10	Common (a group of Uncommon attacks, or a single Common attack)
15	Very Common (a group of Common attacks).
Value	Vulnerability Multiplier
+0	x 1½ (Target takes 1½x damage)
x2	x2 (Target takes 2x damage)
Example	es
Vulnerable To Sonic Attacks: (Uncommon, 2x BODY): 10 Character Points	
Vulnerable To Fire Attacks: (Common, 11/2x BODY): 10 Character Points	
Vulnerable To Physical Killing Attacks: (Very Common, 1½x STUN): 15 Character Points	

EXPERIENCE POINTS

As characters play in a campaign, they learn from things they do, mistakes they make, and people they encounter. To reflect this process of learning and development, the GM should give each character Experience Points between adventures. Experience Points work like Character Points in all ways, they're just obtained in a different way. Characters spend them to improve their existing Characteristics, Skills, and other abilities, or to buy new Skills and abilities.

The accompanying table provides guidelines for how many Experience Points to give to characters. Don't take it as an absolute; every adventure and group of characters is different, so sometimes you need to adjust the guidelines.

EXPERIENCE POINTS

Situation Base experience points for being in a scenario	Experience 1 point
Characters were on a very long, involved adventure	2 points
Adventure ran more than one session	+1 point/session
The adventure was difficult	+1 point
Characters heavily outnumbered	+1 point
Optional Guidelines	
Characters were clever, inventive, subtle, or roleplayed well	+1 point
Characters solved a mystery	+1 point
The adventure was a resounding success	+1 point
Characters roleplayed very poorly	-1 point
The adventure was a terrible failure	-1 point

SIZE TEMPLATES

haracters who can change their size at will use the Powers Growth and Shrinking to simulate that ability. But some characters, such as giants or pixies, are always larger or smaller than the *HERO System*'s defined norm of 2m tall and 100 kilograms in weight. The accompanying Templates, ranging from one-sixty-fourth normal human size to 64 times human size, represent the standard abilities and Physical Complication pertaining to various "size categories." The

listed abilities are only guidelines — a character doesn't necessarily have to take every single "Enormous" ability at full power if he's four times human size. It all depends on the form of his body, what it is that makes him big, exactly how tall he is, and other factors. The GM should review and approve unusually large or small characters to make sure their abilities and Complications properly simulate their size.

SIZE TEMPLATES (SMALLER)

Size: Small (character is about half human size)

Cost

10 Hard To Hit: +2 DCV 4 Hard To Perceive: +2 to Stealth

Total cost: 14 points

Complication: Physical Complication: Small (.5m Reach, +6m Knockback) (Infrequently, Slightly Impairing) (10 points)

Size: Diminutive (character is about one-quarter human size)

Cost

20 Hard To Hit: +4 DCV8 Hard To Perceive: +4 to Stealth

Total cost: 28 points

Complication: Physical Complication: Diminutive (25 cm Reach, +12m Knockback) (Frequently, Slightly Impairing) (15 points)

Size: Tiny (character is about one-eighth human size)

Cost

Hard To Hit: +6 DCV
 Hard To Perceive: +6 to Stealth

Total cost: 42 points

Complication: Physical Complication: Tiny (12.5 cm Reach, +18m Knockback) (Frequently, Slightly Impairing) (15 points)

Size: Minuscule (character is about one-sixteenth human size)

Cost

40 Hard To Hit: +8 DCV16 Hard To Perceive: +8 to Stealth

Total cost: 56 points

Complication: Physical Complication: Minuscule (6.4 cm Reach, +24m Knockback) (Frequently, Greatly Impairing) (20 points)

Size: Minute (character is about one-thirty-second human size)

Cost

50 Hard To Hit: +10 DCV 20 Hard To Perceive: +10 to Stealth

Total cost: 70 points

Complication: Physical Complication: Minute (3.2 cm Reach, +30m Knockback) (Very Frequently, Greatly Impairing) (25 points)

Size: Insectile (character is about one-sixty-fourth human size)

Cost

60 Hard To Hit: +12 DCV 24 Hard To Perceive: +12 to Stealth

Total cost: 84 points

Complication: Physical Complication: Insectile (1.6 cm Reach, +36m Knockback) (All The Time, Greatly Impairing) (30 points)

SIZE TEMPLATES (LARGER)

Size: Large (character is up to twice human size)

Cost	Ability
15	Greater Strength: +15 STR
5	Greater Toughness: +5 CON
5	More Impressive: +5 PRE
3	Tougher: +3 PD
3	Tougher: +3 ED
3	Greater Mass: +3 BODY
3	Greater Toughness: +6 STUN
1	Reach: Reach +1m (total of 2m)
12	Long Legs: Running +12m
6	Heavy: Knockback Resistance -6m

Total cost: 56 points.

Complication: Physical Complication: Large (+2 to PER Rolls to perceive character, +2 OCV to hit character) (Infrequently, Slightly Impairing) (10 points)

Size: Enormous (character is up to four times human size)

Cost	Ability
30	Greater Strength: +30 STR
10	Greater Toughness: +10 CON
10	More Impressive: +10 PRE
6	Tougher: +6 PD
6	Tougher: +6 ED
6	Greater Mass: +6 BODY
6	Greater Toughness: +12 STUN
3	Reach: Reach +3m (total of 4m)
24	Long Legs: Running +24m
12	Heavy: Knockback Resistance -12m

Total cost: 113 points.

Complication: Physical Complication: Enormous (+4 to PER Rolls to perceive character, +4 OCV to hit character) (Frequently, Slightly Impairing) (15 points)

Size: Huge (character is up to eight times human size)

Cost	Ability
45	Greater Strength: +45 STR
15	Greater Toughness: +15 CON
15	More Impressive: +15 PRE
9	Tougher: +9 PD
9	Tougher: +9 ED
9	Greater Mass: +9 BODY
9	Greater Toughness: +18 STUN
7	Reach: Reach +7m (total of 8m)
36	Long Legs: Running +36m
18	Heavy: Knockback Resistance -18m
22	Huge Hands And Feet: Area Of Effect (1m
	Radius; +1/4) for up to 60 STR, Reduced
	Endurance (0 END; +½)

Total cost: 194 points.

Complication: Physical Complication: Huge (+6 to PER Rolls to perceive character, +6 OCV to hit character) (Frequently, Greatly Impairing) (20 points)

Size: Gigantic (character is up to sixteen times human size)

Cost	Ability
60	Greater Strength: +60 STR
20	Greater Toughness: +20 CON
20	More Impressive: +20 PRE
12	Tougher: +12 PD
12	Tougher: +12 ED
12	Greater Mass: +12 BODY
12	Greater Toughness: +24 STUN
15	Reach: Reach +15m (total of 16m)
48	Long Legs: Running +48m
24	Heavy: Knockback Resistance -24m
30	Gigantic Hands And Feet: Area Of Effect
	(2m Radius; +1/4) for up to 80 STR, Reduced
	Endurance (0 END; +½)

Total cost: 265 points.

Complication: Physical Complication: Gigantic (+8 to PER Rolls to perceive character, +8 OCV to hit character) (Frequently, Greatly Impairing) (20 points)

Size: Gargantuan (character is up to thirty-two times human size)

Cost	Ability
75	Greater Strength: +75 STR
25	Greater Toughness: +25 CON
25	More Impressive: +25 PRE
15	Tougher: +15 PD
15	Tougher: +15 ED
15	Greater Mass: +15 BODY
15	Greater Toughness: +30 STUN
31	Reach: Reach +31m (total of 32m)
60	Long Legs: Running +60m
30	Heavy: Knockback Resistance -30m
37	Gargantuan Hands And Feet: Area Of Effect
	(4m Radius; +1/4) for up to 100 STR, Reduced
	Endurance (0 END; $+\frac{1}{2}$)

Total cost: 343 points.

Complication: Physical Complication: Gargantuan (+10 to PER Rolls to perceive character, +10 OCV to hit character) (Very Frequently, Greatly Impairing) (25 points)

Size: Colossal (character is up to sixty-four times human size)

Cost	Ability
90	Greater Strength: +90 STR
30	Greater Toughness: +30 CON
30	More Impressive: +30 PRE
18	Tougher: +18 PD
18	Tougher: +18 ED
18	Greater Mass: +18 BODY
18	Greater Toughness: +36 STUN
63	Reach: Reach +63m (total of 64m)
72	Long Legs: Running +72m
36	Heavy: Knockback Resistance -36m
90	Colossal Hands And Feet: Area Of Effect
	(8m Radius; +1/2) for up to 120 STR, Reduced
	Endurance (0 END; +½)

Total cost: 483 points.

Complication: Physical Complication: Colossal (+12 to PER Rolls to perceive character, +12 OCV to hit character) (All The Time, Greatly Impairing) (30 points)

EXAMPLE CHARACTER

im plays in a Pulp Hero game that emulates the pulp adventure magazines of the 1930s. He decides to create a classic strong-jawed, two-fisted hero. He chooses the name "Randall Irons," which has a strong, adventurous sound.

As Tim envisions him, Randall Irons is better than a normal person — stronger, smarter, tougher — but not a lot better. He's not the strongest or fastest adventurer out there; he's a well-rounded hero. So, Tim chooses the following Characteristics for Irons:

Val 15 15 18 13 13 20	Char STR DEX CON INT EGO PRE	Cost 5 10 8 3 3 10
5 5 4 4 4	OCV DCV OMCV DMCV SPD	10 10 3 3 20
6 7 35 15 32 Tota	PD ED REC END BODY STUN I Charac	4 4 3 3 5 6 teristics Cost: 110

Next, Tim gives some thought to his character's Skills. First and foremost, he wants Irons to be physically and athletically competent, so he chooses several Skills and abilities to reflect that:

Cost Skill Climbing 12 Combat Driving 12 Stealth 12 Running +2m (14m total) Leaping +4m (8m forward, 4m upward)

Tim decides that not only is Irons a good shot, but he fought in the Great War (World War I) and learned several Skills from his military experiences:

Cost	Skill
10	+2 with Firearms
4	+2 versus Range Modifier with
	Pistols
3	Fast Draw 12-
3	Navigation 12-
3	Tactics 12-
3	WE: Small Arms Blades

Since the Great War ended, Irons has traveled all over the world having adventures. Tim gives him some Skills to represent his early adventuring career:

Cost	Skill
3	Gambling 12-
2	Area Knowledge: Africa 11-
2	Area Knowledge: China 11-
2	Area Knowledge: Europe 11-
2	Area Knowledge: India 11-
2	Knowledge Skill: Legends And
	Lore 11-
1	Language: French (basic
	conversation)
1	Language: German (basic
	conversation)

Irons is supposed to be a hero of the "two-fisted" variety, so Tim needs to improve his fighting Skills a little. Tim decides Irons learned how to box before joining the Army:

1	Cost	Skill
ı	4	Martial Block
ı	3	Martial Grab
ı	4	Martial Strike
l	5	Offensive Strike

Lastly, Tim wants to give Randall Irons a special ability that sets him apart from other pulp heroes. He decides Irons has a gift for getting along with animals. Somehow, even the fiercest animals like him. He can make friends with the most vicious guard dog, stop a tiger from leaping at him, or calm down a rampaging bull elephant. Tim represents this with the Skill Animal Handler; the special effect of the Skill is "Irons has an empathic ability to make friends with many types of animals."

Cost	Skill
9	Animal Handler 16-



Tim adds up what he's spent on Skills, and gets 79. Since he spent 110 Character Points on Characteristics, that means he's spent 189 points. Unfortunately, in this game, starting characters are only built on 175 points, so Tim needs to remove 14 points from Randall Irons. He decides to get rid of the extra Running and Leaping (-4 points), the Range Skill Levels (-4 points), and the AKs of China and India (-4 points), and he reduces his Animal Handler to 15-. That gets him down to 175 points; he can buy the Skills he had to get rid of after he earns a few Experience Points.

Now Tim has to spend Irons's Complication Points — since he spent all 175 of Irons's Total Points, so he needs the full 50 Character Points' worth of Matching Complications. The first Complication is obvious: he wants Randall Irons to be a true hero, the sort of man who'll pass up an opportunity to attack a villain if he has to rescue a hostage, won't hit a lady (and treats women in general with respect), and so on. The GM accepts this as a valid Complication, so Tim notes it on his character sheet:

Val Complication

15 Psychological Complication: True-Blue Hero (Common, Strong)

15 points down, 35 to go. Tim decides Irons is the type of man who sometimes gets in over his head. He can't resist a serious challenge (even if he's outmatched) and thinks he can handle any problem — in short, he's a little too overconfident for his own good:

Val Complication

15 Psychological Complication: Overconfidence (Very Common, Moderate)

In his military and adventuring careers, Irons has made a few enemies. One is "Colonel" Bruce Forsythe, a former British military officer. Irons disobeyed Forsythe's badly-conceived orders several

times during the War, and eventually exposed Forsythe as a traitor. Forsythe escaped justice and became an adventurer, ever eager for revenge against his hated nemesis Irons. In short, Forsythe is a Hunted; he counts as "More Powerful" than Irons because he has a lot of money and contacts he can use.

Val Complication

Hunted: "Colonel" Bruce Forsythe (Frequently, Mo Pow, Capture/Kill)

That's 50 Matching Complications points' worth of Complications, so Tim's done. However, he has a few more ideas for ways to make his character's life "interesting," so he tells the GM about some other Complications he was considering that he'd like to see become a part of the game even though he doesn't need any more Complication Points.

First, Tim was thinking about a second Hunted, but one that's a little different, with a bit of a romantic twist to it. He chooses the lovely Drisana, the daughter of a rajah and criminal mastermind in India whom Irons and his friends have clashed with on several occasions. Drisana obviously has romantic feelings for Irons, and to some extent he reciprocates them... but she's her father's daughter, with criminal inclinations and a hunger for wealth and power, so it's a match that can never be (unless Irons somehow manages to reform her).

Second, Tim thinks Irons, with his good looks and winning ways, is probably something of a ladies' man. Maybe that's inspired a little jealousy in one of the other PCs. In fact, the idea of having a Rivalry with another PC appeals to Tim; it would make for great roleplaying! He approaches his friend Eric with this idea, since Eric's character, a bitter piano player named Hamilton Cross, is just the type to resent Irons's success with women. Eric likes the idea, too, so Tim tells the GM about it.

Randall Irons is now ready to play! Here's what the final character sheet looks like:

	24	NO	241		RONS		
					NON5		Skills
Val	Char	Cost		Notes	AL OLOUTU	10	+2 with Firearms
15	STR	5	12-		kg; 3d6 HTH	7	Animal Handler 15-
4.5	D.E.V	4.0	4.0	damage	9 [1]	3	Climbing 12-
15	DEX	10	12-			3	Combat Driving 12-
18	CON	8	13-	555.5		3	Fast Draw (Small Arms) 12-
13	INT	3	12-	PER Ro	II 12-	3	Gambling 12-
13	EG0	3	12-			2	AK: Africa 11-
20	PRE	10	13-	PRE Att	ack: 4d6	2	AK: Europe 11-
5	OCV	10				2	KS: Legends And Lore 11-
5	DCV	10				1	Language: French (basic conversation;
4	OMCV	3					English is Native)
4	DMCV	3				1	Language: German (basic conversation)
4	SPD	20		Phases	: 3, 6, 9, 12	3	Navigation 12-
						3	Stealth 12-
6	PD	4			6 PD (0 rPD)	3	Tactics 12-
6	ED	4		iotai: t	6 ED (0 rED)	3	WF: Small Arms, Blades
10	REC	3				Total	Powers & Skills Cost: 65
35	END	3					Cost: 175
15	BODY	5	Total ()h - ut-	wisting Oper, 440		
32	STUN	6	iotai t	Jiiaracie	eristics Cost: 110	175 20	Required Complications (50) Hunted: "Col." Bruce Forsythe (Frequently, Mo
Mov	ement:	Run	ning:		12m	20	Pow, Capture/Kill)
Cost	Powe	rs			END		Hunted: Drisana (Infrequently, As Pow, Capture)
	Martia	ıl Arts:	Boxing			15	Psychological Complication: True-Blue Hero
	Mane		ocv	DCV	Damage/Effect	10	(Common, Strong)
4	Block		+2	+2	Block, Abort	15	Psychological Complication: Overconfidence
3	Clinch		-1	-1	Grab Two Limbs, +10	10	(Very Common, Moderate)
					to STR for holding on		Rivalry: Professional and Romantic (with Hamilton
4	Cross		+0	+2	STR +2d6 Strike		Cross, another PC)
5	Hook		-2	+1	STR +4d6 Strike	Total	Complication Points: 50
						iotai	ouniphoanon runta. Ju







haracters in the *Hero System* constantly perceive things — they see, hear, and smell the world around them. In some games, they may even have exotic Senses such as "x-ray vision" or the ability to detect magic. Here's how they use those Senses.

Perception Rolls

Characters aren't always aware of everything going on around them, especially during combat. If something isn't obvious, the GM can have characters make a Perception Roll ("PER Roll"). Every character's base PER Roll is equal to 9 plus the character's Intelligence divided by 5.

Perception Roll = (9 + (INT/5)) or less

To succeed with a PER Roll, the character must roll this number or less on 3d6. The GM should apply modifiers to this roll depending on the circumstances. For example, a bright object, a loud noise, or a strong odor would provide the character with a bonus to his PER Roll, while trying to overhear a whisper or see something dark at night would probably involve a penalty.

Targeting And Nontargeting Senses

Not all Senses are equal — a normal human can learn a lot more about someone by looking at him than by smelling him. To reflect this difference, all Senses are divided into two categories: Targeting and Nontargeting.

Characters can use Targeting Senses to determine the exact location of a target in combat. For most characters, Normal Sight is the only Targeting Sense, but characters sometimes buy the Targeting Sense Modifier for other senses, or have unusual senses like Radar that are Targeting Senses (see BR 50).

Nontargeting Senses include all senses other than Normal Sight. A Nontargeting Sense only allows a character to sense the general location of a target in combat.

LACK OF SENSES IN COMBAT

If a character can use a Targeting Sense to perceive his target, he can attack with his normal OCV and DCV.

However, characters can't always perceive their opponents with Targeting Senses. For example, a character may have been blinded by a Flash, or his opponent could be Invisible. When a character cannot perceive his opponent with any Targeting Sense, he suffers modifiers to his OCV and DCV:

- In HTH Combat, the character is at ½ OCV and ½ DCV.
- In Ranged Combat, the character is at 0 OCV and ½ DCV.

Sense Groups

BR organizes senses into six Sense Groups: Hearing; Mental; Radio; Sight; Smell/Taste; and Touch. Characters have the regular five senses humans have (Normal Hearing, Normal Sight, Normal Smell, Normal Taste, and Normal Touch), plus any Enhanced Senses they buy (see BR 48). Sense Groups matter primarily when Sense-Affecting Powers (BR 40) are used in the game.

BLINDNESS AND OTHER MISSING SENSES

Here's what the standard human senses cost in *HERO System* terms:

Normal Hearing: 25 points
Normal Sight: 35 points
Normal Smell: 5 points
Normal Taste: 5 points
Normal Touch: 10 points

If a character wants to lack one of these Senses (for example, he wants to be blind or deaf), he should sell back that Sense (rather than taking a Physical Complication). If he wants one of these Senses to be impaired but not absent (for example he suffers -2 on all Hearing PER Rolls, or -3 on all Sight PER Rolls in sunlight), he can represent that with a Physical Complication.

Characters cannot use these costs for Adjustment Power purposes. A character cannot, for example, render another character blind by Draining his Normal Sight. Nor can characters buy Advantages or take Limitations for their standard Senses.

ENTERING GOMBAT

0

nce the GM decides to begin combat, matters like scale and time become very important.

COMBAT BASICS

Game Scale

The *HERO System* measures distances in meters. (One meter equals a little over one yard, or 3.3 feet.)

Combat Time

The *HERO System* divides combat time into three separate time increments: Turn, Segment, and Phase.

TURN

The basic time frame of combat is called a Turn. Each Turn equals 12 seconds of time. Each Turn a character gets to perform a number of Actions equal to his Speed, as described below.

SEGMENT

A Turn consists of 12 Segments, each 1 second long. After every Segment 12, before the next Turn begins, there is a Post-Segment 12 period which takes no time. At this time most characters automatically get to take a Recovery (see BR 104).

Who Acts First

Characters who can perform an Action in a Segment (*i.e.*, who have a Phase; see below) do so in order of their DEX values. The character with the highest DEX score goes first, the second highest goes next, and so on. Two or more characters with the same DEX who act in the same Segment should each roll 1d6; the one with the highest roll acts first. Ties should roll again.

PHASE

A Segment on which a character can act is one of his Phases. Each character has a number of Phases in each Turn equal to his SPD. For instance, a Speed 5 character has five Phases; the character can perform an Action in each Phase. The Speed Chart tells you which Segments a character's Phases occur in. Find the character's SPD on the left-hand side of the table, then read across. Each column represents one of the Segments in a Turn; the character has a Phase in each Segment marked with an X. For example, a character with a SPD of 4 has Phases in Segments 3, 6, 9, and 12.

A character's Phase begins on his DEX in each of the indicated Segments. For example, if a character has SPD 5, DEX 20, his first Phase in a Turn begins in Segment 3 on DEX 20.

In a combat featuring many characters, GMs may wish to ignore the SPD Chart to make combat go more quickly and smoothly. Simply allow each character to act once per "combat round."

THE SPEED CHART

					;	Segn	nent	s					
		1	2	3	4	5	6	7	8	9	10	11	12
	1	-	-	-	-	-	-	X	-	-	-	-	-
	2	-	-	-	-	-	X	-	-	-	-	-	X
	3	-	-	-	X	-	-	-	X	-	-	-	X
g	4	-	-	X	-	-	X	-	-	X	-	-	X
Character's Speed	5	-	-	$\widehat{X}\!$	-	$\widehat{\textbf{X}}\!$	-	-	X	-	$\widehat{\mathbf{X}}$	-	X
er's	6	-	$\widehat{\textbf{X}}\!$	-	$\widehat{(X)}$	-	X	-	X	-	X	-	X
ıracı	7	-	$\widehat{\textbf{X}}\!$	-	$\widehat{\mathbb{X}}$	-	X	$\widehat{(X)}$	-	$\widehat{\mathbf{X}}$	-	$\widehat{\textbf{X}}$	X
Cha	8	-	X	$\widehat{X}\!$	-	$\widehat{\textbf{X}}\!$	X	-	X	$\widehat{\mathbb{X}}$	-	$\widehat{\mathbb{X}}$	X
	9	-	X	X	X	-	X	X	X	-	X	X	X
	10	-	X	X	X	X	X	-	X	X	X	X	X
	11	-	$\widehat{\textbf{X}}\!$	$\widehat{X}\!$	X	$\widehat{\textbf{X}}\!$	X	$\widehat{(X)}$	X	$\widehat{\mathbb{X}}$	X	$\widehat{\textbf{X}}$	X
	12	X	X	X	X	X	X	X	X	X	X	X	X

SPEED QUICK-REFERENCE TABLE

If Your SPD Is	You Have Phases In Segments
1	7
2	6, 12
3	4, 8, 12
4	3, 6, 9, 12
5	3, 5, 8, 10, 12
6	2, 4, 6, 8, 10, 12
7	2, 4, 6, 7, 9, 11, 12
8	2, 3, 5, 6, 8, 9, 11, 12
9	2, 3, 4, 6, 7, 8, 10, 11, 12
10	2, 3, 4, 5, 6, 8, 9, 10, 11, 12
11	2, 3, 4, 5, 6, 7, 8, 9, 10, 11, 12
12	1, 2, 3, 4, 5, 6, 7, 8, 9, 10, 11, 12

ACTIONS TABLE

	Time	Move
Action	Required	Required
Brace	0 Phase	_
Grab	1/2 Phase \$*	_
Haymaker	1/2 Phase #*	_
Move By	1 Phase %	2m
Move Through	1 Phase %	2m
Set	1 Phase	_
Set and Brace	1 Phase	_
Other Combat Maneuvers		
Any action which requires an Attack Roll	½ Phase *	_
Accelerating/decelerating	0 Phase	_
Change clothes	1 Phase	_
Draw a weapon	½ Phase	
Make a Presence Attack	No Time	_
Make a roll at the GM's	No Time	
request		
Make a Skill Roll	Variable	_
Open a door	½ Phase	_
Recover from being Stunned	1 Phase	_
Shift a Multipower	0 Phase &	_
Shift Skill Levels	0 Phase &	_
Speaking (conversation)	Variable	_
Speaking (soliloguy)	No Time	_
Start a vehicle	½ Phase	_
Take a Recovery	1 Phase	_
Turn on a Power	0 Phase	_
Turn off a Power	0 Phase	_
Use more than half of your	1 Phase	Full Move
inches of movement		
Use up to half of your inches	½ Phase	Half Move
of movement		

- # Action takes place at the very end of the next Segment
- \$ A character who has made a successful Grab can squeeze the target for his normal STR damage or Throw him.
- * Attack Action the character may not per form another Action after these Actions, but may perform a Half Phase Action before these Actions.
- Move By and Move Through are usually per formed at the end of a Full Move, and thus take a Full Phase. However, a character could per form one after taking a Half Phase Action such as opening a door.
- Even though they are Zero-Phase Actions, a character can only perform these Actions once per Segment.

BEGINNING COMBAT

Combat always begins on Segment 12. This gives everyone a chance to act and then take a Post-Segment 12 Recovery. If combat begins with a Surprise attack (BR 95), the targets don't get to act on Segment 12 — the attackers get a free Action.

As in any other Segment, the character with the highest DEX goes first in Segment 12, and the GM then counts down the DEXs until no one else has a Phase. For example, if Andarra has a DEX of 15, GM the would say "DEX 19, 18, 17, 16, 15... okay, Andarra, your Action"). This is typically referred to as a having a character's DEX "come up" or "occur."

ACTIONS

As discussed above, a Phase is a Segment in which a character can act, *i.e.*, perform an Action. During a Phase, a character may perform one or more Actions, depending upon the nature of those Actions and the order in which they're performed.

There are four basic types of Actions: Full Phase; Half Phase; Zero Phase; and Actions which take no time. Attack Actions are a special type of Half Phase Action.

Full Phase Actions

Full Phase Actions take a character's entire Phase; he can do nothing else and take no other Actions that Phase. Examples of Full Phase Actions include a character using more than half of his meters of movement, taking a Recovery, recovering from being Stunned, or changing a Clip.

Half Phase Actions

Second are Half Phase Actions. These only require half a Phase to perform (in other words, a character can perform two Half Phase Actions per Phase). Half Phase Actions include a character using up to half of his meters of movement, opening a door, or making most PER Rolls or Skill Rolls (though the time on the latter can vary, depending on the Skill and the circumstances). Attack Actions are a special type of Half Phase Action (see below).

Zero Phase Actions

A character may perform as many Zero Phase Actions as he wishes at the beginning of a Phase or after performing a Half Phase Action, but not after performing an Attack Action or a Full Phase Action. Examples include activating a Power, turning off a Power, or allocating Skill Levels.

Actions Which Take No Time

As the term implies, these Actions take no time to perform — a character may perform them whenever he wishes (even on a Segment in which he doesn't have a Phase) and as often as he wishes. Examples including making a Presence Attack, making a soliloquy, or making a roll at the GM's request.

Attack Actions

Attack Actions — Actions requiring or involving any kind of Attack Roll, such as using Mind Control, using a Combat Maneuver, projecting a Blast, punching, or Blocking — are a special case. Attack Actions only take a Half Phase, but must be the last action the character performs in the Phase. A character can Half Move and then attack, but can't attack and then Half Move. Performing an Attack Action brings a character's Phase to an end — he can perform no other Actions after performing an Attack Action.

If a character performs a Combat Maneuver or other maneuver which modifies his OCV, DCV, damage done, or other factors, any modifiers from the Maneuver remain in effect from when the character performs the Maneuver until the beginning of his next Phase. Thus, a SPD 3 character who Dodges on his Phase in Segment 4 retains the Maneuver's +3 DCV bonus until the beginning of his next Phase in Segment 8.

WHO GOES FIRST?

If there's some question as to the exact timing of Actions, here's how to resolve it:

- 1. In most situations, resolve the problem with DEX Rolls the character who makes his DEX Roll by the most gets to act first; if both characters make the roll by the same amount, the Actions go off simultaneously.
- 2. If a character is Holding An Action (see below) and chooses to make a defensive action, his Action automatically occurs first, before the Action of the character attacking him.
- 3. If a character Aborts his Phase (see below), his defensive Action automatically occurs first, before the Action of the character attacking him.

HOLDING AN ACTION

A character may choose not to act when his DEX indicates his Phase begins. He may wait until a lower DEX or until some event occurs ("I wait until he strikes"; "I wait until he comes around the corner"). This is known as Holding an Action (or delaying or reserving a Phase).

A character may Hold his Action until a later DEX in one of his Phases or until a later Segment. However, he can never use a Held Action to take two Actions in one Segment — he loses any Held Action when the next Segment in which he has a Phase begins, because he can only have one Phase at a time. A character who waits a whole Turn without taking an Action still has only one Phase saved.

A character may perform a Half Phase Action and then Hold a Half Phase so he can perform a Half Phase Action later.

A character can usually use a Held Action at any time. If two characters want to perform an Action at the same time, see Who Goes First?, above.

ABORTING AN ACTION

Sometimes a character can act first to protect himself by Aborting an Action. An Action that's Aborted to always "goes first," even if an opponent is already attacking or has a higher DEX.

A character can only Abort his next Action to perform one or more of the following defensive Actions:

- Block
- Dodge
- Activating a Defense Power or any Power that provides some significant form of protection
- Switching forms, shapes, or identities to obtain more defense or protection
- Decelerating or turning while moving
- Any other Action deemed by the GM to be primarily for purposes of defending or protecting the character.

Aborting an Action requires the character's next full Phase to perform (unless the character is Holding An Action, in which case Aborting uses the Held Action). Characters who are Surprised (BR 95) ordinarily cannot Abort, but the GM may allow this.

Once a character performs an Attack Action or uses his full Phase in a particular Segment, he cannot Abort to any action until the next Segment.

Example: Lazer has DEX 20 and SPD 5. Because he has SPD 5, he has Phases in Segments 3, 5, 8, 10, and 12. Someone attacks him in Segment 6, so he decides to Abort to Dodge. This uses up his next full Phase, the one in Segment 8 — when Segment 8 rolls around, Lazer can do nothing (but at least he still has the extra DCV from the Dodge).

If Lazer was attacked in Segment 5 before DEX 20 occurred in the initiative order, he could still choose to Abort to Dodge. This would cost him his Phase in Segment 5, since he hadn't yet acted in Segment 5. If Lazer was attacked in Segment 5 after he made a Half Move and was Holding his remaining Half Phase Action, he could Abort to Dodge and sacrifice his Held Half Phase; he would not have to use up a full Phase

If Lazer made an attack on Segment 5, and someone attacked him after he used up his full Phase with his Attack Action, he could not Abort to Dodge — he would have to wait until the next Segment, Segment 6, since he's already used up his full Phase in Segment 5.

ENDURANCE COSTS IN COMBAT

Here's a quick reference to help you remember Endurance (END) costs during combat.

Strength (STR): STR costs 1 END per 10 points used (or 1 END per 5 STR in some Heroic games). For example, a superhero who uses STR 50 to punch spends 5 END to do so.

Powers: Most Powers cost 1 END per 10 Active Points in them. For example, a Blast 8d6 (40 Active Points) costs 4 END each time it's used; a Blast 8d6, Constant (60 Active Points) costs 6 END per use.

Some Powers, like Resistant Protection, Clinging, and Mind Link, do not cost END at all. See the individual Power descriptions for information (or the reference table on BR 42).

Powers that normally cost END may have the Advantage Reduced Endurance (which reduces the END cost to half or zero) or the Limitation Increased Endurance Cost (which makes them cost more END than normal).

Powers that don't normally cost END may have the Limitation *Costs Endurance*, which makes them cost END at the standard rate, and/or the Limitation *Increased Endurance Cost*, which makes them cost more END than normal.

FIGHTING

HOW YOU WANT TO ROLL DICE IN COMBAT

Here's a quick summary of the core resolution mechanics in *HERO System* combat — in other words, how you want to roll the dice when fighting.

Skill Rolls, Characteristic Rolls, and Perception Rolls: You want to roll low on 3d6; the lower the roll, the more likely you are to succeed.

Attack Rolls: You want to roll low on 3d6 to hit; the lower you roll, the more likely you are to hit your target. This applies to physical combat, mental combat, and any other type of combat.

Damage/Effect Rolls: When you're rolling the dice of damage or effect for your attack, you want to roll high. The higher you roll, the more damage you do to the target, or the greater the effect your attack has.

Ithough combat in the *HERO System* involves a lot of rules and options, it is really quite simple. Here's the basic procedure:

- 1. The player decides what Action his character will perform in the character's Phase.
- **2.** If the character attacks a target, he must make an Attack Roll to hit.
 - a. If the Attack Roll fails, the attack misses and the character's Phase ends; the GM moves on to the next character who has a Phase in that Segment.
 - b. If the Attack Roll succeeds, the character determines how much damage the attack does and/or its effect. The character's Phase then ends, and the GM goes on to the next character who has a Phase in that Segment.

All combat can be divided into two types: Hand-To-Hand Combat (HTH) and Ranged Combat. HTH Combat is combat between characters standing within Reach of another (i.e., within about 1m, unless one of them has a way to extend his Reach); typically it involves punching or melee weapons such as swords. Ranged Combat is any combat between characters who are not in HTH distance of each other; it requires weapons such as guns or bows, or Ranged Powers such as Blasts or RKAs

ATTACK ROLLS AND COMBAT VALUE

The first step in combat is to determine whether an attack hits its intended target. To do that, you need to know the attacker's OCV, the target's DCV, and the results of the attacker's Attack Roll

THE ATTACK ROLL

To determine if an attack hits its target, you make an Attack Roll using 3d6. You calculate the Attack Roll this way:

Attack Roll: Attacker's OCV + 11 - 3d6 roll = the DCV the attacker can hit

	ATTACK ROLL QUICK-REFERENCE TABLE															
							Tarç	jeťs i	DCV							
		1	2	3	4	5	6	7	8	9	10	11	12	13	14	15
	1	11	10	9	8	7	6	5	4	3	3	3	3	3	3	3
	2	12	11	10	9	8	7	6	5	4	3	3	3	3	3	3
	3	13	12	11	10	9	8	7	6	5	4	3	3	3	3	3
	4	14	13	12	11	10	9	8	7	6	5	4	3	3	3	3
	5	15	14	13	12	11	10	9	8	7	6	5	4	3	3	3
	6	16	15	14	13	12	11	10	9	8	7	6	5	4	3	3
OGV	7	17	16	15	14	13	12	11	10	9	8	7	6	5	4	3
5	8	17	17	16	15	14	13	12	11	10	9	8	7	6	5	4
	9	17	17	17	16	15	14	13	12	11	10	9	8	7	6	5
	10	17	17	17	17	16	15	14	13	12	11	10	9	8	7	6
	11	17	17	17	17	17	16	15	14	13	12	11	10	9	8	7
	12	17	17	17	17	17	17	16	15	14	13	12	11	10	9	8
	13	17	17	17	17	17	17	17	16	15	14	13	12	11	10	9
	14	17	17	17	17	17	17	17	17	16	15	14	13	12	11	10
	15	17	17	17	17	17	17	17	17	17	16	15	14	13	12	11

Example: If the attacker's OCV is 8, add 11 to that to get 19. Then roll 3d6 and subtract that from 19; this tells you the DCV the attack can hit. For example, if the roll is 11, the attacker can hit (8 + 11 - 11 =) DCV 8 or less. If the target has DCV 8 or lower, he's hit; if his DCV is 9 or higher, the attack misses.

If the attacker has OCV 7 and rolls a 9, he can hit (7 + 11 - 9 =) DCV 9 or lower.

A result of 3 on an Attack Roll always succeeds; a result of 18 always fails.

To speed play, use the accompanying chart to determine the Attack Roll.

COMBAT SEQUENCE CHECKLIST

- 1) Determine the attacker's Offensive Combat Value (OCV).
- 2) Determine the target's Defensive Combat Value (DCV). For characters, use the DCV Characteristic; an object's DCV depends on its size.
- **3)** Attacker makes an Attack Roll (3d6). He adds 11 to his OCV, then subtracts the 3d6 roll from that total. That tells him the DCV he can hit.
- 4) If the Attack Roll fails (because the target's DCV is higher than the DCV the attacker can hit), the attack misses, and the attacker's Phase ends. The GM moves on to the next character who has a Phase in that Segment
- 5) If the Attack Roll succeeds (because the target's DCV is equal to or lower than the DCV the attacker can hit), the attacker hits; determine the damage and any effects of damage. The attacker's Phase ends; the GM moves on to the next character who has a Phase in that Segment.

Calculating OCV And DCV

Obviously, the key factors in figuring out whether a particular Attack Roll succeeds and an attack hits its target are the OCV and DCV involved. A character's base OCV and DCV are Characteristics. It's called base OCV and DCV because OCV and DCV can be modified by Combat Skill Levels, the Range Modifier, Combat Modifiers, Combat Maneuvers, and other factors.

OCV CHECKLIST

- Determine base OCV.
- 2) Add any applicable Combat Skill Levels which the character wishes to use to increase his OCV.
- 3) Apply any modifiers for the particular weapon or armor being used.
- 4) Apply any modifiers for the particular Combat Maneuver or Martial Maneuver being used.
- 5) Apply any Combat Modifiers.
- 6) Apply the Range Modifier (if applicable).
- 7) Apply any other modifiers.
- 8) Apply any modifiers which halve OCV (or otherwise reduce it by a fraction or percentage).

DCV CHECKLIST

- 1) Determine base DCV.
- 2) Add any applicable Combat Skill Levels which the character wishes to use to increase his DCV.
- Apply any modifiers for the particular weapon, armor, or shield being used.
- 4) Apply any modifiers for the particular Combat Maneuver or Martial Maneuver being used.
- 5) Apply any Combat Modifiers.
- 6) Apply any other modifiers.
- 7) Apply any modifiers which halve DCV (or otherwise reduce it by a fraction or percentage).
- 8) A character's minimum DCV is 0, regardless of modifiers. Any modifiers affect a character's DCV versus both HTH and Ranged attacks.

DCV MODIFIERS TABLE

Character Is	DCV
Affected by EGO +30 Mental Illusion	1/2
Affected by PRE/EGO +20 Presence Attack	1/2
Affected by PRE/EGO +30 Presence Attack	0
Attacked from behind out of combat	1/2
Attacked from behind in combat	1/2
Braced	1/2
Bulky Focus, character is carrying	1/2
Climbing	1/2
Encumbered (depending on degree)	-0 to -5
Entangled	0
Fighting in a cluttered or cramped area	-2
Flash/Darkness/Invisibility, affected by	1/2
Grabbed by another character	1/2
Grabbing another character	1/2
In the water	-2
Intoxicated	-2
In zero gravity	1/2
Knocked Out	0
On a narrow surface (tightrope, ledge)	-2
On ice, mud, or other slippery surfaces	-1
Prone	1/2
Recovering from being Stunned	1/2
Resisting Knockback with STR	1/2
Sleeping	0
Stunned	1/2
Surprised (in combat)	1/2
Surprised (out of combat)	1/2
Taking a Recovery	1/2
Underwater	-2
Using a Bulky Focus	1/2
Using Noncombat Movement	1/2
Using a Power with Concentration	1/2

RANGE MODIFIER

When a character attacks a target at Range, the attack is subject to the Range Modifier, since it's harder to hit far-away targets. The Range Modifier Table lists the OCV penalties for different ranges.

RANGE MODIFIER TABLE

Range Within Reach (1m) 2-8m	OCV Modifier -0 -0	
9-16m	-2	
17-32m	-4	
33-64m	-6	
65-125m	-8	
126-250m	-10	
and so forth		

MENTAL COMBAT

Almost all attacks use the ordinary Attack Rolls and CV already described. However, Mental Powers use Mental Combat Value (MCV) instead of the normal Combat Value. MCV includes Offensive MCV (OMCV) and Defensive MCV (DMCV), just like CV. The Powers which use MCV are Mental Blast, Mental Illusions, Mind Control, Mind Link, Mind Scan, and Telepathy.

Substituting MCV for CV, Mental Combat works just the same as normal combat. The Attack

Roll is (OMCV + 11 - 3d6 roll = DMCV the character can hit). Apply any modifiers for Combat Skill Levels, just as normal. However, Mental Combat works on a Line Of Sight basis; if an attacker can see the target, he can attack him without suffering the Range Modifier. Typically, none of the Combat Modifiers apply either.

A character using a Mental Power uses EGO instead of DEX to determine when he acts in the Phase. If he wants to take any physical actions (such as making a Half Move) first, he must wait until his DEX comes up, move, and then use his Mental Power.

COMBAT MODIFIERS

The following situations, circumstances, and actions can affect characters' Attack Rolls.

AREA OF EFFECT ATTACK

If a character uses an Area Of Effect attack, or a Power that inherently affects an area (such as Darkness), he targets a target point or Area with it rather than a character. A target point/Area has a DCV of 3 (or 0 if the target point is adjacent — within 2m of the attacker). If the attack hits, it automatically hits everyone in the Area. If it misses, it's so far off target it hurts no one (though the GM may have it cause some collateral damage to the environment).

	COMBAT MODIFIERS TABLE		
Modifier	Notes	OCV	DCV
Area Of Effect Attack	Must hit target point's DCV (3; 0 if adjacent)	_	_
Autofire	More than one shot; 1 hit/2 points roll is made by	+0	-0
Behind Cover	By Hit Location Table or:		
	Target half hidden	-2	_
	Only target's head and shoulders visible	-4	_
Encumbrance	Attacker is weighed down	_	-0 to -5
Environmental Conditions	Various ambient conditions or situations	Varies	Varies
Off Hand	Using off hand	-3	_
Surprised	In combat	_	X½
	Out of combat, take x2 Stun	_	X½
Surprise Move	GM decides	+1 to +3	_
Target Prone	May also have Behind Cover	_	X½
Target Size	Large (up to 2x human sized)	+2	_
	Enormous (3-4x human sized)	+4	_
	Huge (5-8x human sized)	+6	_
	and so on		
	Small (down to 1/2 human sized)	-2	_
	Diminutive (down to 1/4 human sized)	-4	_
	Tiny (down to 1/8 human sized [about 1 foot])	-6	_
Unfamiliar Weapon	Character lacks appropriate Weapon Familiarity	-3	_

AUTOFIRE

Automatic weapons and Powers bought with the Advantage Autofire can fire more than one attack with a single Attack Roll. Thus, they can hit one target several times or several targets with one attack. The character declares how many shots he wants to fire, up to the maximum of five.

If a character makes an Autofire attack against a single target, he hits with one attack if he makes his Attack Roll exactly. For every full 2 points by which he makes the Attack Roll, he hits the target an additional time (to a maximum of the number of shots fired). For example, if he needed a 13- to hit his target, and rolled a 9, he would hit his target 3 times (once at 13, once at 11, and once at 9).

To use an attack with Autofire on multiple targets, a character declares the targets and counts the line of meters "connecting" all the targets. He suffers a -1 OCV penalty for each 2m in the line. He must make a separate Attack Roll for each target fired at, and each target can only get hit one time. He must fire a minimum of one shot into each 2m "area" of the line, even if no target occupies it (thus, a character with a 5-shot Autofire weapon could affect a maximum of 10m and, at most, five separate targets). If the character misses one of the targets, he may continue down the line attempting to hit other targets.

BEHIND COVER

Targets which are partly behind cover are harder to hit. If a target is half Behind Cover (like a person behind a table or leaning around a corner), the attacker suffers a -2 OCV. If only a person's head is showing (like someone peering out of a door), the attacker suffers a -4 OCV.

ENCUMBRANCE

A character who carries around heavy equipment may become encumbered, and therefore not able to fight as well. As indicated on the accompanying table, Encumbrance can affect the character's DEX-based rolls, DCV, and rate of movement, and may tire him out quickly.

ENCUMBRANCE TABLE

Total Weight Carried Up to 10%	DCV/DEX Roll -0	Movement —	END Cost per Turn
10-24%	-1	_	0
25-49%	-2	-2m	1
50-74%	-3	-4m	2
75-89%	-4	-8m	3
90-100%	-5	-16m	4

Notes

Total Weight Carried: A percentage of the total weight a character can lift, as indicated by the Strength Table (BR 18).

END Cost Per Turn: When Encumbered in combat, the character uses this much END per Turn, in addition to any other END used for STR, Powers, and the like.

ENVIRONMENTAL CONDITIONS

The Environmental Conditions Table lists some typical environmental conditions and the problems they can cause in combat. Characters can eliminate these penalties using the listed Skills or by buying the Talent Environmental Movement (BR 32).

ENVIRONMENTAL CONDITIONS TABLE

Condition	Problem; Modifiers
Climbing	Depending on the difficulty of the
	climb, reduce DCV by up to half.
Cluttered, Cramped	-2 DCV, -1 OCV (or worse) unless
	character succeeds with an Acrobat-
	ics roll.
Intoxication	-2 OCV, -2 DCV.
Narrow Surfaces	-2 DCV and -2 DC to all attacks
	unless character succeeds with an
	Acrobatics roll.
Poor Footing	-1 DCV and -1 DC to all attacks
	unless character succeeds with a
	Breakfall roll.
Water	Underwater: -2 DCV and -2 DC to
	all attacks unless character has TF:
	SCUBA.
	Standing in water: -2 DCV unless
	character succeeds with a Breakfall
7 0 "	roll.
Zero-Gravity	-3 OCV, ½ DCV, and -3 DCs unless
	character makes a PS: Zero-G
	Operations roll.

OFF HAND

A weapon used in the character's "off" hand suffers a -3 OCV penalty. The Talent Ambidexterity eliminates this penalty.

SURPRISED

This Combat Modifier applies when the character is attacked from behind, above, by an invisible attacker, from ambush, or any other situation where he is surprised by the attack. The GM decides whether a character is "surprised" based on the circumstances.

A character Surprised while out of combat is at ½ DCV and takes 2x STUN from the attack (multiply the STUN before the character applies his defenses). This includes attacks against sleeping or Knocked Out characters.

A character Surprised while in combat is at ½ DCV, but the STUN damage remains normal.

SURPRISE MOVE

A Surprise Move is any maneuver a character makes which startles an opponent, tricks an enemy or takes advantage of his unperceptiveness, or involves an unexpected action which provides the attacker with a new angle of attack. The GM should reward this sort of inventiveness on the part of the player with an OCV bonus of +1 to +3 for that attack.

AUTOFIRE EXAMPLE

Andarra fires at three rock creatures in a 10m continuous line. She suffers a -5 penalty to her OCV for firing at each target (-1 for each 2m in the line). Andarra has a base OCV of 7, modified down to 2 by the penalty. Each rock creature has a DCV of 4 (though she doesn't know that). Andarra's Attack Roll subtracts from (2 + 11 =) 13. Her first roll is a 5, so she can hit DCV 8. easily enough to hit the first rock creature (each target can only get hit once). Andarra rolls to hit the second rock creature and gets a 10, so she can only hit DCV 3 and misses it. Against the third rock creatures she rolls a 6, so she can hit DCV 7, and thus succeeds in hitting it.

98 ■ Characteristics Hero System 6th Edition

HERO SYSTEM COMBAT MANEUVERS

The full *HERO System* rules contain several more Combat Maneuvers characters can use:

Standard Combat Maneuvers:

- · Grab By
- Multiple Attack
- Shove
- Throw
- Trip

Optional Combat Maneuvers:

- Club Weapon
- Choke
- Cover
- Dive For Cover
- Hipshot
- Pulling A Punch
- Roll With A Punch
- Snap Shot
- Strafe
- Suppression Fire

Additionally, many of the Combat Maneuvers described in the *Basic Rulebook* are discussed in much greater detail in the full *HERO System* rules, with more options and variations so you can customize your character.

TARGET SIZE

Inanimate objects larger or smaller than normal human size (2m tall) are easier or harder to hit: a target 2x human size is +2 to an attacker's OCV, a target 4x human size is +4, and so on; a target ½ human Size is -2 to an attacker's OCV, one ¼ human size is -4, and so forth.

These same modifiers apply to PER Rolls made to perceive large or small objects.

UNFAMILIAR WEAPON

A character must have Weapon Familiarity with a weapon, or have paid Character Points for it, to use it properly. Otherwise, he suffers a -3 OCV penalty.

COMBAT MANEUVERS

Although the number of different ways one character can strike another in combat is nearly infinite, the differences between the vast majority of these maneuvers — in game terms — are minimal. Therefore, the BR rules define fighting with several Combat Maneuvers that cover most of the possibilities. Any character can use Combat Maneuvers, but Martial Maneuvers cost Character Points (see Martial Arts, BR 100).

Combat Maneuvers can modify the character's OCV, DCV, damage done, and/or other factors. Any modifiers from the Maneuver remain in effect from when the character performs the Maneuver until the beginning of the character's next Phase. Thus, a SPD 3 character who Dodges on his Phase in Segment 4 retains the Maneuver's +3 DCV bonus until the beginning of his next Phase in Segment 8.

Explanation Of Standard Maneuvers

BLOCK

Block allows a character to block an opponent's HTH attack and set himself up to deliver the next blow. Using a Block is an Attack Action.

A character must declare his intention to Block before his attacker makes an Attack Roll. To attempt a Block, he makes an Attack Roll against his opponent's OCV (not DCV). If successful, he Blocks the attack and takes no damage. Furthermore, if these two characters both have their next Phases in the same Segment, the character who Blocked automatically gets to act first, regardless of relative DEX (the Blocking character's opponent is delayed until after the Blocking character's DEX).

If a Block misses, the attacker still has to hit the Blocking character's DCV.

A character who successfully Blocks one attack can Block additional attacks made against him in that Segment or later Segments. Each additional roll is made at a cumulative -2 penalty (second Block -2, third Block -4, and so on). If

the character misses any of his Blocks, or takes any Action besides Blocking, he cannot Block further attacks.

BRACE

Brace allows a character to brace himself to steady his aim and improve his accuracy at range. To Brace, a character must take a Zero Phase Action to steady himself; this gives him +2 OCV only to offset the Range Modifier, but halves his DCV. Characters can combine Brace with Set.

DISARM

Disarm allows a character to knock a weapon or hand-held object out of another character's grasp. If the Attack Roll succeeds, the two characters engage in a STR Versus STR Contest: each rolls 1d6 per 5 points of STR and counts the Normal Damage BODY. If the attacker's BODY total is higher or the rolls tie, the Disarm succeeds and the target's weapon or object goes flying 1d6+1 meters in the direction of the strike (attacker's choice, within reason; the GM can modify the distance based on the circumstances). If the defender's BODY total is higher, he retains his grip on his weapon.

Recovering a Disarmed weapon typically requires a Half Phase Action to move to the weapon (possibly a Full Phase Action, if the weapon is more than a Half Move away), plus another Half Phase Action to pick it up. If the character has an appropriate form of the Fast Draw Skill and succeeds with a roll, picking up the weapon is a Zero Phase Action.

DODGE

Dodge improves a character's chances to avoid an attack by giving him +3 DCV against all attacks. Characters can Abort to Dodge. Using Dodge counts as an Attack Action.

GRAB

This Maneuver allows a character to get a hold on another character or object.

If the Attack Roll succeeds, the character has Grabbed his opponent. He can then do the following in the same Phase without making another Attack Roll:

- Squeeze the target, or smash him against something. This does the character's STR damage to the victim.
- Slam the against something (such as the ground or a wall). This does regular STR damage (STR/5 in d6 of Normal Damage) to the victim; the character retains his hold on the victim.
- Throw the target against something. This does the character's STR damage to the victim, and subjects him to the effects of a Throw (see *Martial Throw*, below), but means the character has to let the victim go.

If the character squeezes or smashes the victim, he can do the same thing in later Phases, but this requires an Attack Action and an Attack Roll.

COMBAT MANEUVERS TABLE

Maneuver	Phase	OCV	DCV	Effects
Block	1/2	+0	+0	Block HTH attacks, Abort
Brace	0	+2	1/2	+2 OCV only to offset Range Modifier
Disarm	1/2	-2	0	Disarm target, requires STR vs. STR Roll
Dodge	1/2	_	+3	Dodge all attacks, Abort
Grab	1/2	-1	-2	Grab Two Limbs; can squeeze or throw
Haymaker	1/2*	0	-5	+4 Damage Classes to any attack
Move By	1/2	-2	-2	((STR/2) + (v/10))d6; attacker takes 1/3 damage
Move Through	1/2	-v/10	-3	(STR + (v/6))d6; attacker takes ½ or full damage
Set	1	+1	+0	Take extra time to aim a Ranged attack at a target
Strike	1/2	+0	+0	STR damage or by weapon type
MARTIAL MANEUVERS				
Maneuver	Phase	OCV	DCV	Effects
Choke Hold	1/2	-2	+0	Grab, 2d6 NND (see text)
Defensive Strike	1/2	+1	+3	STR Strike
Killing Strike	1/2	-2	+0	½d6 HKA
Legsweep	1/2	+2	-1	STR +1d6 Strike; Target Falls
Martial Block	1/2	+2	+2	Block, Abort
Martial Disarm	1/2	-1	+1	Disarm, +10 STR to Roll
Martial Dodge	1/2	_	+5	Dodge, affects all attacks, Abort
Martial Escape	var	+0	+0	+15 STR versus Grabs
Martial Grab	1/2	-1	-1	Grab Two Limbs, +10 STR for holding on
Martial Strike	1/2	+0	+2	STR +2d6 Strike
Martial Throw	1/2	+0	+1	STR + v/5 Strike; Target Falls
Nerve Strike	1/2	-1	+1	2d6 NND (see text)
Offensive Strike	1/2	-2	+1	STR +4d6 Strike
Sacrifice Throw	1/2	+2	+1	STR; You Fall, Target Falls
+1 Damage Class				Adds to all Martial Maneuvers
Weapon Element				Allows use of Martial Arts with weapons

^{*} This maneuver takes one extra Segment to perform

EXPLANATION OF TERMS:

Phase: How long it takes to perform the Maneuver.

OCV: The Maneuver's modification to OCV.

Dash ("—"): Not applicable.

DCV: The maneuver's modification to the attacker's DCV.

Effects: The damage or other effect done by the Maneuver. STR means the Maneuver does STR/5 in d6 of Normal Damage.

Abort: A character can Abort to this Maneuver (see BR 93).

Before the character can squeeze, smash, or throw the victim, the victim gets a chance to break free. This requires a STR Versus STR Roll — each character rolls 1d6 per 5 points of STR and counts the Normal Damage BODY. If the attacker's BODY total is higher or the rolls tie, the victim remains Grabbed; if the victim's roll is higher, he breaks free. Attempting to break free when first Grabbed is an Action that takes no time; in later Phases, it's an Attack Action.

A Grabbed character's two arms are immobilized. He can't use most handheld weapons and Accessible Foci. If a Grabbed character has more than two manipulatory limbs (because he bought Extra Limbs), he can use the rest of them normally.

A Grabbed character has ½ DCV against all attacks. If he has a free limb or another way to make an attack, he has a -3 OCV to attack the character Grabbing him, and is at ½ OCV when attacking other characters.

A character performing a Grab is at ½ DCV against all attacks. He has his full OCV when attacking the Grabbed character, and is at ½ OCV if he attacks other characters while maintaining the Grab.

HAYMAKER

A Haymaker is basically an all-out attack — the character takes extra time to "wind up" a punch, put extra force into his Blast, aim carefully to hit a vital spot, or otherwise attack the target powerfully. It takes one extra Segment to execute — the character spends his Phase preparing, then launches the attack at the very end of the next Segment — and if the target moves during that time, or the character suffers Knockback, the Haymaker automatically fails. It adds +4 Damage Classes (BR 101) to an attack. It cannot add to other Combat Maneuvers (except for Strike).

Hero System 6th Edition

MARTIAL ARTS STYLES

Here are the Martial Maneuvers to buy if you want your character to know a particular style of martial arts. A character only has to buy at least 10 Character Points' worth of the maneuvers listed to practice that style.

Boxing: Martial Block, Martial Grab, Martial Strike, Offensive Strike

Fencing (requires a sword; each +2d6 of damage added by a Maneuver adds +1 Damage Class damage to the weapon's damage): Defensive Strike, Martial Block, Martial Disarm, Martial Strike, Offensive Strike.

Generic Martial Arts: Martial Block, Martial Dodge, Martial Strike, Martial Throw, Offensive Strike.

Jujutsu: Choke Hold, Martial Block, Martial Disarm, Martial Escape, Martial Grab, Martial Strike, Martial Throw, Sacrifice Throw.

Karate: Killing Strike, Martial Block, Martial Disarm, Martial Dodge, Martial Strike, Offensive Strike.

Kung Fu: Killing Strike, Legsweep, Martial Block, Martial Disarm, Martial Dodge, Martial Escape, Martial Grab, Martial Strike, Martial Throw, Nerve Strike, Offensive Strike.

Wrestling: Choke Hold, Martial Escape, Martial Grab, Martial Throw, Sacrifice Throw. This Maneuver allows a character to attack while doing a Full Move past his target with Running, Leaping, Swimming, Flight, or Swinging. If a Move By hits, it does half of the character's regular STR damage plus (Velocity/10)d6 Normal Damage to the target (round down when dividing velocity; characters can't add partial Damage Classes this

to the target (round down when dividing velocity; characters can't add partial Damage Classes this way). The character takes one-third of this damage himself (but may apply his defenses to it). If a Move By misses, the character keeps moving past the target to the end of his Full Move.

MOVE THROUGH

MOVE BY

Move Through allows a character to attack at the end of a Full Move with Running, Leaping, Swimming, Flight, or Swinging — he runs right into his opponent. This simulates ramming attacks, tackles, and many similar actions. If the attack hits, it does the character's regular STR damage + (Velocity/6)d6 in Normal Damage (round down when dividing velocity; characters can't add partial Damage Classes this way). The character takes half of this damage himself (but may apply his defenses to it). If a Move Through misses, the character keeps moving past the target to the end of his Full Move.

SET

This Combat Maneuver represents the effects of taking extra time to aim at a specific target, thereby improving one's accuracy. It requires a Full Phase to establish, and provides a +1 OCV bonus to all attacks against that target until the character ends the Set (which occurs if the character does anything other than aim at or attack the target, gets Stunned or Knocked Out, and so forth). A character can Set and Brace in a single Phase to get both bonuses (he also suffers both penalties).

STRIKE

This is the basic attack Maneuver. It includes attacks such as punches, kicks, elbow smashes, headbutts, attacks with weapons, firing a gun, using Attack Powers (such as Drain, Blast, Entangle, or any other power requiring an Attack Roll), and just about any other way a character can hit another character.

MARTIAL ARTS

Any character can use the basic Combat Maneuvers, but only those who have received special training, or have a particular aptitude for HTH combat, know Martial Arts. Martial Arts is a Skill characters have to purchase; see BR 28.

Defensive Strike, Martial Block, Martial Disarm, Martial Dodge, Martial Grab, Martial Strike, and Offensive Strike are similar to various Combat Maneuvers, but provide modifiers to OCV, DCV, damage done, or the like. The other Martial Maneuvers are explained below.

Choke Hold: This maneuver allows the character to Grab an opponent's head and neck and inflict NND damage (he can also keep the victim from speaking). The defense against this NND is having rigid armor on the neck, Resistant Protection PD on the neck, or Life Support: Self-Contained Breathing.

Killing Strike: This Maneuver allows the character to do Killing Damage to the target without using a weapon. It includes things like throat punches, breaking bones, snapping a victim's neck, and so on. Standard rules for HKAs and Killing Damage apply.

Legsweep: This Maneuver knocks an opponent's legs out from under him, dashing him painfully to the ground. See Martial Throw for details on the effects of Throws.

Martial Escape: This Maneuver grants a character extra STR only for breaking free from Grabs.

Martial Throw: This Maneuver allows an attacker to throw an opponent weighing no more than he can lift with his STR to the ground. This has several effects.

First, the Thrower does his STR damage to the Thrown character, plus 1d6 for every 10m of velocity the target had. If the Thrown character makes a Breakfall roll at -1 for every 2d6 of damage, he only takes half damage. In either case, the target ends up prone within 2m of the character.

Second, if the Thrower and Thrown character both have their next Phases in the same Segment, the Thrower automatically gets to act first, regardless of relative DEX (just like with a Block).

Nerve Strike: This maneuver allows a character to do NND damage by striking particularly vulnerable or sensitive parts of a target's body. The defense to the NND is rigid armor protecting his vulnerable spots or PD Resistant Protection.

Sacrifice Throw: Identical to Martial Throw, but the character performing the throw also ends up prone at the same place as the target.

Weapon Element: A character must define his Martial Arts as Barehanded or using a particular weapon. For example, Fencing is defined as using swords. Defining Martial Arts as requiring a weapon costs nothing, but the character cannot use his Martial Arts with his bare hands.

If a character defines his Martial Arts as Barehanded, he can buy Weapon Elements to allow him to also use weapons with it. A Weapon Element with a 1-point Weapon Familiarity category (BR 30) costs 1 point.

When a character uses a Martial Maneuver with a weapon, substitute the weapon's damage for "STR" listed in the Damage/Effects column. If the weapon does Normal Damage, any damage bonuses from the Maneuver add to the weapon's damage directly; if the weapon does Killing Damage, add the weapon's damage bonus dice as Damage Classes (BR 101). For example, if a sword does HKA 1d6, and a character uses it with a Martial Maneuver that does +4d6 damage, the sword does (1d6 + 4 DCs =) 2d6+1 damage. (The GM may wish to "cap" this at no more than double the base DCs of the Killing Damage.)

+1 Damage Class: Extra Damage Classes increase the damage done with Martial Maneuvers. Each one purchased applies to all of a character's Martial Maneuvers. It adds +1d6 of damage, or +5 STR, depending on the type of Maneuver.

DETERMINING DAMAGE

f an attack hits, you must determine how much damage it does. This involves rolling dice. The description of the Power, maneuver, or weapon used indicates the number of dice to roll.

Most damage in BR is one of two types: Normal Damage or Killing Damage. Normal Damage is caused by things like punches, clubs, and Blasts; it's intended primarily to Stun the target. Killing Damage is done by things like bullets, swords, and claws; it's intended to injure or kill the target.

Damage Class

To make it easy to compare different types of damage, BR uses Damage Classes, or "DCs." The accompanying table lists the DCs for Normal and Killing Damage.

Damage Classes become important when you add damage to an attack via Martial Maneuvers or the like. A Maneuver that adds +2 DCs to a weapon adds +2d6 to a Normal Damage weapon, but doesn't add that much to a Killing Damage weapon.

In some *HERO System* campaigns, the GM rules that no matter how a character adds damage to an attack, he cannot do more than double the base DCs of the attack. For example, if a character has a sword that does HKA 1d6+1 damage (4 DCs), the most damage he can do with that sword is HKA 2½d6 (8 DCs), no matter how strong or skilled he is.

DAMAGE CLASS TABLE

DC 1	Killing 1 pip	Normal 1d6
2	½d6	2d6
3	1d6	3d6
4	1d6+1	4d6
5	1½d6	5d6
6	2d6	6d6
7	2d6+1	7d6
8	21/2d6	8d6
9	3d6	9d6
10	3d6+1	10d6
11	31/2d6	11d6
12	4d6	12d6
13	4d6+1	13d6
14	4½d6	14d6
15	5d6	15d6
16	5d6+1	16d6
17	51/2d6	17d6
18	6d6	18d6
19	6d6+1	19d6
20	61/2d6	20d6
and	so forth.	

Normal Damage Attacks

Punches, blunt weapons like clubs, Blasts, and concussion explosions are Normal Damage attacks. This type of damage tends to knock an opponent out (by causing STUN damage) rather than kill him (by causing BODY damage).

For Normal Damage, the total on the dice is the amount of STUN damage the attack does. To determine how much BODY damage it does, look at the numbers rolled on the dice: a 1 is 0 BODY; a 2-5 is 1 BODY, and a 6 is 2 BODY. Thus, a 6d6 Normal Damage attack which rolls 6, 5, 4, 4, 2, and 1 does 22 STUN and 6 BODY. The number of BODY done is usually close to the number of dice rolled.

NORMAL DAMAGE

Each die for Normal Attack BODY done 1 0 (zero) 2-5 1 6 2

Killing Damage Attacks

Claws, knives, bullets, and similar attacks do Killing Damage. This type of damage is more likely than Normal Damage to kill an opponent.

For Killing Damage, the total on the dice is the amount of BODY the attack does. To determine the STUN done, the character rolls a STUN Multiplier — $\frac{1}{2}$ d6 — and multiplies the result by the amount of BODY done. For example, suppose an RKA 3d6 rolls 3 + 4 + 5 = 12. That's 12 BODY damage. Then you roll $\frac{1}{2}$ d6 for the STUN Multiplier. If it comes up 3, the attack does 36 STUN (3 x 12).

TAKING DAMAGE

Now that you know how to dish out damage, here's how to take it.

BR distinguishes between two types of defenses: Normal (which only apply against Normal Damage) and Resistant (which apply against Normal and Killing Damage). Normal Defenses include a character's natural PD and ED; Resistant Defenses include Resistant Protection, and PD and ED for which a character has bought the *Resistant* (+½) Advantage. In Heroic campaigns, Resistant Defense usually indicates some form of armor.

COUNTING THE DICE

One of the things that may slow down your HERO System combat is counting the damage dice — particularly if you're in a game where characters have high-damage attacks, such as a superhero game. Here are a few tips to make counting the damage dice quicker and easier:

- Group dice into 10s, such as 6-4, 3-3-2-2-, 5-5, and so forth. Then you can quickly add up the 10s and any remainder dice.
- When counting Normal Damage BODY, compare 6s and 1s. If they're equal, then the **BODY** damage equals the number of dice rolled (the "0 BODY" from the 1s averages out the "2 BODY" from the 6s). If you have more 6s than 1s, you do that many more points of BODY than the dice rolled; if you have more 1s than 6s. you do that many BODY less than the dice rolled.



BR also distinguishes between physical damage (such as punches, bullets, swords, falling, clubs, and so forth) and energy damage (such as fire, lasers, Blasts, and the like). Defenses usually only protect against one type of damage or the other — for example, a character's Physical Defense (PD) only works against physical attacks, and his Energy Defense (ED) against energy attacks.

- 1. If the attack does Normal Damage (fists, clubs, Blasts):
 - a. Add all applicable forms of Defense both Normal and Resistant together to determine the character's total Defense.
 - b. Subtract the character's total Defense from the STUN damage done by the attack. The remainder is how much STUN damage he suffers.
 - c. Subtract the character's total Defense from the BODY damage done by the attack. The remainder is how much BODY damage he suffers.
- 2. If the attack does Killing Damage (claws, blades, guns):
 - a. Determine how much of the character's Defense is Resistant (meaning it protects against Killing Damage). The Resistant Protection Power and defenses with the Resistant Advantage provide Resistant Defense; so does armor the character wears (chainmail or plate armor, for example).
 - b. Subtract the character's Resistant Defense from the BODY damage done by the attack. The remainder is how much BODY damage he suffers.
 - i. A character's Normal Defenses, including his PD and ED (unless modified by the Resistant Advantage), do not reduce the BODY from Killing Damage, even if he has Resistant Defenses.
 - c. Add all applicable forms of Defense both Normal and Resistant together to determine the character's total Defense. Subtract his total Defense from the STUN damage done by the attack. The remainder is how much STUN damage he suffers.
- 3. If the attack does No Normal Defense (NND) damage:
 - a. If the character has the applicable defense, he takes no damage at all.
 - b. If the character doesn't have the applicable defense, he takes all the damage.

Some Advantages, such as Armor Piercing or Hardened, may affect how damage applies to defenses.

EFFECTS OF DAMAGE

There are four major effects of damage: Stunning; Knockout; Injury; and Death.

Stunning

If the amount of STUN damage a character suffers from a single attack (after subtracting his defenses) is less than his CON, he suffers no additional effect — he just loses the STUN.

If the amount of STUN damage a character suffers from a single attack (after subtracting his defenses) is greater than his CON, he loses the STUN and is Stunned. A Stunned character's DCV instantly drops to to ½. At the end of the Segment, any of his Powers which are not Persistent, and any Skill Levels of any type, turn off. The character can do nothing until he recovers from being Stunned (though he still gets his free Post-Segment 12 Recovery).

Recovering From Being Stunned

A Stunned character must take a moment to clear his head. This is called recovering from being Stunned.

Recovering from being Stunned requires a Full Phase, and is the only thing the character can do during that Phase. A character can recover from being Stunned in the Segment in which he was Stunned if he had a Phase in that Segment and had not yet acted that Phase. When he recovers from being Stunned, the character's DCV returns to normal, but he doesn't gain back any of his lost STUN.

If a character has to recover from being Stunned in his Phase, but takes damage in that Segment prior to when his Phase begins, he cannot recover from being Stunned that Phase. He must try to do so on his next Phase instead.

Knockout

If the amount of STUN damage a character suffers from a single attack or multiple attacks (after subtracting his defenses) is greater than his STUN, he is Knocked Out. A character who is Knocked Out has OCV 0, DCV 0, and MCV 0, and any attack that hits him does 2x STUN. At the end of the Segment, any of his Powers which are not Persistent turn off.

To regain consciousness, a Knocked Out character must take Recoveries (BR 104) — in fact, that's all he can do until he wakes up (though he cannot take a Recovery in the same Segment when he was Knocked Out, even if he has a Phase). But if he's deeply unconscious, he may not get to take a Recovery every Phase (see accompanying table). When the character's Recoveries make his STUN total positive, he wakes up and can take whatever Actions he wants to. However, his END total in this situation equals his current STUN total; he's put all of his energy into waking up.

RECOVERY TIME

STUN Total How Often Character Recovers

-0 to -10 Every Phase and Post-Segment 12

-11 to -20 Post-Segment 12 only

-21 to -30 Once a minute only

-31 or more GM's option (a long time)

Injury

Characters who take BODY damage suffer appropriate injuries based on the attack being used — cuts, broken bones, wounds, burns, and other such unpleasantries.

Death

A character at or below 0 BODY is dying. He loses 1 BODY each Turn (at the end of Segment 12). Death occurs when, either due to attacks or to loss of BODY per Turn, he has lost twice his original BODY (*i.e.*, when he reaches a negative BODY score equal to his starting positive BODY).

KNOCKBACK

In some types of combat, attacks are so powerful they knock the characters all over the battlefield. To reflect this, characters can do Knockback (KB). Knockback is most appropriate for Superheroic campaigns.

To determine how much Knockback a character suffers from being hit, the attacker rolls 2d6 (+1d6 if the attack is Armor Piercing, does Killing Damage, uses Martial Arts, or the target uses Clinging; -1d6 if the target is in the air or in zero gravity). He subtracts the total rolled from the amount of BODY rolled on the attack dice.

If the result is negative, no Knockback occurs; the defender remains where he was standing before the attack.

If the result is 0, the character is Knocked Down. He must spend a Half Phase in his next Phase getting to his feet or reorienting himself.

If the result is positive, the target is Knocked Back 2m times the result. If he hits a solid object (like a wall or a tree), he takes 1d6 Normal Damage for every full 2m of Knockback taken. If he hits nothing, he lands on the ground and takes half that much Normal Damage.

RECOVERY

uring combat, a character may temporarily lose both STUN and END. To reflect the body's recuperative capacity, each character has a Recovery (REC) Characteristic.

Characters use REC to regain STUN and END. This is known as "Recovering" or "taking a Recovery." When a character Recovers, add his REC to his current STUN and END totals.



Characters get to Recover in two situations. First, after Segment 12 each Turn, all characters (even Stunned ones) get a free Post-Segment 12 Recovery. This Recovery occurs automatically (unless the character is holding his breath or deeply unconscious).

Second, a character may choose to take a Recovery as his Action in any of his Phases. Taking a Recovery is a Full Phase Action, reduces the character's DCV by half, and occurs at the end of the Segment (after all other characters who have a Phase that Segment have acted).

If a character takes damage from an attack in the Segment in which he takes a Recovery, the Recovery fails; he gets no STUN or END back and has wasted his Phase.

Holding Breath And Drowning

A character who holds his breath does not get to Recover, even on Post-Segment 12. He also expends a minimum of 1 END per Phase. If he runs out of END, he can spend STUN as END at the rate of 1d6 STUN per "2 END" used. If he runs out of STUN, he starts to lose BODY at the rate of -1 BODY per Phase until he dies.

Recovering BODY

Injured characters Recover their REC in BODY per month. The GM can apportion this BODY over the course of the month if desired. Hospital care or advanced medicine may as much as double the healing rate; poor or unsanitary conditions may as much as halve it.

PRESENCE ATTACKS

Modifier



owerful individuals are impressive — impressive enough to make others stop and listen, or even obey commands. The HERO System simulates this with Presence Attacks.

A Presence Attack is an attempt to influence one or more targets. It affects everyone who can hear it, provided it's intended for them. It can make an opponent hesitate or surrender, convince a bystander to offer assistance, intimidate a prisoner into confessing, or make someone run away in fear.

To perform a Presence Attack, a character rolls 1d6 for every 5 points of PRE he has (plus any dice added or subtracted by modifiers). Compare the total on the Presence Attack dice to the defender's PRE using the Presence Attack Table. (In some cases, the GM may let a character resist a Presence Attack with EGO instead, if it's higher.)

PRESENCE ATTACK TABLE

Presence Attack is	Effect of Attack
Target's PRE	Target is impressed. He hesitates
	enough so that the attacker may act
	before him this Phase, or receives +5
	PRE only for purposes of resisting con-
	trary Presence Attacks made that Phase.
Target's PRE +10	Target is very impressed. He hesitates
_	as above, and only performs a Half
	Phase Action during his next Phase. He
	considers very deeply what the attacker
	says, and may comply with requests
	or obey orders which seem worthwhile
	to him. He receives +5 PRE only for
	purposes of resisting contrary Presence
	Attacks made that Turn.
Target's PRE +20	Target is awed. He will not act for 1 Full
-	Phase, is at ½ DCV, and possibly will
	do as the attacker commands. If he is
	friendly, he is inspired and may follow
	the character into danger; he will comply
	with most requests and obey most
	orders. He receives +10 PRE only for
	purposes of resisting contrary Presence

Attacks made that Turn.

ally any order.

Target is cowed. He may surrender, run away, or faint. He is at 0 DCV, and will nearly always follow commands. If he is friendly, he becomes inflamed, and will follow character into any danger, comply with virtually any request, or obey virtu-

Target's PRE +30

PRESENCE ATTACK MODIFIERS

Situation or Character's Action

Mounter	Situation of Gharacter S Action
-1-2d6	Inappropriate setting
-1d6	In combat
-1d6	At a disadvantage (e.g., captured)
	Presence Attack conflicts with target's
	Psychological Complication
-1d6	Moderate Psychological Complication
-2d6	Strong Psychological Complication
-3d6	Total Psychological Complication
	Reputation Disadvantage contrary to
	Presence Attack
-1d6	8- Reputation
-2d6	11- Reputation
-3d6	14- Reputation
-4d6	Extreme Reputation
	Presence Attack agrees with target's
	Psychological Complication
+1d6	Moderate Psychological Complication
+2d6	Strong Psychological Complication
+3d6	Total Psychological Complication
+1d6	Exhibiting a Power or superior technology
+1-3d6	Violent action
+1-3d6	Good soliloquy
+1-2d6	Appropriate setting
+2d6	Target is in partial retreat
+4d6	Target is in full retreat/has been captured

EXAMPLE OF GOMBAT

ere's an example of the way combat works. It pits Defender, a superhero described on BR 122, against a supervillain named Pulsar (BR 124), who has the help of a couple of hired goons (DEX 12, SPD 3) armed with 9mm submachine guns (BR 118).

The adventure begins when Defender hears on his Communications Suite (his High Range Radio Perception) that Pulsar is robbing the First National Bank. He heads that way immediately, using his Boot-Jets (his Flight) to get there as quickly as possible.

Approaching from the air, Defender notices the bank has a skylight. He decides that's the best way to make a dramatic entrance.

SEGMENT 12

The combat begins on Segment 12, so all the characters have a Phase. Pulsar is DEX 23, Defender is DEX 25, and the thugs are DEX 12. Therefore Defender goes first, followed by Pulsar and then the thugs.

Defender makes a Half Move to fly through the skylight. Since that's pretty impressive, he decides to open with a Presence Attack (BR 105): "All right, Pulsar, you're busted! You and your boys surrender now and you won't get hurt." Defender's PRE is 20, so he gets a base Presence Attack of 4d6. The GM decides to award Defender +1d6 for his violent action and the fact that he's surprised the bad guys. On the other hand, this is a combat situation, so Defender suffers a -1d6 penalty, for a total of 4 + 1 - 1 = 4d6. He rolls the dice and gets an excellent result — 21! Pulsar has PRE 15, so he's only affected enough to let Defender go first this Segment... but since Defender is attacking first anyway, there's no additional effect. On the other hand, the goons only have PRE 10. They hesitate for a Half Phase this Phase, and so can only take a Half Phase Action.

Since the Presence Attack takes no time (BR 92), Defender still has a Half Phase left and decides to attack. He fires his Electro-Bolos at Pulsar. Defender has a base OCV of 8, and +2 Combat Skill Levels he can apply. He decides to put them both in OCV, for a final OCV of 10. Pulsar is 8m away from him, so the Range Modifier is +0. Defender rolls an 11. Subtracting that from 21 (his OCV 10, plus 11), he can hit DCV 10. Pulsar has DCV 8, so Defender hits! Now he has to roll the 6d6 for his Entangle to determine the BODY. He rolls +6, +6, +4, +6,

Now it's Pulsar's Phase. He wants to break free from the Electro-Bolos. Since he's got innate

Now the thugs act. Since Defender impressed them with his Presence Attack, they use their remaining Half Phase to run behind the tellers' counter and get Behind Cover (-2 to Defender's OCV to hit them).

That concludes Segment 12. Now everyone gets a Post-Segment 12 Recovery. No one's taken any STUN, but both Defender and Pulsar have used END, so they add their REC to their END. Since they both have high REC scores (20 and 10, respectively), and each only used 6 END, that puts them back at full END.

SEGMENTS 2, 3, AND 4

Now the next Turn begins. Pulsar has SPD 6, so he gets Phases in Segments 2, 4, 6, 8, 10, and 12. Defender has SPD 5, so he gets Phases in Segments 3, 5, 8, 10, 12. The thugs have SPD 3, so they get Phases in Segments 4, 8, and 12. (See the SPD Chart, BR 91.)

In Segment 2, Pulsar has a Phase. He decides to (a) activate his Resistant Protection (a Zero Phase Action), and (b) fire a Power Blast at Defender — his Power Blast I. He has an OCV of 8, with +3 Combat Skill Levels that he can add. Defender is 8m away from him, so the Range Modifier is -0. He decides to apply all three Levels to OCV, giving him a final OCV of 11. Defender has a DCV of 8. He doesn't know what Pulsar's OCV is (the GM keeps that information secret, of course), but he knows Pulsar is no pushover and doesn't want to take the chance of getting hit. He decides to Abort his Phase in Segment 3 so he can Dodge, which will give him +3 DCV, for a final DCV of 11.

Pulsar rolls a 13, which he subtracts from (11 + 11 =) 22 to determine that he can hit DCV 9 or less. That's a miss — Defender's Dodge has paid off!

In Segment 3, Defender has a Phase. However, he Aborted this Phase to Dodge in Segment 2, so he does not get to act. However, he retains the +3 DCV bonus from the Dodge until he gets his next Phase (in Segment 5).

In Segment 4, Pulsar and the thugs all have a Phase — good thing Defender still has that DCV bonus! Pulsar fires another Power Blast I, with the same Attack Roll. This time he rolls 11, so he can hit DCV 11 or higher, meaning he hits Defender. Now he rolls his damage: 6, 6, 5, 5, 4, 3, 3, 3, 2, 2, 2, 1. That's 42 STUN, 13 BODY. Defender has a total of 20 ED, so he takes (42-20 =) 22 STUN and (13-22 =) 0 BODY. His CON is 30, so he's not Stunned (BR 103). Now Pulsar rolls for Knockback (BR 103). Ordinarily he would roll 2d6, but Defender is flying, so he only rolls 1d6. He rolls a 5. 13 BODY - 5 = 8, so Defender gets Knocked Back $(8 \times 2 =) 16m$ — right into the wall! Pulsar rolls (16/2 =) 8d6 for Knockback damage, getting 6, 5, 4, 4, 3, 3, 1, 1 for 27 STUN, 7 BODY. Defender takes 7 STUN and 0 BODY from that, so he's lost a total of 29 STUN this Phase. He has 35 STUN normally, so he's only got 6 STUN left before he's Knocked Out.

Now it's the thugs' turn. They decide to use their submachine guns on full Autofire (5 shots) against Defender. They have OCV of 4. Defender is 32m away from them, for a Range Modifier of -4, and has DCV 11 at present. That means each of the thugs can only hit Defender by rolling a 3 (which automatically succeeds). They roll 11 and 12, so both of them miss.

SEGMENT 5

In Segment 5, Defender has a Phase. Ordinarily he would have to spend a Half Phase to "get to his feet," but the GM rules that since he's still above ground and can fly, he can combine that with a Half Move. He flies forward 20m (a Half Move), putting him 4m away from Pulsar and 12m away from the goons. He fires an Electric Blast at Pulsar with OCV 8, putting both his Combat Skill Levels into DCV (since he's so low on STUN that he doesn't dare get hit). He rolls a 10, meaning he can hit (8 + 11 - 10 =) DCV 9 or less — a hit, since Pulsar has DCV 8. For damage he rolls 6 + 6 + 6 + 5 + 5 +5+4+4+3+3+3+2=52 STUN, 15 BODY, an excellent roll. Pulsar subtracts his defenses — 17 ED + 10 ED Resistant Protection — for 25 STUN, 0 BODY. Since Pulsar only has CON 23, taking 25 STUN damage Stuns him (BR 103). At the end of this Phase, all of his powers which aren't Persistent (such as his Resistant Protection) will turn off.

Defender now rolls for Knockback. He rolls 10 on 2d6, so Pulsar takes $((15 - 10) \times 2) = 10$ m of Knockback. That Knocks him Back into the teller's counter and he takes 5d6 damage. Defender rolls 5 + 4 + 3 + 1 + 1 = 14 STUN, 3 BODY. Pulsar's natural PD and Resistant Protection are high enough (total of 23 PD) that he takes no damage from the Knockback.

At the end of the Segment, Pulsar's Resistant Protection turns off.

SEGMENT 6

The only character with a Phase in Segment 6 is Pulsar. Unfortunately, he's Stunned, so he has to spend his entire Phase recovering from being Stunned (BR 104). At the end of his Phase he becomes un-Stunned.

SEGMENT 8

In Segment 8, all four characters have a Phase. Defender (DEX 25) goes first. Since Pulsar's not yet out, he decides to fire another Electric Blast. Defender has OCV 8. Pulsar's DCV would normally be 8, but he's prone (lying on the ground), so it's halved to 4.

At this point, Pulsar does not have his Resistant Protection active — it shut off when he became Stunned. He could Abort his Phase in Segment 8 to turn it on, or to Dodge, but he's got a Psychological Complication: Overconfidence. The GM decides Pulsar's opinion is: "He can't hit me... and even if he can, I can take it!".

Defender rolls an 11, meaning he can hit DCV 8 or less, so he hits Pulsar. He rolls 6 + 5 + 5 + 4 + 4 + 4 + 3 + 3 + 3 + 2 + 1 + 1 = 41 STUN, 11 BODY. Pulsar only has his natural ED of 17, so he takes 24 STUN and 0 BODY. He had already taken 25 STUN in Segment 5, so he's now lost a total of 49 STUN. Unfortunately, he only has 40 STUN, so he's Knocked Out (BR 103). As indicated by the Recovery Table (BR 104), he's not badly Knocked Out (-9 STUN), so he gets to take a Recovery every Phase and on Post-Segment 12 (he doesn't get a Recovery this Segment, even though he has a Phase he hasn't taken yet, because this is the same Segment in which he was Knocked Out; see BR 103).



Now the thugs get to act. They try the same thing — full Autofire with their submachine guns against Defender. This time the Range Modifier is only -2 OCV, since they're 12m away from him. That means they subtract the 3d6 roll from 12, making it very unlikely they can hit Defender's DCV of 10. One rolls an 11 and misses; the other, to the GM's astonishment, rolls a 3! Using the Autofire rules (BR 97), the GM determines that one of the second thug's bullets hit Defender.

The 9mm submachine gun does RKA 1d6+1 damage with a normal ½d6 STUN Multiplier. The thug rolls a 4 for BODY damage for the first bullet, so the attack does 5 BODY. Then he rolls the STUN Multiplier and gets a 3, so the attack does 15 STUN (5 x 3). But Defender has Resistant Protection (15 PD) plus 5 PD, so the bullet just bounces off him, doing no damage at all! The thug rolls 2d6 for Knockback (-1d6 because Defender's flying, but +1d6 because he used a Killing Attack) and gets an 8. 5 - 8 = -3, so the attack does no Knockback.

SEGMENT 10

In Segment 10, Pulsar and Defender both have an Action. Pulsar can only take a Recovery, and that occurs at the very end of the Segment.

Defender decides to use his Electro-Bolos on one of the thugs. First he makes a Half Move to eliminate the Range Modifier. He rolls a 10 and hits the thug easily. He rolls 6d6 to determine the BODY of his Entangle: 2+1+1+1+1+0=6 BODY, so the thug is caught in a 6 PD/6 ED, 6 BODY Entangle. The thug can't use his gun while Entangled (since it's an Obvious, Accessible Focus), and can only hope to do 4 BODY at most with his STR 10, he's completely immobilized and will remain that way until someone frees him.



Pulsar applies his REC 10 to his STUN. He was at -9 STUN, he now has 1 STUN. That means he only has 1 END (BR 103).

SEGMENT 12

Everyone has a Phase this Segment. Defender attacks the other thug with his Entangle and hits him easily, with results similar to the other thug. Pulsar's hired goons are now out of the picture.

Unfortunately, the same cannot be said of Pulsar. But he knows he's weak, so he plays possum and takes another Recovery. He's now at 11 STUN, 11 END.

After Segment 12, everyone gets a Post-Segment 12 Recovery. That puts Defender at 26 STUN and 76 END (he used 44 END last Turn — 20 for using Flight in each of his Phases, and 24 for making four attacks at 6 END each). It puts Pulsar at 21 STUN, 21 END.

SEGMENT 2

A new Turn begins. In Segment 2, Pulsar reactivates his Resistant Protection and flees, flying away at 20m, which is enough to get him outside the bank.

In Segment 3, Defender pursues him — in fact, he decides to try a Move Through with his Flight 40m to tackle Pulsar and smash him to the ground. He'll be at -4 OCV (40m movement divided by 10) and -3 DCV, giving him OCV 4, DCV 5. His Combat Skill Levels don't apply because he's not using his Multipower. However, the GM rules that this counts as attacking Pulsar "from behind," so Pulsar has only half his DCV (4). Defender rolls an 11, so he can hit (4 + 11 -4 =) DCV 4 or less — a hit! He's going to do 8d6 (his STR damage) plus 6d6 (40m divided by 6, which rounds down to 6 because you can't add part of a Damage Class) =

14d6 damage! He rolls 6+6+5+4+4+4+3+3+3+3+3+1+1+1=47 STUN, 13 BODY. Pulsar subtracts his total Physical Defense of 23 and takes 24 STUN, 0 BODY (Defender takes half damage, or 23 STUN, 0 BODY; he loses 3 STUN after applying his defenses). That leaves Pulsar at -3 STUN — he's Knocked Out again!

The GM rules that the fight is over, since Defender can inflict more damage or restrain Pulsar before Pulsar can get back into fighting shape. Once again Good triumphs over Evil!



FALLING

n planets with a gravity similar to Earth's, an object's velocity increases by +10m each Segment due to the acceleration of gravity. The additional acceleration is applied before the character moves. Thus, when an object begins to fall, it starts with a velocity of 10m. An object that is beginning its fifth Segment of falling will have a velocity of 50m (the 40m from the fourth Segment, plus an additional 10m). The maximum velocity based on gravity is 60m/Segment.

Segments Since Fall Began	Total Current Velocity	Distance Fallen
1	10m	10m
2	20m	30m
3	30m	60m
4	40m	100m
5	50m	150m
6	60m	210m
7	60m	270m
8	60m	330m
and so forth		



Falling Damage: Short falls (20m or less) cause 1d6 Normal Damage per 2m fallen. A character who falls 20m or more takes 1d6 Normal Damage for every 2m/Segment of velocity he has at the time he strikes the ground (the "Current Velocity" listed in the Falling Table). A successful Breakfall roll halves falling damage, but don't forget the standard -1 per 4m fallen penalty to the roll.

Dropped Objects: Determine how many dice of damage a dropped object would take if it fell to the character's position. The character takes that many dice of damage, to a maximum of the object's PD+BODY.

Falling On Other Planets

If a planet's gravity differs from Earth's, falling speeds there will be proportionately higher or lower. Similarly, the maximum falling velocity is affected by the density of the planet's atmosphere — it will be faster than 60m/Segment in atmospheres thinner than Earth's, slower than 60m/Segment in thicker atmospheres. Since few characters survive a long fall in any case, GMs should set the value which seems to fit the situation.

Example: While Andarra skulks about on Alpha Talos VII, someone pushes her off a kilometer-high atmosphere reprocessing center. Since the planet has an extremely high gravity and thin atmosphere, the GM decides Andarra accelerates downwards at 12m per Segment with a maximum velocity of 80m per Segment (which would inflict 40d6 if Andarra hits the ground). Andarra earnestly hopes she remembered to recharge the battery on her jetpack.

Dropped Objects

If someone drops an object (such as a piano or an anvil) on a character, the GM should determine how many dice of damage that object would take if it fell to the character's location using the standard system. The character takes that many dice of damage, to a maximum of the object's PD + BODY.

If a heavy object is dropped from a short height, the GM may wish to impose a minimum of dice of damage equal to the STR needed to lift the object — an anvil dropped on one's head hurts, even if it only falls for 2m.

LIVING IN A DANGEROUS WORLD



he environment is often a source of danger for daring characters. They can fall off cliffs, be struck by lightning, or get mauled by wild animals. However, characters can affect the environment, too — primarily by breaking and smashing things which get in their way.

The following tables and text describe a few common circumstances and the damage (or other effects) characters might suffer from them.

CHEMICALS

Type Of Chemicals	Damage
Diluted, Weak	1/2d6 per Segment
Diluted, Strong	2d6 per Segment
Concentrated, Weak	1d6 per Segment
Concentrated, Strong	4d6 per Segment

The damage indicated on the table is Normal Damage, NND, but it does BODY. The defenses are to be covered by a substance which the chemicals will not affect (like a chemical-proof sealed suit) or to have a PD Force Field (or other Power that keeps the chemicals from touching the character).

ELECTRICITY

Power Type	Insulated	Poorly Grounded	Well Grounded
Household Current	1d6 S	2d6	1d6 K
Heavy Household Current	3d6 S	5d6	2d6 K
Light Industrial Current	5d6 S	8d6	3d6 K
Heavy Industrial Current	7d6	11d6	4d6 K
High Tension Line	9d6	14d6	5d6 K
Automobile Spark Plug	2d6 S	5d6	2d6 K
Lightning Bolt	5d6 S	10d6	4d6 K+

S: STUN only damage

K: Killing Damage

Well Grounded includes standing in water or holding onto a metal pipe stuck into the ground. Insulated includes flying, standing on a rubber mat, or wearing a special insulating suit. The rest of the time, the character is probably Poorly Grounded.

FIRE TABLE

Fire Type	Heat Damage	Other Damage
Torch	1 pip — 1d6 K	+2d6 HA
Lantern, Flaming Oil	1 pip — 1d6+1 K	
Wood or House Fire	1 pip — 2d6 K	0-2d6 NND (Smoke)
Oil or Chemical Fire	1 pip — 3d6 K	0-3d6 NND (Smoke)
Electric Burner/Heater	½-1d6 K	
Superheated Steam	2-3d6 K	10d6 Normal (physical), if in blast
Boiling Oil or Tar	2-4d6 K	
Molten Metal	4d6 K	14d6 Normal (physical)
Blast Furnace	6d6 K	12d6 Normal (physical), if in furnace
Rocket Exhaust	6-8d6 K	18d6 Normal (physical)
Acetylene Torch	2d6 K AP	
Oxy-Hydrogen Torch	21/2d6 K AP	
Laser Torch	3d6+1 K AP	
Plasma Torch	4d6 K AP	
AD A DI		

AP: Armor Piercing **K:** Killing Damage

NND: No Normal Defense (STUN only)



BREAKING THROUGH WALLS

With walls and similar structures, a character may not need to destroy an object completely - he might just want to create a hole through it. In this case, a character who exceeds the wall's BODY has created a human-sized hole in it. The size of the hole doubles for every +1 BODY inflicted over the wall's base BODY. The GM may reduce the BODY listed in the Object Table for these purposes if the wall is thin or fragile, he wants to make it easier for a character to smash through, or the like.

BREAKING MACHINERY

Characters who damage machines may make them stop working before they're completely destroyed.

If the machine takes up to ¼ of its BODY in damage, it continues to function on a 14- roll.

If a machine takes more than ¼ and up to ½ of its BODY in damage, it continues to function on an 11- roll.

If a machine takes more than ½ of its BODY in damage, it continues to function on an 8- roll. any fights inevitably involve property damage. What would a barroom brawl be without smashed chairs?

In the *HERO System*, every object has a PD and ED value and a BODY total. An object's PD and ED are Resistant unless noted otherwise in the table. The BODY an object has depends on its size, shape, weight, and durabil-

ity. Objects don't have STUN; only the BODY damage they take matters. The Object Table lists the defenses and BODY for some common objects.

If a character uses an object as a weapon, the maximum amount of damage he can do with it equals its combined PD+BODY — if he tries to do additional damage, the object simply breaks.

Material or Object	PD	ED	BODY	Material or Object	PD	ED	BODY
Doors				Trees			
Airlock door	8	12	7	Small tree (less than 2m)	4	3	5
City gates, small	5	8	10	Medium tree (less than 10m)	5	4	8
City gates, large/heavy	8	8	20+	Large tree (11m or more)	5	4	11
Interior wood door	2	2	3	Vehicles	J	7	11
Interior spaceship door	6	6	4		0	0	10
Exterior wood door	4	4	3	Armored car	8	8	18
Metal fire door	5	5	5	Automobile	3	3	15
Safe door	10	15	9	Bicycle	3	3	2
Large vault door	16	24	9	Cart, small	3	3	8
Furniture	10	24	9	Cart, large	4	4	12
	0	0	0	Chariot	4	4	8
Chamber pot	2	2	2	Helicopter	3	3	14
Computer, personal	2	2	2	Hovercraft	5	5	14
Furniture, light wood	3	2	3	Jetpack	4	4	4
Furniture, heavy wood	4	3	5	Motorcycle	3	3	11
Furniture, plastic	2	2	3	Plane, Light	3	3	13
Furniture, steel-reinforced	5	4	5	Plane, Twin engine	3	3	15
Glass	(1)	(1)	1	Plane, Multi-engine	3	3	19
Glass, reinforced	(2)	(2)	1	Railroad car	6	6	15
Hearth/fireplace	5	10	10	Spaceship, small	10	10	10
Lamp post (breakaway)	5	7	3	Spaceship, medium	10	10	20-40
Lantern	1-2	4	2	Spaceship, large	15	15	30-80
Locks				Submarine	10	10	20
House door lock	3	3	2	Tank (front armor)	20		
Magnetic lock	5	5	3	Tank (side, top, rear, bottom)	16	16	19
Padlock	4	4	3	Truck or bus	4	4	17
Machinery				Wagon, covered	3	2	12
Light machinery	5	4	4	Walls	O	_	12
Medium machinery	7	6	6	Armored wall	13	18	7
Heavy machinery	9	8	8	Brick wall	5	10	3
Spacesuit	2	2	3			10	
•	۷	۷	J	Concrete wall	6		5
Outdoor Items, Misc.	0		_	Home inside wall	3	3	3
Awning	3	1	1	Home outside wall	4	6	3
Boulder (single)	5	10	13	Reinforced concrete wall	8	10	5
Bridge, small (1.6 ktons)	9	9	21	Spaceship interior wall	8	8	6
Bridge, large (100 ktons)	9	9	27	Wooden wall	4	3	3
Bushes	2	(1)	2	Weapons			
Cobblestone, single	4	6	4	Heavy weapon	6	6	8-9
Dirt (per cubic meter)	0	4	10	Pistol	4	4	3-4
Flagpole (breakaway)	4	4	2	Rifle	4	5-7	5-7
I Beam (per 2m length)	9	9	8	Sword	4	4	4-6
Manhole cover	9	9	5	Very large heavy weapon	6	6	12
Railroad tracks	4	4	5	Miscellaneous			
Roadway (.5m thick)	5	8	11	Barrel	3	2	6
Stone (per hex)	5	10	19	Control console (per cubic m)	4	X	4
Telephone pole	5	5	5	Drum, 55-gallon, steel	4	6	6
				Drain, oo gallon, oloo		-	_

Wooden crate (1m square)

Defense in (parentheses) is Normal Defense (i.e., it doesn't apply against Killing Damage).

3

7



VEHICLES

EQUIPMENT

This chapter provides rules for vehicles and weapons in BR. Characters who need a fancy broadsword or a cool car can find it here — and if they can't find what they're looking for, they can build their own.

Equipment is built with Character Points, using the rules for each particular type of equipment as described below. In Heroic campaigns, characters typically don't have to pay Character Points for their equipment; instead, they pay money. Superheroic characters must pay Character Points for equipment.

s indicated in the accompanying table, Vehicles have the following Characteristics and attributes:

Size: The length and width of the Vehicle for game purposes. This does not include the wings on airplanes or the rotors of helicopters, nor indicate precise real-world measurements. It's mainly used to determine the DCV modifier and the like.

OCV+: The OCV bonus that characters and other Vehicles receive when trying to hit the Vehicle, due to its Size.

Mass (KB): The mass of the Vehicle when empty and its Knockback modifier.

STR: The maximum lifting Strength of the Vehicle. The Vehicle can lift this much in addition to itself; its Mass does not count against its lifting total (use the Encumbrance rules, BR 97, to determine if a vehicle is too overloaded to move at full speed). Vehicles' STR does not cost END to use.

DEF: The PD and ED of the Vehicle (they're equal, unless noted otherwise). If the defense is listed as #/#, the first number is the defense from the front, the second number is the defense from the sides, bottom, top, and rear. If the defense is in brackets, it is Hardened.

BODY: The amount of BODY the Vehicle can take before it stops running. To destroy a Vehicle completely, you must do two times the listed BODY.

DEX: The maximum effective DEX a chracter can use when driving the Vehicle (see Using Vehicles).

SPD: The maximum effective SPD a chracter can use when driving the Vehicle (see Using Vehicles).

MOVE: The Vehicle's meters of movement and its Noncombat velocity multiple. For example, a Vehicle with a Move of 50mx4 can move at 50m and has a x4 Noncombat velocity multiplier. Vehicles' movement does not cost END to use.

A Vehicle has the mode(s) of movement appropriate for its type: cars and other ground vehicles have Running; air vehicles have Flight; and so forth.

MAX: The maximum amount of meters the Vehicle can travel in one full Turn at Noncombat Movement velocities.

Cost: The cost of the Vehicle, expressed as Active Points/(points divided by 5). A character in a Superheroic game who pays Character Points for a Vehicle pays the second cost (see BR 14).



				V	EHIC	LE 1	TABL	.E						
Name	Size	OCV+	Mass (KB)	STR	DEF	BODY	DEX	OCV	DCV	SPD	Move	MAX	Cost	Notes
Miscellaneous Cars														
Compact	4x2x2m	+2	800kg (-3)	25	3	13	15	5	5	3	36m x4	532m	87/17	
Midsize	5x21/2x21/2m	+2	1.6t (-4)	30	3	14	15	5	5	3	50m x4	600m	106/21	
Full-Size	6x3x3m	+2	1.6t (-4)	35	3	16	14	5	5	3	48m x4	576m	108/22	
Limousine	6x3x3m	+3	3.2t (-5)	35	3	15	12	4	4	3	48m x4	576m	93/19	
Pickup Truck	6x3x3m	+3	3.2t (-5)	40	3	18	15	5	5	3	48m x4	576m	123/25	1
Sports Utility Vehicle	5x21/2x21/2m	+2	1.6t (-4)	35	4	14	14	5	5	3	46m x4	552m	108/22	
Van	6x3x3m	+3	3.2t (-5)	40	3	18	12	4	4	3	46m x4	552m	109/22	
Panel Truck	8x4x4m	+4	6.4t (-6)	45	3	19	10	3	3	3	42m x4	504m	80/16	
School Bus	10x5x5m	+4	12.5t (-7)	45	4	17	10	3	3	2	44m x4	352m	72/14	
Tractor-Trailer	20x10x10m	+6	100t (-10)	60	4	20	10	3	3	3	42m x4	504m	95/19	
Armored Car	8x4x4m	+4	6.4t (-6)	45	8	20	10	3	3	3	40m x4	480m	94/19	
Police Car	5x21/2x21/2m	+2	1.6t (-4)	30	3	14	15	5	5	3	54m x4	648m	127/25	2
Sportscars														3
Lamborghini Diablo	4x2x2m	+2	800kg (-3)	25	3	13	23	8	8	4	70m x4	1120m	183/37	Ŭ
Lotus Esprit Turbo	4x2x2m	+2	800kg (-3)	25	3	13	21	7	7	4	60m x4	960m	159/32	
Porsche 911	4x2x2m	+2	800kg (-3)	25	3	14	23	8	8	4	62m x4	992m	174/35	
	INCNCIII	12	ooong (o)	20	O		20	O	O	•	OZIII X I	002111	17 1/00	,
Motorcycles	0.5.4.4	. 0	0001 (1)	05		4.4	10	0	0	4	404	F70	129/26	4
Harley V-Rod	2.5x1x1m	+0	200kg (-1)	25	4	11	18	6	6	4	48m x4	576m		
Kawasaki Ninja	2.5x1x1m	+0	200kg (-1)	15	4	11	23	8	8	4	64m x4	1024m	167/33	
Military Land Vehicles														
HMMWV "Humvee"	5x21/2x21/2m	+2	1.6t (-4)	30	4	17	16	5	5	3	30m x4	360m	94/19	5
M1A1 Abrams MBT	8x4x4m	+4	6.4t (-6)	55	[30/20]	25	10	5	3	3	36m x2	216m	437/87	6
M113A2 APC	5x21/2x21/2m	+2	1.6t (-4)	35	10	18	14	5	5	3	38m x2	228m	177/35	7
Civilian Air Vehicles														
Bell Jetranger Helicopter	10x5x5m	+4	12.5t (-7)	25	4	17	18	4	4	3	60m x4	720m	108/22	
Boeing 747-400	64x32x32m	+10	3.2kt (-15)	85	5	25	10	3	3	3	22m x16	1056m	124/25	
Learjet 31A	12x6x6m	+5	25t (-8)	42	4	18	18	4	4	3	30m x32	2880m	124/25	
Piper PA-28 Cherokee	8x4x4m	+4	6.4t (-6)	22	4	16	16	4	4	3	34m x8	816m	85/17	
Military Air Vehicles			(-)			-				-	2			8
F-15E Eagle	20x10x10m	+6	100t (-10)	50	6	20	23	8	8	5	76m x8	3040m	504/102	9
AH-1W SuperCobra	20x 10x 10111 16x8x8m		` '	30	10	20	20	7	8 7	5 4	58m x4	928m	397/79	10
AH-64 Apache	16x8x8m 12x6x6m	+6 +5	50t (-9) 25t (-8)	30 42	10	20	20 23	<i>7</i> 8	/ 8	4	58111 x4 50m x4	928m 800m	397/79 476/95	11
	IZXUXUIII	+0	201 (-0)	42	12	20	23	0	0	4	JUIII X4	000111	470/93	11
Boats														
Speedboat, medium	6x3x3m	+3	3 2t (-5)	35	3	15	17	4	4	3	54m x2	324m	75/15	
Yacht, medium	12x6x6m	+5	25t (-8)	50	3	18	10	3	3	2	48m x2	192m	53/11	

NOTES

- **1.** Pickup Trucks have +3 to counteract offroad driving penalties with Ground Movement.
- **2.** Police Cars include Radio, Emergency Lights and Siren, Public Address System, +1 with Ground Movement, and possibly various police weapons.
- **3.** All the listed sportscars have +3 with Ground Movement (the Porsche only has +2) and Distinctive Features.
- **4.** A Motorcycle's PD/ED are bought with the Limitation Doesn't Protect Occupant (-½). All the listed motorcycles have Skill Levels with their Ground Movement (+2 for the Harley, +3 for the Kawasaki) to reflect their excellent handling.
- **5.** The HMMWV (High Mobility Multipurpose Wheeled Vehicle; "Humvee") or "Hummer" is the U.S. Army's modern all-purpose vehicle. Depending on how an individual unit is outfitted, it can function as an ambulance, communications center, cargo transport, and so forth. It can also be equipped to carry weapons such as TOW missile launchers and 7.62mm or .50 caliber machine guns. The listed Humvee has no weapons.
- **6.** The M1A1 Abrams Main Battle Tank has a crew of four. It has Distinctive Features. It is armed and equipped with a main gun (120mm cannon, RKA 8d6, +1 STUN Multiplier, 55 Charges), two 7.62mm machine guns (RKA 2d6+1, Autofire (10), +1 STUN Multiplier; 11,400 Charges), one 12.7mm machine gun (RKA 3d6, Autofire (10), +1 STUN Multiplier; 1,000 Charges), smoke generators, NBC protection, and a nightvision system.
- **7.** The M113A2 APC (Armored Personnel Carrier) has a crew of 2 and can carry up to 11 soldiers. It is amphibious. It has Distinctive Features.

- The standard model is equipped with a 12.7mm machine gun (RKA 3d6, Autofire (5), +1 STUN Multiplier; 2,000 Charges). It can be reconfigured for many different types of missions and weapons.
- **8.** Military planes have Distinctive Features and two Skill Levels with Flight. Most have common equipment including an ECM system, ejection seat, infrared sensors, life support, 360-Degree Radar with, and HRRP.
- Military helicopters have Distinctive Features. If the moving rotors hit something, they will do 2d6 Killing Damage in about an 8-14m radius. Military Helicopters usually have two or more Skill Levels with Flight.
- **9.** The F-15E Eagle jet fighter can fly at about Mach 2.5. It's armed with a 20mm cannon (RKA 4d6, Autofire (10), +1 STUN Multiplier, 940 Charges), up to 11,000 pounds of ordnance (represented here by 24 one thousand pound bombs [RKA 4d6, Explosion]), eight Sidewinder and Sparrow missiles, and various electronic warfare systems.
- **10.** The AH-1W SuperCobra is equipped with an M197 20mm cannon (RKA 4d6, Autofire (10), +1 STUN Multiplier, 750 Charges) and two AGM-114 anti-tank missiles (RKA 4d6, AP, Explosion). It can carry a variety of other weapons, and also has anti-infrared systems, IR sensors, radar, and HRRP.
- 11. The AH-64 Apache has four hardpoints. This allows it to carry four pods of four Hellfire missiles, four 19-tube 2.76-inch FFAR rocket launchers, or some combination of the two. It also has a 30mm chain gun (RKA 4½d6, Autofire (10), AP, +1 STUN Multiplier, 1,200 Charges). It also has anti-infrared systems, IR sensors, radar, and HRRP.

HERO SYSTEM EQUIPMENT

The full HERO System rules discuss equipment in much more detail. In addition to providing rules for building your own Vehicles, weapons, and armor, they also cover:

- Automatons (robots, golems, zombies, and the like)
- Computers
- Bases (headquarters, castles, and so on)

USING VEHICLES

Vehicles move just like characters: they have a SPD, Combat Movement velocity, and Noncombat Movement velocity. However, some special rules apply.

Vehicles have a base movement in meters. This movement is the number of meters the vehicle can move at Combat Movement velocity in a single Phase; a vehicle can travel more quickly if it moves at Noncombat velocity (which of course reduces the vehicle's OCV to 0 and halves its DCV). A vehicle's Phases derive from its SPD, just like a character. A vehicle with a SPD 4 moves on Segments 3, 6, 9, 12.

A vehicle can only be driven on the lower of its SPD or the driver's SPD. If the Vehicle has a higher SPD than its driver, it's too responsive for him to use to its full potential; if his SPD is higher, the vehicle simply can't keep up with his reaction time. In either case, either the driver or the vehicle has to Hold its Actions as appropriate to keep the vehicle moving properly.



Vehicles In Combat

VEHICULAR DCV

A Vehicle's DCV is listed in the Vehicle Table (but note that the OCV+ modifier to attackers' OCV may make it very easy to hit the Vehicle).

In most cases, vehicles are driven at Noncombat velocity, so they have half their DCV. They only have their full DCV when driven at Combat velocities.

The driver's skill (or lack thereof) may also modify a vehicle's DCV. If the driver does not have Combat Driving (or Piloting for aircraft), the vehicle is at ½ DCV regardless of velocity (however, you can only halve the vehicle's DCV once, so an untrained driver driving at Noncombat velocity still only halves the vehicle's DCV).

Damage To Vehicles

Vehicles which take damage slowly fall apart. Each time a vehicle takes BODY from an attack, the GM should roll on the Vehicle Damage Table to determine the effects:

When a vehicle has lost all of its BODY it falls apart or otherwise becomes inoperable. If a vehicle takes twice its BODY, it's completely destroyed.

VEHICLE AND PASSENGER ATTACKS

A Vehicle's OCV is listed in the Vehicle Table. If the driver has Combat Driving (or Piloting), the vehicle has its full OCV; if he does not have Combat Driving, halve the vehicle's OCV.

Use the vehicle's OCV for attacks with weapons built into the vehicle, and for ramming (Move Through) and sideswipe (Move By) attacks.

The driver or passengers may make their own attacks with their own weapons or Powers; they act on their own Phases and DEXs. All such attacks suffer an automatic -2 OCV penalty — it's hard to aim in a moving vehicle. The driver suffers an additional -1, since he has to devote some of his attention to controlling the vehicle. If the driver has made any Combat Driving (or Piloting) rolls at more than a -1 modifier that Segment to control or maneuver his vehicle, all attacks he or his passengers make suffer an additional -1 modifier.

VEHICLE DAMAGE TABLE

- d6 Vehicle Loses
- One 2x Noncombat Movement multiplier
- 2 10m of Combat Movement
- 3 Vehicle's largest Power
- 4 10 STR
- 5 5 DEX
- 6 1 SPD

WEAPONS AND ARMOR

eapons can improve a character's accuracy, his ability to do damage, or both. Armor, of course, helps to keep the character from getting hurt in the first place.

Characters in Heroic campaigns, who don't pay Character Points for their weapons, suffer a -3 OCV nonproficiency penalty if they don't have a Weapon Familiarity Skill for the weapon (BR 30). Characters in Superheroic campaigns must pay Character Points for their weapons, and can use any weapon they pay points for without the need for a WF.

Wielding weapons costs Endurance, but the END cost depends on the STR used with the weapon (if any). For example, if a character has 20 STR and wields a broadsword, he spends 2 END every Phase he uses it.

WEAPONS TABLES

The accompanying tables, and the notes which follow, describe a wide variety of weapons in *HERO System* terms.

	ŀ	IAND-TO	-HANI) WEA	PONS 1	TABLE	
Weapon	OCV	Damage	STUNx	STR Min	A/R Cost	Length	Notes
Axes & Maces							
Axe, Battle	0	2d6	0	13	47/16	M	1½H
Axe, Great	0	2d6+1	0	16	54/16	M	2H
Axe, Hand (Hatchet)	0	1d6	0	6	26/10	S	Can Be Thrown
Hammer, War	-1	1d6+1	+1	13	37/11	M	1½H
Mace	0	1d6+1	0	10	32/12	M	
Mace, Great	0	2d6	0	15	47/14	M	2H
Pick	0	1d6 AP	0	11	28/10	M	
Clubs (Do Not Require	Weapon Fam	niliarity)					
Club	0	4d6N	_	10	32/11	M	
Club, Great	0	6d6N	_	15	47/14	M	2H
Swords and Knives							
Dagger	0	1d6-1	0	6	21/8	S	Can Be Thrown
Katana	+1	1½d6	0	12	45/15	M	11/2H, Can Be Thrown
Knife	0	½d6	0	4	17/7	S	Can Be Thrown
Stiletto	0	1/2d6 AP	0	5	20/8	S	Can Be thrown
Sword, Bastard	0	1½d6	0	13	39/13	M	1½H
Sword, Broad	0	1d6+1	0	12	32/13	M	
Sword, Great	+1	2d6	0	17	49/15	M	2H
Sword, Short	0	1d6	0	10	24/9	M	
Pole Arms							
Javelin	0	1d6+1	0	8	39/15	L	Can Be Thrown
Pole Arm	-1	2d6	0	14	49/13	L	2H
Spear, Long	-1	2d6	0	13	51/15	EL	2H
Spear, Medium	0	1½d6	0	12	48/18	L	Can Be Thrown
Spear, Short	0	1d6+1	0	10	39/15	L	Can Be Thrown
Unusual Melee Weapo	ons						
Flail	0	1d6	0	9	24/9	М	
Flail, Battle	0	2d6	0	18	47/14	M	2H
Lance	0	1½d6	0	13 †	43/13	EL	Only On Horseback
Quarterstaff	+1	4d6N	_	10	34/10	М	
Whip	0	½d6	0	8†	27/11	Spec	+6m Reach; can Grab
Science Fiction Melee	Weapons						
Electric Whip	0	1d6 Energy	0	6†	34/13	Spec	+6m Reach; can Grab
Energy Saber	+1	1½d6 E	+1	10 †	48/15	М	
Shock Prod	0	3d6 N E		6†	24/8	M	
Vibro-blade	+1	1½d6 AP	0	11	48/18	M	

			FIREAF	RMS T	ABLE			
Weapon	OCV	RMod	Damage	STUNx	STR Min	Shots	A/R Cost	Notes
Revolvers†			· ·					
38 Derringer	-2	-2	1d6	0	4	2	15/3	
38 S&W Model 10	0	0	1d6	0	7	6	15/4	
					10		27/8	
357 Colt Python	+1	0	1½d6	0		6		
44 Llama Super Comanche	-1	0	2d6	+1	12	6	37/9	
45 Colt Peacemaker	0	0	2d6-1	+1	10	6	34/9	
Semi-Automatic Pistols†								
22 LR Hi Standard Trophy	+1	+1	1d6-1	0	6	10	15/6	
30 Luger P-08	+1	0	1d6+1	0	8	32	27/10	
380 A Walther PPK S	+1	-1	1d6	0	6	7	17/5	
9mm Browning Hi Power	0	0	1d6+1	0	7	20	25/9	
44 Automag	0	0	2d6	+1	14	7	37/10	
_								
45 ACP Colt M1911/M1911A1	+1	0	2d6-1	+1	9	7	36/11	
50 AE Desert Eagle	+1	0	2d6+1	+1	13	9	46/14	
Submachine Guns†								
9mm Uzi	+1	0	1d6+1	0	12	40	42/14	AF5
9mm H&K MP5	+1	0	1d6+1	0	12	30	37/13	AF5
45 ACP Ingram MAC 10	+1	0	2d6-1	+1	12	32	56/19	AF5
45 ACP Thompson M-1928	0	0	2d6-1	+1	14	50	61/19	AF5
Rifles†								
7.62 SVD Dragunov	+1	+2	2d6+1	+1	15	10	48/14	2H
30-06 M-1 Garand	0	+1	2d6+1	+1	15	8	45/11	2H
450 M H&H African	0	+2	2½d6	+1	16	2	52/11	2H
A U D'G								
Assault Rifles†	0		41/ 40	0	4.4	00	45 (4.0	OLL AFE
30 M-2 Carbine	0	+1	1½d6	0	14	30	45/13	2H, AF5
5.56 Colt M16/M16Ai	+1	+1	2d6	+1	13	30	63/19	2H, AF5
7.62 R AK47/AKM-47	+1	+1	2d6	+1	14	30	63/18	2H, AF5
7.62 N FN-FAL	+1	+2	2d6+1	+1	16	20	74/22	2H, AF5
Shotguns†								
12 gauge Shot	0	Λ	2½d6	+1	10	5	60/13	2H
	0	0				5		
12 gauge Slug	0	0	2½d6	+1	10	5	50/12	2H
Heavy Weapons†								
7.62 M-60 LMG	+1	+1	2d6+1	+1	16	250	117/32	AF10, Bipod
50 M2HB HMG	+1	+4	3d6	+1	20	110	141/37	AF10, Mounted
FIM-92A Stinger SAM	+2	0	5d6 X	+1	12	1	191/29	NRM
Vire Guided Missile	0	0	8d6 X	+1	12	1	420/62	Mounted, NRM if
Science Fiction Pistols†								Concentrates (½ DCV)
	. 1	0	9d6 N E		0	20	E0/00	
Blaster Pistol	+1	0		_	8	32	58/23	
Laser Pistol	+1	0	2d6 AP E	+0	9	32	47/16	
Neutron Pistol	+1	0	4d6 N NND	_	7	32	47/19	
Science Fiction Rifles†								
Blaster Auto Rifle	+1	+2	12d6 N E	_	12	64	124/40	AF5, 2H
aser Auto Rifle	+1	+2	3d6 AP E	+0	12	64	105/32	AF5, 2H
				FU				
Neutron Auto Rifle	+1	+2	5d6 N NND	_	11	64	66/22	2H
Grenades†								
Concussion	0	_	8d6 N X	_	_	1	45/10	RBS
- ragmentation	0	_	2d6 X	0	_	1	45/10	RBS
· ·								

RAN	IGED	MUSC	LE-PO	WER	ED WE	APO	NS TAB	BLE	
Weapon	OCV	RMod	Damage	STUNx	STR Min	Shots	A/R Cost	Notes	
Bow, Heavy	0	0	1½d6	0	10	10 RC	31/7	2H	
Bow, Light	0	0	1d6	0	8	10 RC	19/5	2H	
Crossbow, Heavy	0	+1	1½d6	0	14	10 RC	32/7	2H, ‡1	
Crossbow, Light	0	+1	1d6+1	0	12	10 RC	26/6	2H, ‡1	
Longbow, Heavy	0	+1	2d6	0	15	10 RC	38/9	2H	
Longhow Light	0	+1	1d6+1	0	10	10 RC	26/7	2H	

+1

0

1d6 + 1

1d6

STR MIN

Throwing Knife

Sling

The Strength Minimum for the weapon in Heroic campaigns (Superheroic campaigns don't use this rule). A weapon's STR Min indicates the STR required to use it effectively (not to just pick it up).

0

-1

0

For every 5 points (or fraction thereof) of STR a character is below a weapon's STR Min, he suffers a -1 OCV and -1 Damage Class penalty when using the weapon.

For every full 5 points by which a character's STR exceeds a weapon's STR Minimum, he can add +1 Damage Class to the weapon (but he cannot more than double the weapon's listed base damage; see BR 101). Some weapons, such as bows, lances, and firearms, don't add damage from STR, no matter how much the character's STR exceeds the weapon's STR Minimum (for such weapons, the STR Minimum indicates the STR needed to hold, draw, and/or cock the weapon).

SHOTS

The number of rounds of ammunition the weapon typically comes with. Characters can usually acquire more ammo if necessary. Only one round of ammunition can be thrown/shot in a Phase; when the weapon runs out, the character must reload.

A/R COST

The Active Point/Real Point cost of the weapon. Characters in Superheroic campaigns pay the Real Point cost to have the weapon.

LENGTH

Weapons come in four Length categories: Small (no extra Reach); Medium (+1m Reach); Long (+2m Reach); and Extra Long (+3m Reach, or more).

NOTES

This catch-all category includes any information not listed elsewhere.

Key And Notes For Weapons Tables

30/7

19/6

2H

RBS

10 RC

4 RC

1½H, 2H: One-And-A-Half-Handed Weapon and Two-Handed Weapon. Most weapons only require one hand; some require two. A One-And-A-Half-Handed Weapon ordinarily requires two hands, but a character can wield it in one hand by increasing its STR Min (see below) by +2.

AF5: Autofire up to 5 shots

AF10: Autofire up to 10 shots

AP: Armor Piercing

Bipod, Mounted: These weapons require a bipod or mount; they are Bulky Foci

E: Energy damage

EX: Explosion

Mounted: Weapon must be mounted on a tripod or vehicle

N: Normal Damage (all other weapons do Killing Damage)

NND: No Normal Defense

NRM: No Range Modifier

RBS: Range Based On STR (use Throwing Table, BR 19, to determine how far weapon can be thrown)

RC: Recoverable Charges

†: STR Minimum Doesn't Add To Damage

‡: Extra Time (1 Phase to reload between shots; -¾)

EXPLOSIVES

Explosive Fragmentation Grenade	Damage 2d6 EX	Notes Thrown; Range Based On STR
Concussion Grenade	6d6 N EX	Thrown; Range Based On STR
Dynamite (1 stick)	5d6 N EX	
Dynamite (2 sticks)	6d6 N EX	
Dynamite (4 sticks)	8d6 N EX	
Nitroglycerine (1 Liter)	12d6 N EX	
Gas Tank (12 Liters)	15d6 N EX	
Plastic Explosive (1 block)	15d6 N EX	
Mortar Round	4d6 EX	
Howitzer Round	5d6 EX	Loses 1 DC per 4m
Heavy Bomb	6d6 EX	Loses 1 DC per 6m

SIGHTS

Certain technological devices allow anyone to shoot more accurately. Special vision devices let a gunman work in very low light or total darkness. The attacker must first be Braced and be sighted in to use most of the sights listed on the accompanying table. Each sight has an OCV modifier and modifier to the Range Modifiers. If a gun has no sights, the character using it receives only the usual bonuses for Bracing (see page 94).

Name	OCV	RMod
Iron Sights (normal)	+0	+0
Micrometer Sights	+1	+0
Standard Scope	+1	+1
High-Power Scope	+1	+2
Laser Sight*	+1	+1
Infrared Scope†	_	_
Nightsight Scope‡	_	_

- * Need not Brace to use; only works for shots to 125m,; may not be usable against brightly colored backgrounds, through fog, or in other conditions.
- †: Provides +3 to Sight Group PER Rolls to counteract darkness modifiers.
- ‡: Provides Infrared Perception (Sight Group)

ARMOR AND SHIELDS

Characters may want to wear armor and carry shields to partially or wholly protect themselves from damage. Personal armor can range from a policeman's kevlar vest to a knight's plate cuirass. The "Defense" listed is both PD and ED, and is Resistant.

ARMOR TYPES TABLE

Fantasy Armor	Defense
Cloth	1
Leather	2
Boiled Leather	3
Brigandine	4
Scale	5
Chain	6
Plate and Chain	7
Full Plate	8
Modern Armor	Defense
Modern Armor Light Kevlar	Defense 5
Light Kevlar	5
Light Kevlar Kevlar	5
Light Kevlar Kevlar Heavy Kevlar	5 9 11
Light Kevlar Kevlar Heavy Kevlar Science Fiction Armor	5 9 11 Defense
Light Kevlar Kevlar Heavy Kevlar Science Fiction Armor Light Reflect	5 9 11 Defense +3 ED
Light Kevlar Kevlar Heavy Kevlar Science Fiction Armor Light Reflect Full Reflect	5 9 11 Defense +3 ED +6 ED

The Defense provided by armor works like the Power *Resistant Protection*, and adds to both PD and ED.

SHIELD TABLE

Shield	DCV	A/R Cost
Small Shield	+1	5/2
Normal Shield	+2	10/4
Large Shield	+3	15/5





Hero System 6th Edition

		DE	FE	NDER	
Val 40	Char STR	Cost 20*	Roll 17-	Notes Lift 6,400 kg; 8d6 HTH damage [4]	
25 30 20 15	DEX CON INT EGO	20* 13* 10 5	14- 15- 13- 12-	PER Roll 13-	
20 8 8 5 5 5	OCV DCV OMCV DMCV SPD		13-	PRE Attack: 4d6 Phases: 3, 5, 8, 10, 12	<u>)</u>
5 5 20 100 12 46	PD ED REC END BODY STUN	13		Total: 20 PD (15 rPD) Total: 20 ED (15 rED) Characteristics Cost: 1 ered Armor; -½)	87
Move	ement		`	12m	
		Flight: 40m			
Cost 40	Wea	oons Arra		Itipower, 60-point reserve	IND E
4	1) E			xrmor; -½) ast 12d6	6
4		ulse-Blast: Blast 8d6 6			
Autofire (5 shots; +½); OIF (-½) 1 3) Overload Blast: RKA 3d6 16 OIF (-½), Increased Endurance Cost (x4 END; -1½), Required Roll 14-, Burnout (-¼)					
4	4) Fe	ocused E	MP Pu	Ise: Dispel 13d6, any at a time (+½)	6
3	, ,			[12]	

DEFELIDED

Background/History: James Harmon IV comes from a long line of famous men and noteworthy heroes. Eager to live up to his family's reputation, he used his money and natural gift for inventing new technologies to build a suit of powered armor. Now he fights crime as Defender, leader of the world-renowned Champions of Millennium City.

Personality/Motivation: Defender is the living, breathing embodiment of the word "hero." He gives of himself unstintingly, taking on any mission to combat evil or save the helpless. He's absolutely fearless, caring nothing for danger if only he can do something helpful.

Despite his accomplishments, James continues to feel the burden of living up to his famous ancestors. It doesn't help that his need to maintain a secret identity (to protect his family) prevents him from claiming credit for what he's done. As a result, his father and mother think of him as a playboy and disappointment, even though he's already put all of his ancestors to shame.


9	Searchlight: Sight Group Images, +4 to Sight
	Group PER Rolls 1 Area Of Effect (2m Radius; +1/4); OIF (Search-
	light Generator; -½), Only To Create Light (-1), No Range (-½)
30	Powered Armor: Resistant Protection
	(15 PD/15 ED) 0 OIF (-½)
27	Boot-Jets: Flight 40m 4 OIF (-½)
8	Communications Suite: HRRP 0
3	OIF (-½) Heat Sensors: Infrared Vision OIF (-½)
	Perks
2 10	Contact: famous scientist (GM's choice) 11- Money: Wealthy
	Skills
10 8	+2 with Weapons Array Multipower +1 with All HTH Combat
6	+2 with Electronics Skills (Computer Programming, Electronics, Systems Operation)
3	Computer Programming 13-
3	Electronics 13- High Society 13-
3	Inventor 13-
1	Language: French (basic conversation; English is native)
3	City Knowledge: Millennium City 13-
3	City Knowledge: New York City 13-
2 3 3	City Knowledge: Washington, DC 11- Knowledge Skill: Scientific World 13-
3	Knowledge Skill: Superhuman World 13-
3	Mechanics 13-
3 2 3	Professional Skill: Play Chess 11- Science Skill: Chemistry 13-
3	Science Skill: Physics 13-
3	Science Skill: Powered Armor Engineering 13- Systems Operation 13-
3	Teamwork 14-
1	TF: V-Jet
	ıl Powers & Skill Cost: 213 ıl Cost: 400
400	
20 20	Hunted: VIPER (Infrequently, Mo Pow, NCI, Capture) Psychological Complication: Fearlessly Heroic;
_0	Risks His Life Even In Obviously Lethal Situations (Very Common, Strong)
20	Psychological Complication: Code Versus Killing
15	(Common, Total) Social Complication: Secret Identity (James Harmon IV) (Frequently, Major)
	ll Complications Value: 75 erience Points: 0
Exh	ธเาธาเอช คิบแน้ง. บ

Quote: "All right, team, let's hit 'em hard! If they make it past us, millions of lives are in danger!"

Powers/Tactics: Defender's "superpowers" all come from his suit of powered battlearmor. A marvel of modern technology, it provides far more than just protection. His weapon array, including several different types of electric blasters, allows him to dish out more damage than your average platoon, and his boot-jets give him air combat capability with a high degree of maneuverability. The suit even enhances his Characteristics, making him stronger, faster, and tougher (the bonuses to his REC and END represent the suit's batteries, which provide power for the weapons, boot-jets, and other gadgets). James is constantly tinkering with the suit, finding ways to improve its performance or adapt it for specific situations.

In battle, Defender usually prefers his Electrobolos, which can restrain many opponents without harming them. If they don't work, his Electric Blast is his first option for single foes, or his Pulse-Blast for groups — unless his opponent has electrical powers, in which case he'll try his EMP Pulse. Only in the most desperate situations does he use his Overload Blast; he has a deep respect for all life (even that of supervillains), and risks his full power only when it's absolutely necessary.

Appearance: Defender's powered armor has a black framework, golden helmet, gauntlets, and boots, and blue breastplate, belt/trunks, and thigh- and armbands. Out of his armor, James Harmon is a tall, dark-haired man in his early 30s, with a sort of casual handsomeness many women find irresistible. He favors "dressy casual" clothes.



Background/History: After dropping out of high school and getting dishonorably discharged from the Army for brawling, Frank Costen joined the insidious criminal organization VIPER. Some of VIPER's scientists used him as an unwilling subject in experiments for human mutation... experiments that worked! Frank gained the power to manipulate and project energy. Taking the name Pulsar, he abandoned VIPER to make a name — and a lot of money — for himself as a supervillain.

Personality/Motivation: Pulsar is, at heart, a lazy underachiever. He thinks of himself as the stuff master villains are made of, and one of the most powerful men in the world. He explains all his failures away as "bad luck." But the truth is he doesn't work hard at anything; he expects to be given fame, fortune, and women on a silver platter, and he has an excuse for everything that goes wrong.

Despite his numerous failures, losses, and periods of imprisonment, Pulsar has an overweening sense of self-confidence. He's convinced he has the power to defeat anyone, and he's quite susceptible to flattering comments and extravagent praise (especially from women). Despite his well-known dislike for taking orders, a charismatic person can easily manipulate Pulsar into doing his bidding.

		F	ZUL	SAR	
Val 15	Char STR	Cost 5	Roll 12-	Notes Lift 200 kg; 3d6 HTH damage [1]	
23 23 10 11 15	DEX CON INT EGO PRE	26 13 0 1 5	14- 14- 11- 11- 12-	PER Roll 11-	
8 8 3 3 6	OCV DCV OMCV DMCV SPD			Phases: 2, 4, 6, 8, 10, 12	
13 17 10 45 14 40	PD ED REC END BODY STUN	11 15 6 5 4	Total	Total: 23 (10 rPD) Total: 27 (10 rED) Characteristics Cost: 191	
Mov	ement:	Runi Fligh	ning: nt:	12m 20m	
Cost	Powe	rs		END	
60		=		Itipower, 60-point powers	
6	,			last 12d6 6	
0	6 2) Power Blast II: Blast 8d6 0 Reduced Endurance (0 END; +½)				
6	3) Stun-Blast: Blast 6d6 6				
				D Resistant Protection	
2				nce; +1) HA +5d6 2	
2	2 4) Powered Punch: HA +5d6 2 Hand-To-Hand Attack (-1/4)				
	110			(,,,)	_

	Martial Arts: Co	mman <i>OCV</i>	do Train	ning Notes		
3	Aikido Throw	+0	+1	3d6 + v/5 Strike, Target Falls		
4	Boxing Cross +0 +2 5d6 Strike					
4	Choke -2 +0 Grab One Limb, 2d6 NND(2)					
4	Karate "Chop"	-2	+0	1/2d6 HKA (1d6+1 with STR)		
30	Force-Field: Re	sistant	Protect	ion (10 PD/		
	10 ED) Perceivable (′-O)		0		
30	Power-Flight: F	light 2		0 (; +½)		
Skill	ls					
15	+3 with Energy I	Powers	s Multip	ower		
	Combat Driving Concealment 11 Demolitions 11- Gambling 13- Knowledge Skill: Knowledge Skill: Knowledge Skill: Power: Energy F Professional Skill Security Systems Shadowing 11- Stealth 14- Streetwise 12- I Powers & Skill Cost: 400	The S VIPER U.S. A Powers I: Solo s 12-	uperhur 8- .rmy 8- : 14- lier 11-			
400	Matching Com					
15			ation: 0	verconfidence (Very		
15	Common, Moderate) Social Complication: Secret Identity (Frank Costen) (Frequently, Major)					
15	Unluck 3d6	,				
30	Vulnerability: 2 x STUN from Physical HKAs (Very Common)					
	Total Complications Value: 75 Experience Points: 0					

Powers/Tactics: Pulsar has energy powers. He can fire power-blasts, fly, and protect himself with a force field. He can even use his power to "juice up" an otherwise ordinary punch — a tactic he loves to use to show how macho and tough he is. The only downside to Pulsar's powers is the way they altered his molecular structure, making him vulnerable to things that pierce his skin — bullets, knives, and so on. Energy seeps out of cuts and punctures like blood gushing from a wound, causing him intense pain.

Quote: "Now you'll see what *true power* is!"

Appearance: Pulsar wears a bodystocking that's colored a green-tinted chrome. On his chest there's a white starburst symbol with a silvery green center. His half-face mask, the same color as his bodystocking, includes a set of darker green eye-protecting goggles. His boots and short gloves are a metallic green.



126 ■ Powers Hero System 6th Edition

Background/History:

When he was young, Valerius trained to become a harper, but soon discovered he had a talent for spellcasting and pursued that instead. He became a powerful wizard, one specializing in fire spells. Since then he's participated in many adventures, during one of which he found a powerful magical artifact called the Greater Orb Of Fire. He thinks he has yet to unlock the Orb's full powers.

Personality/Motivation:

Thanks to his bardic training, Valerius lacks the somber mien of so many wizards. Quickwitted, gregarious, talkative, entertaining, and ever-curious about the world around him, he makes friends easily. He's equally at home in the company of kings and peasants, and seems able to command the respect of all and sundry for both his wisdom and his power.

VALERIUS THE HARPER

Val 10	Char STR	Cost 0	Roll 11-	Notes Lift 100 kg; 2d6 HTH damage [1]	
14 15 18 10 20	DEX CON INT EGO PRE	8 5 8 0 10	12- 12- 13- 11- 13-	PER Roll 13-	
5 5 3 3	OCV DCV OMCV DMCV SPD	10 10 0 0 10		Phases: 4, 8, 12	
4 4 5 30 10 24		2 2 1 2 0 2	Total (Total: 4 PD (0 rPD) Total: 4 ED (0 rED) Characteristics Cost: 7	0
Mov	ement:	Runi	ning: 12m		
Cost 8 15 10 10 8 18 21 17 9 8	Belzor Fireba Jezric Khelre Protec Quenc Stelrai Valeriu Wizard	ath's Sp II s Spell d's Flan tion Fro h Flame	Of True of the committen of the committe	/aking Dreams Seeming	2 4 18 0 4 5 6 5 3 3

SPELLS

Here's game information on Valerius's spells. Some of them have a Limitation called Spell, which restricts the way Valerius can use them (he can't perform a Haymaker with them, for example).

BELZORATH'S SPELL OF WAKING DREAMS

Effect: Images to Sight, Touch, and Hearing Sense Groups

Target: 4m Radius

Casting Time: Half Phase (Attack Action)

Casting Procedures: Focus, Gestures, Incantations

Duration: Constant Range: 200m

Magic Roll Penalty: -2

END Cost: 2

Description: This spell, crafted aeons ago by the famed sorcerer Belzorath and since refined and perfected by many hands, allows the caster to create illusions so believable they even appear real to the touch.

Game Information: Images to Sight, Touch, and Hearing Sense Groups, Area Of Effect (4m Radius; +1/4) (25 Active Points); OAF (Wizard's Staff; -1), Gestures (-1/4), Incantations (-1/4), Requires A Sorcery Roll (-1/2). Total cost: 8 points.

Skil	
8	+2 to Magic Skill Rolls
5	+1 with Magic Spells
3	Greater Orb Of Fire: +3 with Elemental Magic
	(Fire) rolls OAF (-1)
2	Cryptography 13-; Translation Only (-½)
2 3 5	High Society 13-
5	Knowledge Skill: Arcane And Occult Knowledge 15-
2	Knowledge Skill: Herbalism 11-
2	Knowledge Skill: History 11-
2 2 2 1	Knowledge Skill: Legends And Lore 11-
1	Literacy
3	Power: Air Magic 13-
7	Power: Fire Magic 15-
5	Power: Sorcery 14- Power: Wizardry 14-
5 2	Professional Skill: Play Harp 11-
2	Professional Skill: Singing 11-
1	Riding 8-
1	WF: Staff
Tota	l Powers & Skills Cost: 183
Tota	I Cost: 253
175	
15	Hunted: Taal Salira (Infrequently, Mo Pow, Kill)
15	Hunted: Lord Garethon (Infrequently, Mo Pow, NCI,
	Limited Geographical Area, Kill)
10	Psychological Complication: Self-Sacrificing;
	Willing To Risk His Life In The Cause Of Good
10	(Common, Moderate)
10	Psychological Complication: Touchily Proud; Takes Offense Easily (Common, Moderate)

FIREBALL

Effect: RKA 3d6 Target: 8m Radius

Casting Time: Half Phase (Attack Action)

Total Complications Value: 50 **Experience Points: 78**

Casting Procedures: Focus, Gestures, Incantations

Duration: Instant Range: 300m Magic Roll Penalty: -4

END Cost: 4

Description: A favorite of many mages, this spell produces a large sphere of magefire hot enough to injure

almost any foe.

Game Information: RKA 2d6, Area Of Effect (8m Radius; +1/2) (45 Active Points); OAF (Wizard's Staff; -1), Gestures (-1/4), Incantations (-1/4), Requires A Fire Magic Roll (-1/2). Total cost: 15 points.

Hero System Basic Rules - Chapter Five

JEZRIC'S SPELL OF TRUE SEEMING

Effect: Multiform (16 animals of up to 200 points each)

Target: Self

Casting Time: Half Phase

Casting Procedures: Gestures, Incantations

Duration: Constant (see text)

Range: Self

Magic Roll Penalty: -6

END Cost: 18

Description: This spell allows the caster to assume the form of various animals. However, he must not spend too long in any one form, lest he take on the animal's personality and instincts and remain trapped in that form forever.

This spell counts as Constant because it costs END to change forms. Since it costs no END to maintain the change, and it has the Personality Loss Limitation, the character does not revert to his true form if Knocked Out while in animal shape; he retains the animal form.

Game Information: Multiform (16 animals of up to 200 points each) (60 Active Points); Costs Endurance (to change only; -½), Increased Endurance Cost (3x END; -1), Extra Time (1 Turn; -1¼), Gestures (-¼), Incantations (-¼), Personality Loss (1 Hour; -1), Requires A Wizardry Roll (-½). Total cost: 10 points.

KHELRED'S FLAMMIFER

Effect: 1 point RKA, AP **Target:** 16m Radius, Selective

Casting Time: Half Phase (Attack Action) **Casting Procedures:** Gestures, Incantations

Duration: Uncontrolled (until runs out of fuel, or is extin-

guished) **Range:** 50m

Magic Roll Penalty: -2

END Cost: 0

Description: One of the first spells bought by any fire mage, Khelred's Flammifer allows a wizard to set flammable objects on fire. He can light every flammable object within an 16m radius (including things like other peoples' clothes, hair, and fur), or only specified objects.

Any flammable object that touches an object lit on fire with the Flammifer also catches fire. The flames keep burning until they run out of fuel or air, or someone puts them out. Dousing one burning person or object doesn't affect any of the others; each person or object must be extinguished individually.

Game Information: RKA 1 point, Area Of Effect (16m Radius Selective, +1), Constant (+½), Reduced Endurance (0 END; +½), Armor Piercing (+⅓), Uncontrolled (spell ends when it runs out of fuel or oxygen, or someone extinguishes the flames; +½) (19 Active Points); Gestures (-⅓), Incantations (-⅓), Requires A Fire Magic Roll (-½). Total cost: 9 points.

PROTECTION FROM FIRE

Effect: Resistant Protection (14 ED), Only Versus Fire

Target: One person **Casting Time:** Half Phase

Casting Procedures: Focus, Gestures, Incantations

Duration: Uncontrolled (duration of 1 Hour, +1 Hour per
+1 by which the character makes his Elemental Magic

(Fire) roll)

Range: Touch

Magic Roll Penalty: -3 END Cost: 3 to cast

Description: This spell allows the caster to confer on himself a high degree of protection from fire attacks. The defense applies against both normal and magical fire, and lasts for a minimum of 1 Hour. For each point by which the caster makes his Elemental Magic (Fire) roll, the duration increases for 1 Hour. The recipient of the spell may choose at any time to end it.

Game Information: Resistant Protection (14 ED), Uncontrolled (see summary; +½) (31 Active Points); OAF (Wizard's Staff; -1), Costs Endurance (only to cast; -¼), Gestures (-¼), Incantations (-¼), Only Versus Fire (-½), Requires A Fire Magic Roll (-½). Total cost: 8 points.

QUENCH FLAME

Effect: Dispel Fire 14d6
Target: One character

Casting Time: Half Phase (Attack Action)

Casting Procedures: Focus, Gestures, Incantations

Duration: Instant **Range:** 360m **Magic Roll Penalty:** -5

END Cost: 5

Description: What a fire mage calls up, he must be able to put down. This spell lets him do just that. It extinguishes fires both mundane and magical, snuffing them out without so much as a puff of smoke remain-

ing.

Game Information: Dispel 12d6, any Fire power one at a time (+½) (54 Active Points); OAF (Wizard's Staff; -1), Gestures (-¼), Incantations (-¼), Requires A Fire Magic Roll (-½). Total cost: 18 points.

STELRANE'S SPELL OF DISPERSION

Effect: Dispel Magic 14d6 **Target:** One character

Casting Time: Half Phase (Attack Action)

Casting Procedures: Focus, Gestures, Incantations

Duration: Instant **Range:** 520m **Magic Roll Penalty:** -6

END Cost: 6

Description: One of the most basic spells in any wizard's arsenal, the Spell Of Dispersion breaks apart and neutralizes mystic energies, causing spells to cease functioning.

Game Information: Dispel 14d6, any Magic power one at a time (+½) (63 Active Points); OAF (Wizard's Staff; -1), Gestures (-¼), Incantations (-¼), Requires A Wizardry Skill Roll (-½). Total cost: 21 points.

Powers/Tactics: An accomplished wizard, Valerius has a wide selection of spells to call upon, though he favors spells that use or control the Element of Fire. In combat he usually remains in the rear, taking advantage of his spells to attack his enemies at range. He concentrates on enemy archers or spellcasters first, warriors second.

Quote: "Do not think you can stand before one who commands the power of magefire!"

Appearance: Valerius is a human wizard who stands about 6'0" tall and has a trim, fit build. He uses a silver fillet to bind his long, dark brown hair back out of his eyes. His cleanshaven face betrays his age of about 40. Although his countenance is generally lighthearted, optimistic, and inquisitive, the cares of a wizard are many, and sometimes furrow his brow or raise a look of anger. His look can become deadly serious and stern quickly.

Valerius carries his Wizard's Staff, a long, straight, polished length of black wood about his height, at all times, only putting it aside (and within easy reach!) when he needs to use both hands. Topping the staff is a golden dragon which clasps with its body/legs the Greater Orb of Fire, a powerful magical artifact.

VALERIUS'S SPARKLINGS

Effect: RKA 2d6, AP **Target:** 1m Radius Accurate

Casting Time: Half Phase (Attack Action)

Casting Procedures: Focus, Gestures, Incantations

Duration: Instant **Range:** 300m

Magic Roll Penalty: -5

END Cost: 5

Description: Valerius's primary attack spell is one he developed himself. It "conjures" a small, intensely hot wisp of flame resembling a ghost, wraith, or miniature fire elemental. This "being" flies toward the target, causing intense pain and burns when it hits.

Game Information: RKA 2d6, Area Of Effect (1m Radius Accurate; +½), Armor Piercing (+¼) (52 Active Points); OAF (Wizard's Staff; -1), Gestures (-¼), Incantations (-¼), Requires A Fire Magic Roll (-½). Total

cost: 17 points.

WIZARD'S POWER

Effect: +30 PRE, Only For Presence Attacks

Target: Self

Casting Time: Half Phase (Attack Action)

Casting Procedures: None

Duration: Constant **Range:** Self

Magic Roll Penalty: -3

END Cost: 3

Description: This spell surrounds the caster's body with a display of arcane power that impresses and cows those who witness it. He need not gesture or incant to invoke this ability, nor use a Wizard's Staff or material components; he simply calls upon his innate mystic powers.

Game Information: +30 PRE (30 Active Points); Only For Impressiveness/Fear Presence Attacks (-1½), Costs Endurance (-½), Requires A Wizardry Roll (-½). Total cost: 9 points.

WIZARD'S SHIELD

Effect: Resistant Protection (10 PD/10 ED)

Target: Self

Casting Time: Half Phase

Casting Procedures: Focus, Gestures, Incantations

Duration: Constant **Range:** Self

Magic Roll Penalty: -3

END Cost: 3

Description: A basic defensive spell taught to many mages, the Wizard's Shield provides protection against most forms of attack. It does not shield the caster against exotic forms of attack created by some spells.

Game Information: Resistant Protection (10 PD/10 ED) (30 Active Points); OAF (Wizard's Staff; -1), Costs Endurance (-½), Gestures (-¼), Incantations (-¼), Perceivable (-0), Requires A Wizardry Roll (-½). Total

cost: 8 points.







HERO SYSTEM GLOSSARY

6E: The HERO System 6th Edition core rulebooks (usually written as 6E1 for Volume I: Character Creation and 6E2 for Volume II: Combat And Adventuring).

Aborting An Action: Taking an Action early to do something defensive. See

Action: Any act a character can perform during a Phase (q.v.).

Active Points: The total cost of a power after all Adders and Advantages are applied (without reducing the cost via Limitations or other modifiers). For example, a Blast 8d6 has 40 Active Points (8 x (5 points per d6)); a Blast 8d6, Double Knockback has 60 Active Points ((8 x (5 points per d6)) x1.5). Also referred to as Active Cost.

ACV: Alternate Combat Value, a Power Modifier that switches the type of Combat Value used with a Power.

Adder: An improvement to a Power which costs a flat amount of points, rather than multiplying the cost like an Advantage does. For example, an Entangle which Stops A Given Sense costs +5 or +10 Character Points.

Advantage: A modifier applied to a Power to make that Power more useful or effective. This increases the cost of the Power.

AP: Armor Piercing, an Advantage.

Attack Action: An Action requiring or involving an Attack Roll (*q.v.*). Performing an Attack Action ends a character's Phase.

Attack Roll: The roll made to determine if an attack hits the target. The character adds 11 to his OCV, then rolls 3d6 and subtracts it from that total. The result is the DCV he can hit. See BR 94.

AVAD: An Attack Versus Alternate Defenses; an attack with that Advantage applied to it to switch the type of defense it applies against (see BR 64).

Base: Refers to a Characteristic, Skill, or Power at its lowest or most primary level, without any additional modifi-

ers, bonuses, Adders, Advantages, and so forth. For example, "base DEX Roll" means the DEX Roll calculated as (9 + (DEX/5)), without adding any bonuses from Skill Levels or other sources. "Base Points" means the Character Points each character receives "for free" at the beginning of the game, which he supplements by taking Complications.

BODY: A Characteristic representing how much injury a character can withstand before dying.

BR: The *HERO System* Basic Rulebook (this book).

Breakout Roll: The roll made by the victim of certain Mental Powers to resist or break free from the effects of those Powers. See BR 40.

Characteristic: One of a character's innate physical or mental capabilities, such as Strength, Intelligence, or Speed.

Characteristic Maxima: An optional upper limit on the Characteristics of normal humans. Beyond this limit they must pay double to increase their Characteristics. See BR 20.

Characteristic Roll: A roll, similar to a Skill Roll, derived from a Characteristic using the formula (9+(CHAR/5)). Characters use Characteristic Rolls to determine whether they can accomplish certain tasks.

Character Points: The points used to create a character by purchasing Characteristics, Skills, Perks, Talents, and Powers.

Combat Movement: Moving while trying to present a difficult target and seeking out targets to attack. A character using Combat Movement gets his full OCV and DCV, but moves more slowly than one using Noncombat Movement (*a.v.*).

Combat Value: See CV.

Complication: A drawback, disadvantage, or ongoing problem a character suffers from. Complications help to define a character and make him more fun to play. See BR 78 for more information.

CON: Constitution, a Characteristic.

CSL: Combat Skill Level.

CV: Combat Value, two Characteristics that determine a character's effectiveness in combat. One, Offensive Combat Value (OCV), indicates how accurate he is in general; the other, Defensive Combat Value (DCV), indicates how hard it is to hit him. CV is then modified by Combat Maneuvers, equipment, surprise, Combat Skill Levels, and other factors. For Mental Powers, you use the two Mental Combat Value (MCV) Characteristics, Offensive Mental Combat Value (OMCV) and Defensive Mental Combat Value (DMCV), and then apply any modifiers.

For more information on calculating CVs, see Fighting, BR 94.

d6: A six-sided die.

DCV: Defensive Combat Value. See CV.

Damage Class: An incremental measurement of the amount of damage an attack does. See Determining Damage, BR 101.

DMCV: Defensive Mental Combat Value. See CV.

Defensive Action: An Action which characters can Abort to, or which automatically goes first if attempted by a character with a Held Action (*q.v.*) simultaneously with a non-defensive Action by another character. See BR 93

Delay An Action: See Held Action.

DEX: Dexterity, a Characteristic.

DNPC: Dependent Non-Player Character, a Complication.

ED: Energy Defense, a Characteristic.

Effect Roll: The roll made to determine the effect of a Mental Power on a target. See BR 39. In a more generic sense, it can also mean the roll made to determine the effect of any Power.

EGO: Ego, a Characteristic.

END: Endurance, a Characteristic.

Experience Points: Character Points awarded during a campaign to reflect characters' accomplishments and players' roleplaying skills. Experience Points are spent to improve existing abilities and learn new ones.

Full Move: An Action a character takes in which he moves more than half of his meters of movement.

Full Phase: An Action that requires a character's entire Phase to perform. Examples of Full Phase Actions include using more than half of your meters of movement (*i.e.*, a Full Move), taking a Recovery, recovering from being Stunned, changing a Clip, or attacking before making a Half Phase Action.

GM: Game Master — the originator, narrator, "director," referee, and arbiter of a roleplaying game session.

HA: Hand-To-Hand Attack (a Power).

Half Move: An Action a character takes in which he moves up to half of his meters of movement.

Half Phase, Half Phase Action: An

Action which only requires half a Phase to perform (in other words, a character can perform two Half Phase Actions per Phase). Half Phase Actions include using up to half of your meters of movement, or opening a door. Attacks only take a Half Phase if made after performing any other type of Half Phase Action.

Hand-To-Hand Combat (HTH): Combat between characters who are within Reach of each other (about 1m in most cases). Usually HTH Combat involves punching or melee weapons such as swords, not attacks that work at Range (such as guns or energy blasts). See Reach.

Held Action: An Action not taken on the character's DEX in a Phase, but instead "held" or delayed until a later DEX or Segment for some reason.

Heroic: General term for campaigns in which the PCs are primarily "normal," having Skills, Perks, and possibly Talents or minor special abilities built with Powers, but few or no overt superhuman powers.

HKA: Hand-To-Hand Killing Attack (a Power).

Holding An Action: See Held Action.

HRRP: High Range Radio Perception (an Enhanced Sense).

HTH: Hand-To-Hand Combat (q.v.)

IAF: Inobvious Accessible Focus, a type of Limitation.

IIF: Inobvious Inaccessible Focus, a type of Limitation.

INT: Intelligence, a Characteristic.

IPE: Invisible Power Effects, an Advantage.

KA: Killing Attack.

Killing Damage: The damage done by Killing Attacks, such as bullets, knives, claws, and the like. To determine it, roll the dice. The total on the dice is the amount of BODY the target takes. To determine the STUN damage done, roll ½d6 and multiply the BODY done by the number rolled. Only Resistant Defense protects against the BODY done by Killing Damage. For complete information, see Determining Damage in Chapter Four of BR.

Knockback (KB): Being knocked backward by the force of an attack, a possible effect of being hit in combat. See BR 103.

Knocked Out: Unconscious. A character is Knocked Out when he loses all of his STUN due to damage from attacks. See Effects Of Damage in Chapter Four of BR.

KS: Knowledge Skill.

Limitation: A modifier applied to a Power which makes that Power less useful, or restricts its use in some way. This reduces the cost of the Power. A Power with a Limitation has been "Limited."

Line Of Sight: The method by which characters target Mental Powers. See BR 39.

LOS: Line Of Sight (q.v.).

LS: Life Support (a Power).

m: An abbreviation for "meter," the standard unit of measurement in the *HERO System*.

MCV: Mental Combat Value. See CV.

MCV Attack Roll: The roll made to determine if a mental attack hits the target. The character adds 11 to his OMCV, then rolls 3d6 and subtracts it from that total. The result is the DMCV he can hit. See BR 96.

NCI: Noncombat Influence. See Hunted, BR 80.

NCM: Noncombat Movement (q.v.).

NND: A No Normal Defense attack, a form of AVAD (q.v.).

Noncombat Movement: Moving without trying to present a difficult target or seeking targets to attack so as to

achieve higher speeds. Characters using Noncombat Movement are at ½ DCV, 0 OCV.

Nonresistant: Normal Defenses (*q.v.*) — defenses which don't protect against the BODY of Killing Damage.

Nontargeting Sense: A Sense which a character cannot use to locate targets in combat. For normal humans, Nontargeting Senses include Hearing, Smell, and Taste. See Targeting Sense.

Normal Damage: The damage done by most attacks, including Blasts, fists, clubs, and the like. To determine it, roll the dice. The total on the dice is the amount of STUN the target takes. The BODY is determined by looking at the numbers rolled: every 1 rolled does 0 BODY, every 2-5 rolled does 1 BODY, and every 6 rolled does 2 BODY. (Thus, the number of BODY done is usually close to the number of dice rolled.) Normal Damage is affected by both Normal and Resistant Defenses. See Determining Damage, BR 101.

Normal Defenses: Defenses which protect against Normal Damage, but not against the BODY of Killing Damage. See BR 101.

NPC: Nonplayer Character. See Character.

OAF: Obvious Accessible Focus, a type of Limitation.

OCV: Offensive Combat Value. See CV.

OMCV: Offensive Mental Combat Value. See CV.

OIF: Obvious Inaccessible Focus, a type of Limitation.

OIAID: Only In Alternate Identity, a Limitation representing a Power that only works when the character is in a specific identity or form.

PD: Physical Defense, a Characteristic.

PER Roll: Perception Roll, a roll made to see if a character perceives something with one of his Senses. A character's base PER Roll is (9+(INT/5)) or less.

Phase: A Segment (*q.v.*) on which a character can perform an Action. A character's SPD determines his Phases. See also Full Phase, Half Phase, and Zero Phase Action.

Post-Segment 12: A period between Turns that takes no time. After each Segment 12, a Turn ends, and in the Post-Segment 12 period before the next Turn begins, characters automatically get to take a Recovery.

Power: When capitalized (Power), this term signifies a game element typically used to build the unusual or superhuman abilities characters have in some campaigns (such as the spells of a wizard or the superpowers of a superhero). Characters also use Powers to build many types of equipment. Powers are purchased with Character Points.

When not capitalized (power), this term signifies any unusual or superhuman ability a character may possess. Typically players create these abilities with Powers.

PRE: Presence, a Characteristic.

PS: Professional Skill.

Ranged Combat: Combat which takes place at any distance beyond HTH Combat range and involves the use of ranged attacks such as firearms, energy bolts, arrows, or thrown knives.

Range Modifier: A penalty to an Attack Roll which represents how much more difficult it is to hit targets far away from you. The further away a character is from a target, the greater the Range Modifier (and thus the worse the penalty). The Range Modifier also applies to PER Rolls.

Reach: A character's Reach is 1 meter around himself — about the length of an ordinary human arm, with a little extra space to allow for the minor movement that occurs during any combat situation. A character can extend his reach by using certain weapons or buying the Power Stretching.

Real Points: The final cost of a power after all Advantages and Limitations are applied — the actual number of points the character spends to buy the power. For example, a Blast 8d6 bought with the Limitation OAF costs 20 Real Points (a base cost of 40 Active Points, subject to a -1 Limitation). Also referred to as Real Cost.

REC: Recovery, a Characteristic.

Recovery:

1. A Characteristic (REC) that measures how fast a character Recovers from taking damage.

2. An Action in which a character gets back his REC worth of STUN and END. All characters get an automatic Recovery in Post-Segment 12. This is also called "taking a Recovery."

Resistant Defenses: Defenses which protect against Killing Damage. See Killing Damage, Normal Defenses.

RKA: Ranged Killing Attack.

RSL: Ranged Skill Level. See BR 28.

Segment: The smallest unit of time in the game, equal to 1 second. There are 12 Segments in a Turn. A Segment on which a character can act is one of that character's Phases (*q.v.*).

Skill: A learned ability or body of knowledge the character possesses. Examples include the ability to pick locks, drive a car, or know all about literature. Characters purchase Skills with Character Points.

Skill Versus Skill Contest: A method for resolving competing actions. The character taking action makes a Skill Roll, and if he succeeds, the character opposing him has a -1 to his Skill Roll for every 1 point the first character made his roll by.

Slot: One of the powers within a Multipower. For example, a Multipower with Blast, Killing Attack, Flight, and Resistant Protection has four slots, one with each power.

SPD: Speed, a Characteristic.

Special Effects: The defining features of a power or maneuver, chosen by the player. Special effects determine an ability's appearance and manifestation, how a power or maneuver is used, what Advantages and Limitations it has, and so forth. Examples of special effects include Fire, Weather, Sound, Gadget, Mutant Powers, Cosmic Energy, or Electricity. A Blast defined as projecting a bolt of flame at the target would have a Fire special effect. See BR 34.

SS: Science Skill.

STR: Strength, a Characteristic.

STUN: Stun, a Characteristic.

Stunned: A character becomes Stunned when he takes more STUN damage from a single attack than he has points of CON. See Effects Of Damage, BR

Superheroic: General term for campaigns in which the Player Characters are primarily superhuman, having not only Skills, Perks, and Talents, but overt unusual or superhuman abilities created with Powers.

Taking A Recovery: See Recovery.

Talents: Weird and unusual abilities some characters possess. Examples include Ambidexterity, Eidetic Memory, and Lightning Reflexes.

Targeting Sense: A Sense a character can use to determine the exact location of targets in combat (and therefore attack them at no penalty). For normal humans, Sight is the only Targeting Sense. See Senses And Perception, BR 90.

TF: Transport Familiarity, the Skill of knowing how to drive or pilot various types of vehicles.

Time Chart: A chart in the game used to determine the effects of powers and abilities which work over long periods of time. See BR 23.

Turn: A unit of time in the game equal to 12 seconds. Each second is called a Segment.

Unified Power: A Limitation that "links" two or more abilities together so that they're affected simultaneously by negative Adjustment Powers. See BR 71.

Value: The number defining a Characteristic or Advantage.

WF: Weapon Familiarity, the Skill of using various types of weapons.

Zero Phase Action: An Action which takes so little time that it can be performed at the beginning a Phase or after a character makes a Half Phase Action, but not after performing a Full Phase Action or making an attack. Zero Phase Actions include turning a Power on or off or switching slots in a Multipower.

Aborting an Action: 93

INDEX

Absolute Time Sense (Talent): 32 Accidental Change (Disadvantage): 79 Acrobatics (Skill): 25 Acting (Skill): 25 Actions: 7, 92 Active Sonar (Enhanced Sense): 48 Adjustment Powers (Power category): 37-38 Advantages: 7, 62 Affects Desolidified (Advantage): 62 Aid (Power): 45 Alternate Combat Value (Advantage): 63 Always On (Limitation): 68 Ambidexterity (Talent): 32 Animal Handler (Skill): 25 Area Of Effect Attack (Combat Modifier): 96 Area Of Effect (Advantage): 63 Armor: 120 Armor Piercing (Advantage): 64 Attack Actions: 93 Attack Powers (Power category): 38 Attack Rolls: 94 Attack Versus Alternate Defense (Advantage): 64 Attacking: 7, 94 Autofire (Advantage): 64 Autofire (Combat Modifier): 97 Barrier (Power): 45 Behind Cover (Combat Modifier): 97 Benchmarks for Characteristics: 20-21 Blast (Power): 45 Block (Combat Maneuver): 98 Body (BODY) (Characteristic): 17, 19 **Body-Affecting Powers** (Power category): 38 Brace (Combat Maneuver): 98 Breakfall (Skill): 25 Breaking things: 112

Breakout Rolls: 40 Breath, holding: 104 Bribery (Skill): 25 Bugging (Skill): 25 **Bump Of Direction** (Talent): 32 Bureaucratics (Skill): 25 Calculations: 6 Caution Sign icon: 34 Change Environment (Power): 46 Character Points: 14 Character Sheet: 135 Characteristic Maxima: 19 Characteristics: 6, 17 Characteristics (Power): 46 Charges (Advantage or Limitation): 64, 68 Charm (Skill): 25 Chemicals, damage from: 111 Choke Hold (Martial Maneuver): 100 Clairsentience (Power): 46 Climbing (Skill): 25 Clinging (Power): 46 Combat: 7, 90-108 Combat Driving (Skill): 25 Combat Piloting (Skill): 25 Combat Sense (Talent): 32 Combat Skill Levels (Skill): 26 Complementary Skills: 23 Complications: 6, 14, 78 Computer Programming (Skill): 26 Concealment (Skill): 26 Concentration (Limitation): 68 Constant Powers: 36, 64 Constitution (CON) (Characteristic): 17-18 Contact (Perk): 31 Contortionist (Skill): 26 Conversation (Skill): 26 Costs Endurance (Limitation): 69 Criminology (Skill): 26 Cryptography (Skill): 26 Cyberware (example powers): 73

Damage: 8, 101

tage): 63

Damage Class: 101

Damage Shield (Advan-

Danger Sense (Talent): 32 Darkness (Power): 47 DCV, calculating: 95 Death: 103 Deduction (Skill): 26 Defender (example character): 122 Defense Powers (Power category): 39 Defensive Combat Value (DCV) (Characteristic): 17-18, 95 Defensive Mental Combat Value (DMCV) (Characteristic): 17, 19 Defensive Strike (Martial Maneuver): 100 Delaying a Phase: 93 Demolitions (Skill): 26 Density Increase (Power): 47 Dependence (Disadvantage): 79 Dependent NPC (Disadvantage): 79 Desolidification (Power): 47 Detect (Enhanced Sense): 49 Dexterity (DEX) (Characteristic): 17-18 Dice: 6, 7, 94 Disarm (Combat Maneuver): 98 Discriminatory (Sense Modifier): 49 Disguise (Skill): 27 Dispel (Power): 47 Distinctive Features (Disadvantage): 80 Dodge (Combat Maneuver): 98 Double Jointed (Talent): 32 Drain (Power): 48 Drowning: 104 Duration Advantages (Advantage): 64 Duration of Powers: 36 Effect Rolls: 39 Ego (EGO) (Characteristic): 17-18 Eidetic Memory (Talent): 32 Electricity, damage from: 111 Electronics (Skill): 27 Enchanted Items (example

powers): 76

Encumbrance (Combat Modifier): 97 Endurance (END) (Characteristic): 17, 19 **Endurance cost for Powers** and abilities: 36, 93 Endurance Limitations (Limitation): 69 Energy Defense (ED) (Characteristic): 17, 19 Enhanced Hearing (Enhanced Sense): 48 Enhanced Perception (Sense Modifier): 49 Enhanced Radio (Enhanced Sense): 48 **Enhanced Senses** (Power): 48-50 Enhanced Sight (Enhanced Sense): 49 Enraged/Berserk (Disadvantage): 80 Entangle (Power): 50 Environment, the: 109-12 **Environmental Conditions** (Combat Modifier): 97 **Environmental Movement** (Talent): 32 Equipment: 113-20 Everyman Skills: 23 Example of combat: 106 Explosives: 119 Extra Damage Class (Martial Arts): 100 Extra Limbs (Power): 51 Extra Time (Limitation): 69 Extra-Dimensional Movement (Power): 50 Falling: 110 Familiarity with a Skill: 23 Fast Draw (Skill): 27 Faster-Than-Light Travel (Power): 51 Fire, damage from: 111 Firebrand (example character): 10 Flash (Power): 51 Flash Defense (Power): 52 Flight (Power): 52 Focus (Limitation): 69 Follower (Perk): 31 Forensic Medicine (Skill): 27 Forgery (Skill): 27

Full Phase Actions: 92

Gambling (Skill): 27 Gestures (Limitation): 70 Glossary: 130 Grab (Combat Maneuver): 98 Growth (Power): 52 Half Phase Actions: 92 Hand-To-Hand Attack (Power): 52 Haymaker (Combat Maneuver): 99 Healing (Power): 52 Height, standard: 6 Help, where to get some: 5 Heroic characters: 14 High Range Radio Perception (Enhanced Sense): 49 High Society (Skill): 27 Holding An Action: 93 Holding breath: 104 Hunted (Disadvantage): 80 Images (Power): 53 Incantations (Limitation): 70 Increased Arc Of Perception (Sense Modifier): 49 Increased Endurance Cost (Limitation): 69 Increased Maximum Range (Advantage): 65 Infrared Vision (Enhanced Sense): 49 Initiative: 7, 91 Injury: 103 Instant Powers: 36 Intelligence (INT) (Characteristic): 17-18 Interrogation (Skill): 27 Introduction: 5 Inventor (Skill): 27 Invisibility (Power): 54 Invisible Power Effects (Advantage): 65 Irons, Randall (example character): 86-88 Killing Attack (Power): 54 Killing Damage attacks: 101 Killing Strike (Martial Maneuver): 100 Knockback: 103 Knockback Resistance (Power): 54 Knockout: 103

Knowledge Skill (Skill): 27

Larger Size Templates: 85

Language (Skill): 27

134 ■ Appendix Leaping: 17 Leaping (Power): 54 Legsweep (Martial Maneuver): 100 Life Support (Power): 55 Lightning Calculator (Talent): 32 Lightsleep (Talent): 33 Limitations: 7, 67 Limited Power (Limitation): 70 Line Of Sight: 39 Linked (Limitation): 70 Lipreading (Skill): 27 Lockpicking (Skill): 27 Luck (Power): 55 Machinery, breaking: 112 Martial Arts (Skill): 28, 100 Martial Block (Martial Maneuver): 100 Martial Disarm (Martial Maneuver): 100 Martial Dodge (Martial Maneuver): 100 Martial Escape (Martial Maneuver): 100 Martial Grab (Martial Maneuver): 100 Martial Strike (Martial Maneuver): 100 Martial Throw (Martial Maneuver): 100 Matching Complications: 14 Mechanics (Skill): 28 Mental Awareness (Enhanced Sense): 48 Mental Blast (Power): 55 Mental Combat: 96 Mental Defense (Power): 55 Mental Illusions (Power): 56 Mental Powers (Power category): 39-40 Meters: 6, 91 Microscopic Vision (Enhanced Sense): 49 Mimicry (Skill): 28 Mind Control (Power): 56 Mind Link (Power): 57 Mind Scan (Power): 57 Modifiers for Skills: 22 Money (Perk): 31 Move By (Combat Maneuver): 100 Move Through (Combat Maneuver): 100 Movement: 6, 91

Movement Powers (Power category): 40 Multiform (Power): 58 Multipower: 7, 72 Navigation (Skill): 28 Negative Reputation (Disadvantage): 81 Nerve Strike (Martial Maneuver): 100 Nightvision (Enhanced Sense): 49 No Normal Defense (Advantage): 64 No Range Modifier (Advantage): 65 Nontargeting Senses: 90 Normal Damage attacks: 101 Normal Defenses: 101-02 OCV, calculating: 95 Off Hand (Combat Modifier): 97 Offensive Combat Value (OCV) (Characteristic): 17-18, 95 Offensive Mental Combat Value (OMCV) (Characteristic): 17-18 Offensive Strike (Martial Maneuver): 100 Only In Alternate Identity (Limitation): 70 Oratory (Skill): 28 Paramedics (Skill): 28 Peceivability of Powers: 37 Perceivable (Limitation): 70 Perception Rolls: 90 Perfect Pitch (Talent): 33 Perks: 7, 31 Persistent Powers: 36, 64 Personal Immunity (Advantage): 65 Persuasion (Skill): 28 Phase: 91 Physical Complication (Disadvantage): 81 Physical Defense (PD) (Characteristic): 17, 19 Power (Skill): 28 Power Defense (Power): 58 Powers: 7, 34-61 Powers Tables: 42-43 Presence (PRE) (Characteristic): 17-18

Presence Attacks: 105

Professional Skill (Skill): 28

Proficiency with a Skill: 23

Psionic Powers (example powers): 74 **Psychological Complication** (Disadvantage): 81 Pulsar (example character): 124 Radar (Enhanced Sense): 48 Radio Perception/Transmission (Enhanced Sense): 48 Range (Sense Modifier): 49 Range Advantages (Advantage): 65 Range Limitations (Limitation): 71 Range of Powers: 36 Range Modifier: 96 Range Skill Levels (Skill): 28 Ranged (Advantage): 65 Reasoning from special effects: 35 Recovering from being Stunned: 103 Recovery: 104 Recovery (REC) (Characteristic): 17, 19 Reduced Endurance (Advantage): 65 Regeneration (Power): 58 Requires A Roll (Limitation): 71 Resistance (Talent): 33 Resistant Defenses: 101-02 Resistant Protection (Power): 59 Riding (Skill): 29 Rivalry (Disadvantage): 82 Rounding when calculating: 6 Running: 17 Running (Power): 59 Sacrifice Throw (Martial Maneuver): 100 Scale, game: 6, 91 Science Skill (Skill): 29 Security Systems (Skill): 29 Segment: 91 Sense (Sense Modifier): 49 Sense-Affecting Powers (Power category): 40 Senses and Sense

Groups: 48, 90

category): 41

Shields: 120

Sensory Powers (Power

Shadowing (Skill): 29

Set (Combat Maneuver): 100

Hero System 5th Edition (Power): 59 Talents: 7, 32

fier): 98

fier): 98

Modifier): 49

Target Prone (Combat Modi-

Target Size (Combat Modi-

Targeting Sense (Sense

Targeting Senses: 90

Shrinking (Power): 59 Side Effects (Limitation): 71 Sights for guns: 120 Size Powers (Power category): 41 Skill Levels (Skill): 29 Skill Modifiers: 22 Skill Rolls: 22 Skill Versus Skill Contests: 23 Skills: 7, 22-30 Skills (Power): 59 Sleight Of Hand (Skill): 29 Smaller Size Templates: 84 Social Complication (Disadvantage): 82 Special effects: 34-35 Special Powers (Power category): 41 Speed (SPD) (Characteristic): 17, 19 Speed Chart: 91 Speed Reading (Talent): 33 Spells (example powers): 75 Spending Character Points: 14-16 Standard Powers (Power category): 41 Stealth (Skill): 29 Stop Sign icon: 34 Streetwise (Skill): 29 Strength (STR) (Characteristic): 17 Stretching (Power): 59 Strike (Combat Maneuver): 100 Striking Appearance (Talent): 33

Stun (STUN) (Characteris-

Superheroic characters: 14

Superpowers (example

Surprise Move (Combat

Surprised (Combat Modi-

Susceptibility (Disadvan-

Swimming (Power): 59

Swinging (Power): 60

Taking a Recovery: 104

Tactics (Skill): 30

Systems Operation (Skill): 29

tic): 17, 19

Stunning: 103

powers): 77

Modifier): 97

Survival (Skill): 29

fier): 97

tage): 82

Swimming: 17

Telekinesis (Power): 60 Telepathy (Power): 60 Teleportation (Power): 60 Telescopic (Sense Modifier): 49 Throwing: 18-19 Time Chart: 23 Tracking (Skill): 30 Tracking Smell (Enhanced Sense): 49 Trading (Skill): 30 Transform (Power): 61 Transport Familiarity (Skill): 30 Tunneling (Power): 61 Turn: 91 Ultrasonic Hearing (Enhanced Sense): 48 Ultraviolet Vision (Enhanced Sense): 49 Uncontrolled (Advantage): 65 Unfamiliar Weapon (Combat Modifier): 98 Unified Power (Limitation): 71 Universal Translator (Talent): 33 Unluck (Disadvantage): 83 Valerius the Harper (example character): 126 Vehicles: 114 Ventriloquism (Skill): 30 Vulnerability (Disadvantage): 83 Walls, breaking: 112 Weapon Element (Martial Arts): 100 Weapon Familiarity (Skill): 30 Weapons: 117 Weaponsmith (Skill): 30 Weight, standard: 6 X-Ray Vision (Enhanced Sense): 49 Zero Phase Actions: 92

Alternate	Identiti	es					ER	RO
Player Na	.me					SIXI	(ま EDI	TION
	CHAR/	CTE	RISTICS	CURRE	NT STATUS	EXPE	RIENCE P	POINTS
Val	Char STR DEX CON INT		S ROII	BODY	oum Current	Total Points Total Experience Sperience Un	i ence Earned pent	I
	EGO			VITAL IN	FORMATION	POR	TRAIT & N	NOTES
	PRE OCV			HTH damage (S	TR/5)d6 STR END Cost			
	DCV OMCV				5 6 7 8 9 10 11 12			
	DMCV		_	Base OCV	Base DCV	11		
	SPD			Base OMCV	Base DMCV	11		
	PD			Combat Skill Lo	evels	11		
	ED		_			11		
	REC		_			11		
	END					11		
	BODY		Total Cost			11		
	STUN			Presence Attac	k (PRE/5)d6	IJ		
AT	TACKS	& M/	ANEUVERS	DE	FENSES	۱ (
Maneuver Block	Phase 00	DCV E 0 +0 B	iffects block, abort	Туре	Amount/Effect	11		
Brace Disarm	0 +2 ½ -2		-2 OCV vs R. Mod. Disarm, STR v. STR	Normal PD Resistant PD		11		
Dodge	1/2 —	- +3 A	bort, vs. all attacks	Normal ED		11		
Grab Grab By	½ -1 ½† -3		arab 2 limbs Nove & Grab; +(v/10) to STR	Resistant ED		11		
Haymaker	1/2* +	0 -5 +	-4 DCs to attack	Mental Defense		11		
Move By Move Through	½† -2 1 ½† -v/		TR/2 + v/10; you take 1/3 TR + v/6; you take ½ or full	Power Defense		11		
Set Strike	1 +	1 +0 R	langed attacks only TR or weapon	Flash Defense				
							MOVEMEN	JT.
) 	Combat	Noncombat
				C ei	ENSES	Type Run (12m)	CUIIDAL	Noncombat
					LO INTE	Swim (4m)		

SENSES
Perception Roll (9+INT/5)
Enhanced and Unusual Senses

M	OVEMEN	IT
Туре	Combat	Noncombat
Run (12m)		
Swim (4m)		
H. Leap (4m)		
V. Leap (2m)		
Movement SFX		

CHARACTER	INFORMATION
Character Name_	
Height	_ Weight
Hair color	_ Eye color



CAMPAIGN INFORMATION
Campaign Name
Genre
Gamemaster

SKILLS, PERKS, & TALENTS			POWERS AND EQUIPMENT			
	Name	Roll	Cost	Name	Power/Equipment	END
				-		
			l —			
			l ——			
		· —	l —			
			l ——			
			l ——			
		· — [1-			
					_	
			l —			
			l ——			
			 			
			I		— ·	
			l —			
			l ——			
		· —				
			l ——			
			l ——			
		· —	l —			
			l ——	Total Powers/	Equipment Cost	
				ı	MATCHING COMPLICATIONS ()	
			Cost	Complication	1	
		· — [1—			
		· — [
						-
		- -				
	Total Civilla Davisa O Televis		 —			
	Total Skills, Perks, & Talents	S COST	l —	Total Complica	ations Points	

ANY HERO LESS SYSTEM!

The critically-acclaimed HERO System rules are now available in a condensed form: the Basic Rulebook!

The Basic Rulebook contains all of the core HERO System rules, including character creation, combat and adventuring, and equipment — but without all of the options and details found in the standard rulebook. The Basic Rulebook boils the HERO System down to its essential elements so you can easily teach yourself the game, bring new players into your campaign quickly, or refresh your memory on a crucial rule. And when you're ready to move up to the complete HERO System, learning it will be a snap because the Basic Rulebook's already taught you the basics!

But the **Basic Rulebook** doesn't sacrifice the flexibility, customizability, and freedom that are the hallmarks of the **HERO System**. With it you can create any sort of character, ability, weapon, spell, gadget, or vehicle you can think of. It lets you do just what you want to do: create great characters and games.

The Basic Rulebook includes:

- A quick introduction to the HERO System rules, with guidelines and suggestions for character creation
- Character creation rules, including Characteristics, Skills, Perks, Talents, Powers, Advantages, Limitations, Complications, and more
- Combat, adventuring, and task resolution rules that are easily learned but offer a wide range of tactics and abilities
- Five sample characters, plus hundreds of example abilities, spells, weapons, and vehicles.
- A comprehensive glossary and index so you can easily find just the rule you're looking for.





