



SCIENCE FICTION ROLE PLAYING

Because of the popularity of Many of the Tri Tac RPG's that have been out of print and the Requests by Gamers and Fans, Tri Tac Games has brought back the 1983 edition of the original **FRINGEWORTHY** in this PDF Format.

Fringeworthy ©1983 ©2001 by Richard Tucholka & Tri Tac Games

You are allowed to print this PDF for personal use but not for Resale. You may produce up to 12 copies of this book for your players. These files may not be transferred by any electronic media or on the Internet in any shape or form.

Tri Tac Games

tritacgames.com tritacgamers.com tritacsystems.podbean



HISTORY		
		<u>n</u>
MATERIALS NEEDED		
HATERIALS NEEDED		*
THE ED POWERS STORY, TERMS DE	CREDITS	
CHARACTER GENERATION	CNEDIIZ	
STATISTICS GENERATION		
	GAME DESIGN	Richard Tucholka
SKILLS GENERATION		Kathy Tucholka
SKILLS TYPES		
LANGUAGES	TECHNICAL	D. I I. D. 17
USING SKILLS	TECHNICAL	Robert Sadler
FABRICATION / REPAIR MODIFIERS	ADVICE	William G Welsh
COLECTION / REPAIR HODIFIERZ		David M Stein
EXPERIENCE	1. 1.	
MEDICAL SKILLS	A D T	Katha Tashalla
MEDICAL SKILL TYPES	ART	Kathy Tucholka
PORTALS AND PATHWAYS		Stewart Robertson
		Diana Harlan
ANTARCTICA		Elise Horowitz
EARTH PORTALS	10 - 10 - 10 - 10 - 10 - 10 - 10 - 10 -	
TRANSIT PORTALS / WARPS		
PLATFORMS	EDITING	David Donahue
PATHWAYS		Ken Hartson
		Terry Grossman
CONTROL PYLONS / KEYS	· · ·	Ron VanSteelan
CRYSTAL USE / NOTES ON PORTALS23	- -	
ALTERNATE WORLDS24		Allen Pruehs
MELLOR		Ree Pruehs
		Dena Mandrink
INTRODUCTION TO THE ENEMY		
MELLOR TYPES		David Peters
MELLOR STATISTICS.		
NOTES ON MELLOR	the second s	Mary Peters
LEVELS OF PLAY / DAMAGE	1	
	Based on the story "I	Fringeworthy" *1 979
LE	by Richard Tucholka	
ANIMAL ATTACKS		
BLADES / ATMOSPHERE	and the second	
BURN / ELECTRIC	SPECIAL THANKS	Ban Inner Call
BLAST / IMPACT	SPECIAL THANKS	Dan Jones of the
FALL / RADIATION		THUNDERHEAD GAMING CENTER
	and the second	Mr. and Mrs. John Harlan
STARVATION / STRENGTH RELATED DAMAGE 37		Jeff Matthews
8E 20M N		
		Miko Waldon
TEMPERATURE / VEHICLE IMPACTS		Mike Walden
TEMPERATURE / VEHICLE IMPACTS	· A 1	Chris Beiting
DESEASE / STATISTICS REDUCTIONS		Chris Beiting Paul Schmidt
DESEASE / STATISTICS REDUCTIONS		Chris Beiting
TEMPERATURE / VEHICLE IMPACTS		Chris Beiting Paul Schmidt Karl Koenig
TEMPERATURE / VEHICLE IMPACTS		Chris Beiting Paul Schmidt Karl Koenig John Reiher
TEMPERATURE / VEHICLE IMPACTS		Chris Beiting Paul Schmidt Karl Koenig John Reiher Dennis Tabaczewski
TEMPERATURE / VEHICLE IMPACTS		Chris Beiting Paul Schmidt Karl Koenig John Reiher Dennis Tabaczewski Howard Devore
TEMPERATURE / VEHICLE IMPACTS		Chris Beiting Paul Schmidt Karl Koenig John Reiher Dennis Tabaczewski Howard Devore Grady Baily
TEMPERATURE / VEHICLE IMPACTS		Chris Beiting Paul Schmidt Karl Koenig John Reiher Dennis Tabaczewski Howard Devore
TEMPERATURE / VEHICLE IMPACTS		Chris Beiting Paul Schmidt Karl Koenig John Reiher Dennis Tabaczewski Howard Devore Grady Baily Greg Kiselis
TEMPERATURE / VEHICLE IMPACTS		Chris Beiting Paul Schmidt Karl Koenig John Reiher Dennis Tabaczewski Howard Devore Grady Baily Greg Kiselis Bob and Joyce Boyle
TEMPERATURE / VEHICLE IMPACTS		Chris Beiting Paul Schmidt Karl Koenig John Reiher Dennis Tabaczewski Howard Devore Grady Baily Greg Kiselis Bob and Joyce Boyle Mike Daly
TEMPERATURE / VEHICLE IMPACTS		Chris Beiting Paul Schmidt Karl Koenig John Reiher Dennis Tabaczewski Howard Devore Grady Baily Greg Kiselis Bob and Joyce Boyle Mike Daly METRO DETROIT GAMERS
TEMPERATURE / VEHICLE IMPACTS		Chris Beiting Paul Schmidt Karl Koenig John Reiher Dennis Tabaczewski Howard Devore Grady Baily Greg Kiselis Bob and Joyce Boyle Mike Daly
TEMPERATURE / VEHICLE IMPACTS		Chris Beiting Paul Schmidt Karl Koenig John Reiher Dennis Tabaczewski Howard Devore Grady Baily Greg Kiselis Bob and Joyce Boyle Mike Daly METRO DETROIT GAMERS
TEMPERATURE / VEHICLE IMPACTS		Chris Beiting Paul Schmidt Karl Koenig John Reiher Dennis Tabaczewski Howard Devore Grady Baily Greg Kiselis Bob and Joyce Boyle Mike Daly METRO DETROIT GAMERS ORDER OF LEIBOWITZ
TEMPERATURE / VEHICLE IMPACTS		Chris Beiting Paul Schmidt Karl Koenig John Reiher Dennis Tabaczewski Howard Devore Grady Baily Greg Kiselis Bob and Joyce Boyle Mike Daly METRO DETROIT GAMERS ORDER OF LEIBOWITZ HARLAN ELECTRIC
TEMPERATURE / VEHICLE IMPACTS		Chris Beiting Paul Schmidt Karl Koenig John Reiher Dennis Tabaczewski Howard Devore Grady Baily Greg Kiselis Bob and Joyce Boyle Mike Daly METRO DETROIT GAMERS ORDER OF LEIBOWITZ
TEMPERATURE / VEHICLE IMPACTS		Chris Beiting Paul Schmidt Karl Koenig John Reiher Dennis Tabaczewski Howard Devore Grady Baily Greg Kiselis Bob and Joyce Boyle Mike Daly METRO DETROIT GAMERS ORDER OF LEIBOWITZ HARLAN ELECTRIC
TEMPERATURE / VEHICLE IMPACTS		Chris Beiting Paul Schmidt Karl Koenig John Reiher Dennis Tabaczewski Howard Devore Grady Baily Greg Kiselis Bob and Joyce Boyle Mike Daly METRO DETROIT GAMERS ORDER OF LEIBOWITZ HARLAN ELECTRIC
TEMPERATURE / VEHICLE IMPACTS		Chris Beiting Paul Schmidt Karl Koenig John Reiher Dennis Tabaczewski Howard Devore Grady Baily Greg Kiselis Bob and Joyce Boyle Mike Daly METRO DETROIT GAMERS ORDER OF LEIBOWITZ HARLAN ELECTRIC
TEMPERATURE / VEHICLE IMPACTS		Chris Beiting Paul Schmidt Karl Koenig John Reiher Dennis Tabaczewski Howard Devore Grady Baily Greg Kiselis Bob and Joyce Boyle Mike Daly METRO DETROIT GAMERS ORDER OF LEIBOWITZ HARLAN ELECTRIC
TEMPERATURE / VEHICLE IMPACTS		Chris Beiting Paul Schmidt Karl Koenig John Reiher Dennis Tabaczewski Howard Devore Grady Baily Greg Kiselis Bob and Joyce Boyle Mike Daly METRO DETROIT GAMERS ORDER OF LEIBOWITZ HARLAN ELECTRIC CHICAGO WARGAMERS
TEMPERATURE / VEHICLE IMPACTS	FRINGEWORTHY @ 1982	Chris Beiting Paul Schmidt Karl Koenig John Reiher Dennis Tabaczewski Howard Devore Grady Baily Greg Kiselis Bob and Joyce Boyle Mike Daly METRO DETROIT GAMERS ORDER OF LEIBOWITZ HARLAN ELECTRIC CHICAGO WARGAMERS
TEMPERATURE / VEHICLE IMPACTS	FRINGEWORTHY © 1982 All rights reserved.	Chris Beiting Paul Schmidt Karl Koenig John Reiher Dennis Tabaczewski Howard Devore Grady Baily Greg Kiselis Bob and Joyce Boyle Mike Daly METRO DETROIT GAMERS ORDER OF LEIBOWITZ HARLAN ELECTRIC CHICAGO WARGAMERS by Tri Tac Inc. No part of this book may
TEMPERATURE / VEHICLE IMPACTS	FRINGEWORTHY © 1982 All rights reserved. be reproduced whatsoe	Chris Beiting Paul Schmidt Karl Koenig John Reiher Dennis Tabaczewski Howard Devore Grady Baily Greg Kiselis Bob and Joyce Boyle Mike Daly METRO DETROIT GAMERS ORDER OF LEIBOWITZ HARLAN ELECTRIC CHICAGO WARGAMERS by Tri Tac Inc. No part of this book may ever without permission of
TEMPERATURE / VEHICLE IMPACTS	FRINGEWORTHY © 1982 All rights reserved. be reproduced whatsoe	Chris Beiting Paul Schmidt Karl Koenig John Reiher Dennis Tabaczewski Howard Devore Grady Baily Greg Kiselis Bob and Joyce Boyle Mike Daly METRO DETROIT GAMERS ORDER OF LEIBOWITZ HARLAN ELECTRIC CHICAGO WARGAMERS by Tri Tac Inc. No part of this book may ever without permission of
TEMPERATURE / VEHICLE IMPACTS	FRINGEWORTHY © 1982 All rights reserved. be reproduced whatsoe Tri Tac Inc., ex	Chris Beiting Paul Schmidt Karl Koenig John Reiher Dennis Tabaczewski Howard Devore Grady Baily Greg Kiselis Bob and Joyce Boyle Mike Daly METRO DETROIT GAMERS ORDER OF LEIBOWITZ HARLAN ELECTRIC CHICAGO WARGAMERS by Tri Tac Inc. No part of this book may ever without permission of Gept in case of brief
TEMPERATURE / VEHICLE IMPACTS	FRINGEWORTHY © 1982 All rights reserved. be reproduced whatsoe Tri Tac Inc., ex	Chris Beiting Paul Schmidt Karl Koenig John Reiher Dennis Tabaczewski Howard Devore Grady Baily Greg Kiselis Bob and Joyce Boyle Mike Daly METRO DETROIT GAMERS ORDER OF LEIBOWITZ HARLAN ELECTRIC CHICAGO WARGAMERS by Tri Tac Inc. No part of this book may ever without permission of
TEMPERATURE / VEHICLE IMPACTS	FRINGEWORTHY © 1982 All rights reserved. be reproduced whatsoe Tri Tac Inc., ex	Chris Beiting Paul Schmidt Karl Koenig John Reiher Dennis Tabaczewski Howard Devore Grady Baily Greg Kiselis Bob and Joyce Boyle Mike Daly METRO DETROIT GAMERS ORDER OF LEIBOWITZ HARLAN ELECTRIC CHICAGO WARGAMERS by Tri Tac Inc. No part of this book may ever without permission of Gept in case of brief
TEMPERATURE / VEHICLE IMPACTS	FRINGEWORTHY © 1982 All rights reserved. be reproduced whatsoe Tri Tac Inc., ex	Chris Beiting Paul Schmidt Karl Koenig John Reiher Dennis Tabaczewski Howard Devore Grady Baily Greg Kiselis Bob and Joyce Boyle Mike Daly METRO DETROIT GAMERS ORDER OF LEIBOWITZ HARLAN ELECTRIC CHICAGO WARGAMERS by Tri Tac Inc. No part of this book may ever without permission of Gept in case of brief
TEMPERATURE / VEHICLE IMPACTS	FRINGEWORTHY @ 1982 All rights reserved. be reproduced whatsoe Tri Tac Inc., ex quotations in critica	Chris Beiting Paul Schmidt Karl Koenig John Reiher Dennis Tabaczewski Howard Devore Grady Baily Greg Kiselis Bob and Joyce Boyle Mike Daly METRO DETROIT GAMERS ORDER OF LEIBOWITZ HARLAN ELECTRIC CHICAGO WARGAMERS by Tri Tac Inc. No part of this book may ever without permission of acept in case of brief al articles and reviews.
TEMPERATURE / VEHICLE IMPACTS	FRINGEWORTHY @ 1982 All rights reserved. be reproduced whatsoe Tri Tac Inc., ex quotations in critica	Chris Beiting Paul Schmidt Karl Koenig John Reiher Dennis Tabaczewski Howard Devore Grady Baily Greg Kiselis Bob and Joyce Boyle Mike Daly METRO DETROIT GAMERS ORDER OF LEIBOWITZ HARLAN ELECTRIC CHICAGO WARGAMERS by Tri Tac Inc. No part of this book may ever without permission of Gept in case of brief
TEMPERATURE / VEHICLE IMPACTS	FRINGEWORTHY @ 1982 All rights reserved. be reproduced whatsoe Tri Tac Inc., ex quotations in critica	Chris Beiting Paul Schmidt Karl Koenig John Reiher Dennis Tabaczewski Howard Devore Grady Baily Greg Kiselis Bob and Joyce Boyle Mike Daly METRO DETROIT GAMERS ORDER OF LEIBOWITZ HARLAN ELECTRIC CHICAGO WARGAMERS by Tri Tac Inc. No part of this book may ever without permission of acept in case of brief al articles and reviews.
TEMPERATURE / VEHICLE IMPACTS	FRINGEWORTHY © 1982 All rights reserved. be reproduced whatsoe Tri Tac Inc., ex quotations in critica Tri Tac	Chris Beiting Paul Schmidt Karl Koenig John Reiher Dennis Tabaczewski Howard Devore Grady Baily Greg Kiselis Bob and Joyce Boyle Mike Daly METRO DETROIT GAMERS ORDER OF LEIBOWITZ HARLAN ELECTRIC CHICAGO WARGAMERS by Tri Tac Inc. No part of this book may ever without permission of Gept in case of brief al articles and reviews.
TEMPERATURE / VEHICLE IMPACTS	FRINGEWORTHY © 1982 All rights reserved. be reproduced whatsoe Tri Tac Inc., ex quotations in critica Tri Tac	Chris Beiting Paul Schmidt Karl Koenig John Reiher Dennis Tabaczewski Howard Devore Grady Baily Greg Kiselis Bob and Joyce Boyle Mike Daly METRO DETROIT GAMERS ORDER OF LEIBOWITZ HARLAN ELECTRIC CHICAGO WARGAMERS by Tri Tac Inc. No part of this book may ever without permission of acept in case of brief al articles and reviews.
TEMPERATURE / VEHICLE IMPACTS	FRINGEWORTHY © 1982 All rights reserved. be reproduced whatsou Tri Tac Inc., ex quotations in critica Tri Tac	Chris Beiting Paul Schmidt Karl Koenig John Reiher Dennis Tabaczewski Howard Devore Grady Baily Greg Kiselis Bob and Joyce Boyle Mike Daly METRO DETROIT GAMERS ORDER OF LEIBOWITZ HARLAN ELECTRIC CHICAGO WARGAMERS by Tri Tac Inc. No part of this book may ever without permission of cept in case of brief al articles and reviews.
TEMPERATURE / VEHICLE IMPACTS	FRINGEWORTHY © 1982 All rights reserved. be reproduced whatsou Tri Tac Inc., ex quotations in critica Tri Tac	Chris Beiting Paul Schmidt Karl Koenig John Reiher Dennis Tabaczewski Howard Devore Grady Baily Greg Kiselis Bob and Joyce Boyle Mike Daly METRO DETROIT GAMERS ORDER OF LEIBOWITZ HARLAN ELECTRIC CHICAGO WARGAMERS by Tri Tac Inc. No part of this book may ever without permission of Gept in case of brief al articles and reviews.
TEMPERATURE / VEHICLE IMPACTS	FRINGEWORTHY © 1982 All rights reserved. be reproduced whatsoe Tri Tac Inc., ex quotations in critica Tri Ta tritace tritace	Chris Beiting Paul Schmidt Karl Koenig John Reiher Dennis Tabaczewski Howard Devore Grady Baily Greg Kiselis Bob and Joyce Boyle Mike Daly METRO DETROIT GAMERS ORDER OF LEIBOWITZ HARLAN ELECTRIC CHICAGO WARGAMERS by Tri Tac Inc. No part of this book may ever without permission of scept in case of brief al articles and reviews.
TEMPERATURE / VEHICLE IMPACTS	FRINGEWORTHY © 1982 All rights reserved. be reproduced whatsoe Tri Tac Inc., ex quotations in critica Tri Ta tritace tritace	Chris Beiting Paul Schmidt Karl Koenig John Reiher Dennis Tabaczewski Howard Devore Grady Baily Greg Kiselis Bob and Joyce Boyle Mike Daly METRO DETROIT GAMERS ORDER OF LEIBOWITZ HARLAN ELECTRIC CHICAGO WARGAMERS by Tri Tac Inc. No part of this book may ever without permission of scept in case of brief al articles and reviews.
TEMPERATURE / VEHICLE IMPACTS	FRINGEWORTHY © 1982 All rights reserved. be reproduced whatsoe Tri Tac Inc., ex quotations in critica Tri Ta tritace tritace	Chris Beiting Paul Schmidt Karl Koenig John Reiher Dennis Tabaczewski Howard Devore Grady Baily Greg Kiselis Bob and Joyce Boyle Mike Daly METRO DETROIT GAMERS ORDER OF LEIBOWITZ HARLAN ELECTRIC CHICAGO WARGAMERS by Tri Tac Inc. No part of this book may ever without permission of cept in case of brief al articles and reviews.
TEMPERATURE / VEHICLE IMPACTS	FRINGEWORTHY © 1982 All rights reserved. be reproduced whatsoe Tri Tac Inc., ex quotations in critica Tri Ta tritace tritace	Chris Beiting Paul Schmidt Karl Koenig John Reiher Dennis Tabaczewski Howard Devore Grady Baily Greg Kiselis Bob and Joyce Boyle Mike Daly METRO DETROIT GAMERS ORDER OF LEIBOWITZ HARLAN ELECTRIC CHICAGO WARGAMERS by Tri Tac Inc. No part of this book may ever without permission of scept in case of brief al articles and reviews.
TEMPERATURE / VEHICLE IMPACTS	FRINGEWORTHY © 1982 All rights reserved. be reproduced whatsoe Tri Tac Inc., ex quotations in critica Tri Ta tritace tritace	Chris Beiting Paul Schmidt Karl Koenig John Reiher Dennis Tabaczewski Howard Devore Grady Baily Greg Kiselis Bob and Joyce Boyle Mike Daly METRO DETROIT GAMERS ORDER OF LEIBOWITZ HARLAN ELECTRIC CHICAGO WARGAMERS by Tri Tac Inc. No part of this book may ever without permission of scept in case of brief al articles and reviews.
TEMPERATURE / VEHICLE IMPACTS	FRINGEWORTHY © 1982 All rights reserved. be reproduced whatsoe Tri Tac Inc., ex quotations in critica Tri Ta tritace tritace	Chris Beiting Paul Schmidt Karl Koenig John Reiher Dennis Tabaczewski Howard Devore Grady Baily Greg Kiselis Bob and Joyce Boyle Mike Daly METRO DETROIT GAMERS ORDER OF LEIBOWITZ HARLAN ELECTRIC CHICAGO WARGAMERS by Tri Tac Inc. No part of this book may ever without permission of scept in case of brief al articles and reviews.

FRINGEWORTHY

1.2 MILLION YEARS AGO

Before the dawn of history, a race of beings called the Tehrmelern created a vast network of inter-dimensional pathways that spanned both space and time. For hundreds of thousands of years, the Tehrmelern traveled and traded the space-time alternate worlds, spreading their love of peace.

Almost overnight, an unforseen terror ended the Tehrmelern, leaving their greatest creation to those who would follow.

1990

A Japanese research team investigating the ecological effects of an unusually warm Antarctic summer made a startling discovery which was destined to challenge mans role in the universe.

The alien building they found in the melting Antarctic ice contained a 25 foot gleaming silver ring. The party stepped through the black center of the ring without harm. They turned and to their surprise, one of the expedition had vanished without a trace.

After an hour, Sayuri Tanuma reappeared from the ring with a wonderous story. She told of portals and walkways that lead to other worlds, alternate Earths, and to a strange guardian called Schmert who had given her a rhyme and a key to the portals. In her outstretched hand, she held a softly glowing crystal.

The United nations took control of the first portal station as a second was found in Canada and a third deep within the Soviet Union. It was quickly discovered that only one person in one hundred thousand possessed the unknown mental quality which allowed them to use the alien pathways.

The UN began a desperate, world-wide search to find and train explorers of this greatest frontier. The world press labeled the paths "Fringes" as the Interdimensional Exploration Teams were established. These IDET personel became the first humanity to cross the Fringes. Young, old, rich, poor, from every nation they came.

These are the FRINGEWORTHY, sent to unlock a modern day Pandora's box....or die trying.

As humanity began its adventure to the stars and beyond, they failed to realize that the Tehrmelern's enemy was still out there, waiting.....

Intro

Fringeworthy

Fringeworthy is a role-playing game of interdimensional and planetary exploration set in the very near future.

You will become an explorer of the greatest frontier ever opened to a limited number of mankind. You will travel to other times and see histories that never were. You will see alien life in many forms and walk to the stars on pathways that cross infinity.

You are the elite who can cross through the portals to that dimensional fringe.

You are one in one hundred thousand.

You are the Fringeworthy.

Fringeworthy has been written to be "realistic", concise and easy to play. It was designed by role-players who understand the problems of running a game with overlong text and complex, time consuming systems that detract from play.

The hardest part of Fringeworthy will be the necessary design of the worlds. This task is left to the gamesmaster who will be guided by a large appendix of ideas and useful information.

Materials Needed

- A One or more copies of Fringeworthy
- B Paper, pencil, notebook, and index cards. C A set of common polyhedral dice {the more the better}. These include four sided {d4}, six sided {db}, eight sided {d8}, ten sided {d10}, twenty sided {d20}, and percentile dice {d100}.
- ${\tt D}$ One to twenty players and a gamesmaster.
- E A pocket calculator, home computer or slide rule may be helpful, but not necessary.
- F Miniature figurines and buildings are handy at times for placing the setting for your adventure. There is a remarkable realism when you can see the situation unfolding before you.
- G Photocopies of Character, Equipment, World sheets are almost a must.*
- H A great imagination or a Bachelors degree
- I Time to plan and a place to play.

Photocopying

* Photocopying is for personal use only. Any resale of Fringeworthy playing aids is a violation of copyright laws and punishable by legal action. If you are interested in producing playing aids for Fringeworthy, contact Tri Tac Inc. for information.

The Ed Powers Story

As you progress through the ideas and systems of Fringeworthy you will meet and get to know one of the IDET explorers.

The life of Ed Powers will guide you through this book as an example of how to use the game systems.

This is the saga of Ed Powers whose life begins here.

ONE IN A HUNDRED THOUSAND

At 32 years of age Ed Powers was a content computer programmer in a large banking conglomerate in the Midwestern United States.

Ed was a bachelor with few family ties, who spent most of his non-working hours watching television and occasionally bowling on Thursday nights. Sometimes he had a few beers with the office crew.

Like most of the world's population, Ed was fascinated and a little frightened when the Fringe Paths were discovered. Soon the excitement wore off and Ed went back to his day to day routine.

Ed Powers did not know he had that special quality that made him Fringeworthy.

You will find the rest of Ed's story throughout the text.

Terms

ROLEPLAYING

Is the ability of the game player to design a character he wishes to become with that character's strengths and limitations. The character is guided through a series of adventures and general living by a Games Master. The player makes the characters decisions, right or wrong, as he continues his characters life within the framework of the game.

GAMESMASTER

The records keeper and designer of the adventure. This is the person who sets the stage of events your player character will experience. The abreviated term for Games Master is GM.

PLAYER CHARACTER

The individual created by the player for the game. This character is controlled entirely by the player. Player characters may also include animals as long as they are played true to intelligence, personality, and temperament. Non-human aliens may also be player characters at the GM's descresion.

TEHRMELERN

The race that built the Fringepath and Portal system.

MELLOR

The ruthless enemy who drove the Tehrmelern from their worlds and dimension spanning transit system.

Fringeworthy

Fringeworthy is a role-playing game of interdimensional and planetary exploration set in the very near future.

You will become an explorer of the greatest frontier ever opened to a limited number of mankind. You will travel to other times and see histories that never were. You will see alien life in many forms and walk to the stars on pathways that cross infinity.

You are the elite who can cross through the portals to that dimensional fringe.

You are one in one hundred thousand.

You are the Fringeworthy.

Fringeworthy has been written to be "realistic", concise and easy to play. It was designed by role-players who understand the problems of running a game with overlong text and complex, time consuming systems that detract from play.

The hardest part of Fringeworthy will be the necessary design of the worlds. This task is left to the gamesmaster who will be guided by a large appendix of ideas and useful information.

Materials Needed

- A One or more copies of Fringeworthy
- B Paper, pencil, notebook, and index cards. C A set of common polyhedral dice {the more the better}. These include four sided {d4}, six sided {db}, eight sided {d8}, ten sided {d10}, twenty sided {d20}, and percentile dice {d100}.
- D One to twenty players and a gamesmaster.
 E A pocket calculator, home computer or slide
- rule may be helpful, but not necessary. F Miniature figurines and buildings are handy at times for placing the setting for your adventure. There is a remarkable realism when you can see the situation unfolding before you.
- G Photocopies of Character, Equipment, World sheets are almost a must.*
- H A great imagination or a Bachelors degree
- I Time to plan and a place to play.

Photocopying

* Photocopying is for personal use only. Any resale of Fringeworthy playing aids is a violation of copyright laws and punishable by legal action. If you are interested in producing playing aids for Fringeworthy, contact Tri Tac Inc. for information.

The Ed Powers Story

As you progress through the ideas and systems of Fringeworthy you will meet and get to know one of the IDET explorers.

The life of Ed Powers will guide you through this book as an example of how to use the game systems.

This is the saga of Ed Powers whose life begins here.

ONE IN A HUNDRED THOUSAND

At 32 years of age Ed Powers was a content computer programmer in a large banking conglomerate in the Midwestern United States.

Ed was a bachelor with few family ties, who spent most of his non-working hours watching television and occasionally bowling on Thursday nights. Sometimes he had a few beers with the office crew.

Like most of the world's population, Ed was fascinated and a little frightened when the Fringe Paths were discovered. Soon the excitement wore off and Ed went back to his day to day routine.

Ed Powers did not know he had that special quality that made him Fringeworthy.

You will find the rest of Ed's story throughout the text.

Terms

ROLEPLAYING

Is the ability of the game player to design a character he wishes to become with that character's strengths and limitations. The character is guided through a series of adventures and general living by a Games Master. The player makes the characters decisions, right or wrong, as he continues his characters life within the framework of the game.

GAMESMASTER

The records keeper and designer of the adventure. This is the person who sets the stage of events your player character will experience. The abreviated term for Games Master is GM.

PLAYER CHARACTER

The individual created by the player for the game. This character is controlled entirely by the player. Player characters may also include animals as long as they are played true to intelligence, personality, and temperament. Non-human aliens may also be player characters at the GM's descresion.

TEHRMELERN

The race that built the Fringepath and Portal system.


MELLOR

The ruthless enemy who drove the Tehrmelern from their worlds and dimension spanning transit system.

NOTES TO THE GM

- D1 Never let your players gain control of the game. Your decisions should be final.
- D2 In the same vein, don't keep absolute control over your players. Let them make their own decisions and mistakes.
- BB reasonable. Let a player state a valid argument. Be willing to change a ruling without making it a habit.
- D4 The invincible character is no fun for the GM or other players. Changing or fudging a character's stats should not be allowed. Often a character with low to mediocre stats becomes more interesting and fun to play than any super-character.
- B5 Make your players work for their supplies and wealth. See what they can do without not with. Don't be afraid to destroy some hardware and vehicles,
- Db Don't design killer adventures. A grim, bloodthirsty GM is no fun for players.
- D7 Always give players a way out of difficult situations. You may be forced to fudge a dice roll to their benefit. This is not the sign of a weak GM, but a good one who understands the difference between bad luck and a bad decision.
- DA Inconsiderate, ridiculous and homicidal players should be removed from the game at the first possible opportunity. There is no room in a role-playing game for fools who get others characters killed and spoil an adventure.
- D9 A little humor in the game makes it a lot more fun. Don't get too wrapped up in fun or your credibility as a GM will suffer as slapstick GM's provide little enjoyment to more serious role-players.
- ID Be fair and honest with your players. You are the person they trust enough to guide them through an adventure. Though the previous remarks should not be considered the last word on gaming, they may help to make a game more enjoyable for all. Being a GM can have the greatest potential for ego-boost when the designing and running of that game is long and pleasantly remembered.

FRINGEWORTHY is designed to be a continuing campaign or a small adventure game. The worlds and problems on the Fringepaths are as limitless as the imagination of the GM. A single world may take many adventures to cover or be a one-shot fast happening. Players may explore a great many worlds or become stranded until a way out is found. Use the Mellors to keep players on their guard and remember that neccessity is the mother of invention.



The world press quickly named the stations a Fringe dimension between worlds. The term "Fringe" became popular and soon anything connected with the alien transit system began to be prefixed by the term. "Fringe-Path", "Fringe-Gate", "Fringe-World", and finally the explorers themselves became, "Fringeworthy".

This ability to travel the Fringe Paths became the most elusive quality ever searched for by the IDA. No one common factor linked the people who were Fringeworthy.

The IDA's one asset was the first key crystal that glowed softly in the presence of Fringeworthy persons.

As the crystal was displayed in countries throughout the world, thousands flocked to see the alien artifact.

The Ed Powers Story

"I'M WHAT?"

She was a good looking lady from the companies accounting office and Ed didn't mind taking her to see the the alien crystal on three days display at the State capitol.

The crystal was one of those "Fringe" finds he had read about a few months back. They were supposed to be the keys that unlocked the rings that went to other worlds.

In truth Ed didn't really care much. He knew only one in a hundred thousand had that special something that made the portals work. Most people in business were unconcerned with the Fringes because they were useless for wholesale economic development.

People quickly passed the crystal under it's heavy glass shield. Guards watched the lines of the curious and the hopeful. Uniformed military and IDA personel scrutinized the crowds.

As they passed the crystal Ed saw it was a small, dull blue, pyrimid of glass. It was not at all impressive.

Ed jumped as the crystal pulsed flaming blue for a second and settled back to a warm blue glow.

Before Ed could take a step away from the display he was surrounded by military and IDA officials. They smiled broadly as the UN representiive extended his hand and shook Ed's vigorously.

"Congratulations son," he exclaimed, "You're Fringeworthy."

It took a full two hours for the statement to sink into Ed's dazed mind, but by that time he was being flown to the Hatsumi Antarctic Training Center in Geneva.

Ed's new life had begun.

"HOW MUCH?"

Ed was at first hesitant about becoming an IDET explorer. In his entire life he had explored little more than his home state of Kansas.

His hesitation vanished when the IDA made him a cash offer with benefits and bonuses. Ed signed the forms to bcome an IDET member with lightning speed. Seventy Five Thousand to begin with gave Ed a warm happy feeling.

Ed would soon learn differently.

Character Generation

PRIMERWORTHY

CHARACTER NAME		RACE
OCCUPATION	and a submitted of the second s	COUNTRY
COMMAND		AGE SEX
LEVEL		EXPERIENCE

Begin with a blank character sheet starting in the section as seen above.

CHARACTER INFORMATION

NAME

The name of the character you create. The name may be colorful or simple. Characters from foreign countries should be named with "realistic" ethnic names.

RACE

The characters general racial description.

OCCUPATION

The primary occupation before the character was discovered to be Fringeworthy.

COUNTRY

This is the characters country of origin. This may include adopted countries and will not necessarily predetermine race.

COMMAND

Is a rank from previous military experience, if appropriate.

AGE

The age of the character.

SEX

The sex of the character.

LEVEL

The current experience level of the character.

EXPERIENCE

The number of experience points the character has earned on his or her adventures.

EXAMPLE



CHARACTER NAME	Edward J. Powers	RACE Caucasian
OCCUPATION	Computer Programmer	COUNTRY USA
COMMAND	N/A	AGE 32 SEX Male
LEVEL	Ø	EXPERIENCE Ø

STR	INT	THR
CON	WIS	DOD
DEX	LCK	ACC
AGL	C'RZ	HPT

Character Stats

These are the randomly generated numbers that give your character his strengths and limitations. The character sheet above shows the block of 12 statistics you will generate.

STR Strength is the power a charcter can exert to lift or move objects. Each point of strength allows a character to carry 4 pounds with reasonable comfort.

STRENGTH HAS FIVE OPTIONS

ΟŢ	CARRY	:	4 Pounds per point of strength with reasonable comfort.
02	DEAD LIFT	:	Double strength use for d4+2 actions.
03	DRAG	:	Four times strength for d4+2 actions.
04	C 0 M B A T	:	To punch or strike with an object or self. See Damage Table Number 12.
05	THROW	:	The limit of distance an object may be thrown. See Appendix.

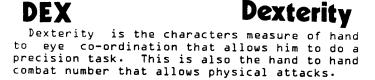
For your Strength roll 4db and subtract four from the result. Strength ranges from 0 to 20 points in humans.

CON

Constitution

Constitution is the health of the character, his basic life force. Constitution can be reduced by sickness or critical damage to the character. At -1 constitution a charcter is unconscious. At -3 constitution points a characetr is dead.

For your Constitution roll 4db and subtract four from the resulting total. Constitution range is 0 to 20.



For Dexterity roll 4db and subtract four from the result.

AGL



Agility is the speed of action of the character, how co-ordinated his or her actions are.

For agility roll 4db and subtract four from the result.

Determine your characters action and movement rate from the table below. Index across from your characters agility.

AGILITY	RATING	ACTIONS	MOVEMENT
01-04 05-16 17-20 21-25 26-30 31-40 41+	Low Average Above Average High Very High Fast Very Fast	×0.50 ×1.00 ×1.50 ×2.50 ×2.50 ×3.00 ×3.50	×0.50 ×1.00 ×1.50 ×2.00 ×2.50 ×3.00
יעד	very rast	V2 • 20	x3.50

Agility is also used for determining the sucess or failure of difficult acrobatic stunts, jumping, and the rate of speed of physical combat.

INT

Intelligence

Intelligence is the learning ability of the character you design. A lower intelligence may limit the characters skills but will in no way make him or her any less of a playable character.

For intelligence roll 4db and subtract four from the result. Range of intelligence is O to 20.

WIS

Wisdom

LUCK

Wisdom is the characters ability to use sound judgement in an alien society or learn the purpose of items of unknown function. Always roll under your wisdom on a d2D for success.

Wisdom is found by rolling 4db and subtracting four from the result. The range of wisdom in humans is D to 2D.

LCK

Luck helps the player in adverse situations, mostly when he needs that extra point on the dice to make a fortune or not fall off a thousand foot cliff. This use is at the discretion of the Games Master. Luck does not effect situations of combat or equipment failure. Luck can be used for repair percentages.

Luck is always a critical roll. Luck adds 1 or 2 points to a successful use when rolling percental dice {d100}. Always roll under your luck on a d20 for success.

For luck roll 4db and subtract four from the result. Luck has a range of 0 to 20 for all characters.

CRZ

Charisma

Charisma is the rating of a characters personality and physical appearance. Charisma is mostly irrelevant when dealing with non-humans.

THR

Throw

Throw is the characters ability to physically propel an object toward a target in the hope of hitting the target. Always roll under your throw on a d2D to hit a target. Your ability to throw is also limited by four modifiers.

- D1 ATTACKER / DEFENDER MOVEMENT
- 02 SIZE / SPEED OF TARGET
- D3 STRENGTH / APPLICABLE MODIFIERS

For your ability to throw add your ratings of Strength, Accuracy, and Dexterity. Divide the result by 3. Round fractions down to the nearest number.

> STRENGTH + ACCURACY + DEXTERITY DIVIDE BY 3

DOD

Dodge

Dodge is the ability to avoid a physical strike or move out of the way of a thrown or dropped object if not surprised. Arrows and high velocity projectiles cannot be dodged. Always roll under your dodge rating on a d2D for success.

For your ability to dodge add your ratings in strength and agility. Divide the result by 2, rounding fractions down to the nearest number.

STRENGTH +	AG	ILITY
DIVIDEI	BY	2

ACC

Accuracy

Accuracy is your base number for projectile weapons combat. Combat modifiers are added to this number. Always roll a d20 under your accuracy to hit.

For accuracy roll 4dL and subtract four from the result.

HPT Hit Points

Hit points are the physical structure of your character. Hit points are the total number of points a character can take in damage before he or she is incapacitated or killed. At 0 hit points a character is unconscious. At -10 hit points the character is dead.

Hit points are the product of STRENGTH added to double your CONSTITUTION rating with the addition of a dlD.

STRENGTH + 2x CONSTITUTION +dl0

Skills

From the following table of skills pick the areas of knowledge you wish your character to have. Concentrate skills in specialized areas or have several areas of general experience.

Skill Types

Skills have five different letter prefixes that designate their acquisition.

W WORK EXPERIENCE T TECHNICAL SCHOOL M MILITARY EDUCATION H HIGHER EDUCATION S SELF TAUGHT

Choose any one letter for your characters education, then any skills with that letter prefix. Any military training allows the character to use any skills with the prefix M. Self teaching is the hardest way to aquire skills. These are mostly for the character who wants a special skill not in the realm of his or her education. The initial taking of a Self Taught skill requires the loss of an additional skill. As the character increases in level and experience any new skills are allowed without this penalty.

Extra-Legal skills are always self taught skills.

Medical skills are acquired in a different process than normal skills. If you decide to have a doctor as a character use the Medical Skills section after the main skills columns.

FRINCEVORTHY

CHARACTER NAME	Edward J. Rowers	RACE <u>Caucasian</u>
OCCUPATION	Computer Programmer	COUNTRY USA
COMMAND	N/A	AGE 32 SEX Male
LEVEL	Ø	EXPERIENCE Ø

STR	Ц.	INT	9	THR	
CON	14	MIS	9	DOD	_11
DEX	12	LCK	7		12
AGL	12	CRZ	8	нрт	43

ZKIFFZ	LEVEL	ZKILLZ	LEVEL
-			
<u> </u>			
			.

Skill Generation

Skills are an integral part of the generation of your character. A skill is a specialized area of knowledge and training a character has developed. Each point of skill lavel gives a player a +5% chance to accomplish a task relating to that skill. Levels for skill range from D to 2D maximum. As a player gains experience he can develop existing skils or entirely new skils.

REMEMBER

- D1 Choose a primary occupational skill. Your starting level for tis skill is d4 +4.
- D2 Choose two skills relating to your primary skill. Start their level at d4 +2.
- D3 Index from your intelligence to find the number of additional skills you can have. Start these skills at a level of d4.

INTELLIGENCE	ADDITIONAL ADDED	ZKILLZ
01-04	Slow learner	06
05-09	Average learner	12
10-16	Excellent learner	15
17-19	Fantastic learner	19
20	Genius level	24

SKILLS DESIGN

Ed's job of computer programming is his primary skill. His two other occupational skills are Higher Math and Accounting.

ZKILL	LEVEL	%ZNCCEZZ
Computer Programming	07	35%
Higher Math	03	15%
Accounting	03	15%

Ed's player now chooses 15 additi{nal skills because of his intelligence of 11. For each of these skills he rolls a d4 to determine their starting level.

SKILLS	LEVEL	ZKILFZ	LEVEL
Programming		Chemistry	3
Higher Math	3	Metal Fab.	
Accounting	3	Plumbing	
Cuisine		Latin	
Dancing		Domestic Tech.	3
Health Care	I	Domestic Eag.	
Banking		Pilot, Vehide	
•			

៤	Т	н	M	Z	SKILL TYPES
ม ม	T T T T	H H H H H H H H H	M M M M	2 2 2 2 2 2 2 2 2 2	Abnormal Psychology Accounting Administration Air Sea Navigation Aerodynamics Agriculture - Architecture
U U	т	H H H H	M M	2 2 2 2	Archeology Animal Husbandry Animal Training Anthropology
W	T T T T T T T		т т т т	222222222222222222222222222222222222222	Anthropology, Urban Aquatic Vehicle Technology Aquatics, Diving Archery Technology Art, Commercial Art, Drafting Art, Painting Art, Sculpture Art, History Astronomy Astrophysics Atmospherics
W		н			Banking
W	T T	H H H H	M M	2 2 2 2 2 2	Balloon Technology Barbering Bio Chemestry Biology, Animal Biology, Human Biology, Marine
60 60 60	T T T	H H H H H H	n n n n	2 2 2 2 2 2 2 2 2 2	Blade Weapons Technology Boating, Small Boating, Large Power Boating, Large Commercial Boating, Sail Brokering, Commercial Botany Business Law
11 11 11	T T T T T	* * * * * * * *		2 Z Z Z Z Z Z Z Z Z Z	Calligraphy Ceramics, Industrial Ceramics, Classical Chemistry, Organic Chemistry, Inorganic Child Care Civil Engineering Civil Law Climatology / Cold Survival
	T T T T	H H H H H H H H	n n n n	2 2 2 2 2 2 2	Commando Training Communications Technology Computer Programming Corporate Structure Corporate Management Cosmetology Criminal Investigation Criminal Law Criminal Science
W	т	н	M M	2 2	Cryptology Crude Weapons Cuisine
لنا لنا	Т	H H	M M M	2 2 2 2	Dancing Data Manipulation Demolition Desert Survival
5	Т	H H H H	M	2 2 2 2 2	Diplomacy Domestic Technology Domestic Trade Drama, Theater Arts

ស		Н		Ś	Ecology	Ш	Т	Н	М	Ζ	Projectile Weapons Technology
W	Т	Н	M	2	Electronic Diagnosis	W		н	M	2	Public Speaking
ີ ໄປ - ໄປ	T	H H	M M	2 2	Electronic Engineering Electronics, Micro			H H	M M	2 2	Psychology Pilot, Ultralight
U U	ंग	H	M	2	Emergency Medical Care		Т	H	M	د	Piloty Prop Aircraft
6	•	н		ŝ	Entertainer		Ť	н	M		Pilot, Jet Aircraft
Ш	T	н	M	2	Environmental Engineering		Т	Н	Μ	_	Pilot, Rotary Wing {copter}
ы	т	н	M	S	Fabrication, Metal	ຟ ຟ	T T	Н	M M	Z Z	Pilot _h Motor Vehicle Pilot _h Heavy Motor Vehicle
LU LU	Ť	Ĥ	M	2 Z	Fabrication, Wood	W	Ť		M	د	Pilot, Submersible
Ш	Т	н	М	2	Fabrication, Plastic						
រោ		Н		2	Fashion				М	_	Reconnaissance
		H	M M	2	Fencing Technology Fighter Pilot	ឃ ឃ	т	н Н		2 Z	Religion Retail Science
	T	н	M	Ζ	Finance	w	ŕ	Н	M	2	Robotics
W	Т	н	Μ	2	Food Processing						
1.1	T T	Н	M	Z	Fusion Technology	L)	Ţ		M	Ž	Sanitation Engineering
Ш	· 1	н Н	M M	2	Fluid Systems {plumbing} Forest Survival	IJ	Т	н Н	M M	2 2	Security Sociology
		•••				W		н	M	5	Social Work
		Н	Μ	Ζ	Geography		Т	Н	Μ	Ζ	Solar Electric Technology
	Т	н	M M	2 2	Geology Grenade Weapons	ليا ا		н	M	2	Swimming
			M	2	Guerrilla Tactics	IJ	т	н н	M M	2	Sports {may be specialized} Structural Diagnosis
Ы		н	M	z	Gymnastics		Ť	н	M		Structural Engineering
		н	М	Z	Glider Technology						
1.1	т	н	м	z	Health Care		Т	н	M	ç	Tax Lawyer
ພ ຟ	Ť	п	M	2	Heavy Equipment Operation				Μ	2	Tactics
		н	Μ	2	History		Т	н	Μ		Undersea Engineering
Ш		н	М	2	Horsemanship		T	Н	Μ	_	Undersea Technology
	т	н		Z	Interrior Design		Т	н	M	Ζ	Ultralight Aircraft Technology
	•		м	2	Interrogation						
					-		Т	Н	М		Vocational Rehabilitation
لنا	Т	н	M	2	Journalism			Н		Ζ	Voice
			Μ	2	Jungle Survival	1.4	т		м	ç	Uniting
ĿМ	· .	н	М	Ζ	Labor Relations	Ш	Т	Н	M	2	Writing
Ш		н	М	Ζ	Labor Management						
LU در	Т	н	M	2	Language, Additional			l ma	-1	0	sal Skille
L		H H	M M		Law Enforcement Linguistics		A	F I C	3-5		gal Skills
W	Т	Ĥ	M	2	Lifesaving	Ar	son				Fraud
				_					ati		Illegal Gaming
ĥ	T	н Н	М	2 2	Marketing Martial Arts					ts}	Kidnapping
Ы	Т		M	2	Mathematics	Br	awı oak	ing	2	Fnte	Organized Crime Pickpocketing
-		H	M	-	Mathematics, Higher					ime	Procuring
لا	T	Н		2	Mechanical Diagnosis					ing	Safe Cracking
	T .T	H H		2	Metallurgy Microwave Technology				ffi ic-		Smuggling Tax Evasion
		н		Z	Mountain Climbing					asur	
ម	Т	н	М	Ζ	Mortuary Science		pio				Theft, Petty
U	T	н		2	Music Technology		tor		n		Theft, Grand
		Н		2	Music, Performance	Fo	rge	ry			Traps
	Т	н	M		Nuclear Physics						
	T	H.	Μ		Nuclear Technology						
	Т	н	M		Nuclear Medicine Assistant						
ຟ	Т	н	M		Nuclear Weapons Technology Nursing						
w		••									
× .	-	Н	M	2	Oceanography						
•	Т	Н	Μ	2	Optics						
		н		Ζ	Philosophy						
W	T		M	Ζ	Photography						
			M	2	Physical Surveillance						
		н Н	м. м.	2	Physics Political Science						
		H		2	Political Office						

.

09

Language

A character learns one language in his formative years which becomes his native language. As the character gains skills he may elect to learn additional languages. Intelligence determines the maximum number of languages a character may have.

CHARACTERS INTELLIGENCE	MAXIMUM ADDITIONAL LANGUAGES
01-05 11-15 16-19 20	2 3 4 5 6

BILINGUAL CHARACTERS

Characters raised in a bilingual {2 language} environment may have an additional language added to their maximum number of languages.

REMEMBER

- D1 Start your character with his native language at a level of 20.
- D2 Additional languages may be added up to the character's language maximum.
- D3 If languages are part of the initial skill choice, start their levels at d4.
- 04 Characters that are bilingual have their first native language at a level of 20. Start their second language at a level of Lb + d4. This second language does not count as an additional language on the Maximum Language score.
- D5 A character who studies or stays in a foreign language situation can gain db points of level in that language per year of total immersion. Total immersion is the complete dedication to learning a language. Even if a character has reached his language maximum, he may still learn a new language this way.

LANGUAGE LEVEL	DESCRIPTION	% CHANCE OF Communication	0 N N
01-03 04-06 07-09 10-12 13-15 16-18 19 20	Totally Unintelligibl Mostly Unintelligible Somewhat Understandab Almost Understandable Understandable Fluent Fluent / Can Translat Talks Like a Native	9 30% 91e 45% 9 60% 75% 90%	

The Ed Powers Story

Ed Powers, after a more than difficult mission, discovered he was stranded on an alternate Earth. With some disgust he settled down to wait for the next expedition.

The only book in Ed's pack was a guide to conversational Russian. With food plentiful and the weather moderate Ed begins to devote three hours a day to learning Russian.

A year later a second team finds Ed in his well stocked, comfortable shack.

Ed sees the team leader is a Russian.

Ed immediately talks to the team leader in Russian to try his newfound skill.

In L2 months of study Ed has gained db in language level through total immersion. For his time of study a db is rolled and he is rewarded with a level of b in Russian.

After hearing Ed's excited burble of his native language, the Russian team leader can only shake his head. Ed is mostly Unintelligible.

Languages

01	Arabic	ll	Japanese
02	Chinese	75	Korean
03	French	73	Latin {modern}
04	Gaelic	14	Polish
05	German	15	Portuguese
06	Greek {modern}	յե	Russian
07	Hebrew	17	Spanish
08	Hindi	18	Swahili
09	Hungarian	19	Swedish
10	Italian	20	Welsh



Skill Levels

Skill levels {0 to 20} are a measure of the character's ability to perform a task. Each point of skill level is worth +5% on the attempt to successfully accomplish such a task.

Difficulty ratings are the toughness of a task a player wishes to accomplish.

All skill attempts of any importance have a GM rated difficulty potential. This is the number a player must roll or under on a d100 / percent dice roll.

This number for success is modified by resources available, time, and situation.

REMEMBER

- D1 Each point of skill is worth +5% toward your needed number.
- D2 Related skills from a single player character can be combined for the attempt at a task under the discretion of the GM.
- D3 Skills cannot be combined with those from other players. The highest skill level that is available is the level used for a difficulty modifier. Each individual helping on a task adds +1% on the final totals.
- 04 On the GM's decision the luck roll can be used where a percentage falls short by one or two points.
- D5 An unmodified roll of a D1 on a d100 is always a success. A roll of DD, a crashing failure.

Difficulty

Difficulty ratings are the scale of difficulty of an attempted task. They can be used for fabrication, repair, feats of agility and dexterity.

DIFFICULTY

RATING % SUCCESS

01 02 03 04 05	95% 80% 65% 35% 20%	+ + +	Skill% Skill% Skill% Skill% Skill%	+ + +	Optional Optional Optional Optional Optional	Modifiers Modifiers Modifiers Modifiers Modifiers
06 07 08 09 10	05% 0% -5% -20% -35%	+ + +	Skill% Skill% Skill% Skill% Skill%	+ + +	Optional Optional Optional Optional Optional	Modifiers Modifiers Modifiers Modifiers Modifiers
73 75 77	-65% -80% -95%	+	Skill% Skill% Skill%	+	Optional	Modifiers Modifiers Modifiers

The Ed Powers Story

THE GREAT WHITE SOUTH

After a few weeks training in the Antarctic Ed Powers becomes bored.

After two weeks of total boredom he decides to take on the challenge of a hobby. Ed tries to build a still.

From Ed's many skills four are chosen as relevant to the project. The GM breaks the production of moonshine into a two step process. This attempt at a task is divided into still operation and fabrication.

Ed's skills that relate to the project are:

STILL FABRICATION STILL OPERATION

 Metal Fabrication D2 {10%} Cuisine
 D1 {05%}

 Plumbing
 D2 {10%} Chemistry
 D3 {15%}

The GM assigns the difficulty of the still fabrication as 5 or 20% chance of success. Ed's chance to build the still is 20% plus the percentages of his related skills of Metal Fabrication and Plumbing. His total chance of success is 40%.

{Ed's player must roll under 40% for on a
dl00 for success.}

A 24 is rolled and the still is complete. Operation is another matter.

Again the GM assignes the difficulty as 5 or 20% chance of success. Again Ed's related skills are added giving him a total of a 40% chance for operation.

A 99 is rolled on a dlOO and Ed's attempt fails misrably.

Never one to quit. Ed tries again in a week.

This time a 12 is rolled on a d100 and Ed watches the first few drops of liquid splash into a beaker.

In this example possible fabrication modifiers were not used.

Difficulty Randomization

Simple Repair or Fabrication Repair or Fabrication Complex Replacement Complex Fabrication	d 4 d 4 d 4 d 4	+2
Very Complex Replacement Very Complex Fabrication Speciality	dF GP	
Fabrication or Repair Unlikely Fabrication or Repair	dF GP	
Easy Acrobatics Difficult Acrobatics Almost Impossible Acrobatics Impossible Acrobatics Unlikely Acrobatics Ridiculous Stunts	ԵԿ ԵԿ ԵԿ ԵԼ ԵԼ ԵԼ	- +4 +4 +6

This chart allows for the randomization of difficulty by generating a level from general information.

REPAIR / FABRICATION

		MODIFIER
01		-05%
02	Lack of Technology	-10%
03		-10%
04	Fabrication Under Stress or	
	Combat Situations	-05%
05	6 Fabrication in Hostile	
	Environments	-10%
06	0ld Parts / Undependable	-10%
07	' Lack of Instructions	-10%
08	Complete Tools Available	+05%
09		+10%
JO		+15%
ננ	Familiar Design, Having	
	{Worked with before}	+15%
15	? Semi-Familiar Design	+05%
ЪЭ	Unfamiliar Design	
	{But you know the function}	-05%
1,4	Something Never Attempted	-10%
15		
	Attempt	-10%
16	More than & Failures at This	
	Attempt	-20%
17	Semi-Alien Design	-10%
18	Alien Design	-15%
19	l Totally Alien Design	-20%
20	Archaic / Old Design	-05%
	-	
	AGILITY / DEXTERITY	MODIFIER
01	Attempt at a well known activit	
ىتى	Attempt at a well known activit	.y ⊑%

- while under no stress. +15%
- D2 Character has time to plan a complex action in a non-stress situation. +05%
- D3 Character plans complex action quickly in a moderate stress situation. + D%
- O4 Character plans complex action quickly in a stress situation. -⊥O%
- D5 Action attempted for first time without practice. -15%
- Db Character wounded, less than half hit points remaining. -20%
- 07 Character under weight burden. -10%
- D& Character under heavy or light gravity situation. -10%
- D9 Character wounded, arm or leg or less than half of constitution remaining. -25%
- 10 Heavy combat or stress situation -05%


A characters agility may be used in the same way as skill levels to accomplish a difficult acrobatic or balance saving feat. Each point of agility is worth a +05% in an attempt.

DIFFICULTY

Personal Modifiers

Health		Modifier
01	Fresh, Healthy	+05%
02	Healthy	+D3%
ΔΞ	Neutral Healthy	÷01%
<u> </u>	Neutral, Sick	-01%
05	Sick	-03%
06	Tired, Sick	-05%
07	Tired, Sick, Lack	-07%
-	of sleep	
08	Pushed to Limit	-10%
09	Dizzy	-05%
10	Under effects of	-15%
	drugs	

Distractio	on .	Modifier
01	General Annoyance	-01%
62	Continued Annoyance	-05%
03	Rampant Annoyance	-88%
04	Total Annoyance	-10%
05	Pain, Light	-05%
06	Pain, Heavy	-70%
07	Stun- Light	-05%
08	Stun: Heavy	-15%
09	Forced against Will	-95% -
70	Forced at Gunpoint	-08%



Experience

Experience points are a system of reward points for positive action in the game. With these points characters reach new plateaus of level where they are able to improve and gain skills. With each additional level chances of survival are improved by an increase in hit points.

Experience may be awarded for individual or group action. This experience is usually accumulated by the playing group as a whole and divided equally by characters who survive the game.

REMEMBER

- D1 Experience is the GM's decision.
- Do not give experience for every small action that adds to the general welfare of the party.
- D3 Do not award experience for killing, looting and unjust mayhem by the players. Negative experience works well to limit players who have their brains in their trigger fingers.

Levels

LEVEL TITLES

0	Mellor Bait	08	Team Leader
01	Fringe Fodder	09	Team Commander
02	Green	10	Team Teacher
03	Rookie	11	Director
04	Novice	15	Explorer
05	Experienced	13	Mellor Hunter
ОL	Pro	14	Fringeworthy
07	Leader		- 2

LEVEL	POINTS	ADDITIONAL HIT PTS. GAINED	ADDITIONAL SKILL PTS. GAINED
01 02 03 04 05	7007- 72000 7007- 9000 7007- 5000 7007- 7000	970 970 970 970 970	d4 d4 +Dl d4 +D2 d4 +D3 d4 +D4
06 07 08 09 10	540007- 490000 750007- 540000 35007- 750000 770007- 84000 77007- 35000	qr0 +05 qr0 +05 qr0 +0r qr0 +0r qr0	d4 +05 d4 +06 d4 +07 d4 +08 d4 +08 d4 +09
11 12 13 14 14+	480001- 730000 730001- 980000 980001- 1230000 1230001- 1480000 250,000 per level	dl0 +03 dl0 +03 dl0 +04 dl0 +04 dl0 +05 dl0 +05	d4 +10 d4 +10 d4 +10 d4 +10 d4 +10 d4 +10

After training and a thrilling year stuck on another world. Ed Powers has gained experience.

Ed is a little tougher and slightly more experienced in his skills use.

At first level Ed gains the roll of a dl0 to increase his hit points and a d4 more skill points to increase his levels in old skills or start new skills.

Ed's player rolls a 07 on a dl0, bringing his characters hit points to 50. He then rolls a 4 on a d4 for additional skill points. Ed decides to take a new skill, ECOLOGY, and gives it two of his 4 points. He then increases his cuisine by 1 and his Russian by 1.

Ed's skills are now.

ZKILLZ	LEVEL	ZKILLZ	LEVEL
Programing	7	Chemistry	3
Higher Math	3	Domestic Eng.	
Accounting	3	Metal Fab.	<u></u> 2
Cuisine	<u>a</u>	Plumbing	2
Dancing	<u> </u>	Latin	2
Health Care		Domestic Tech.	3
Banking		Pilot, Vehide	
Ecology	2	Russian	

TOTAL

Experience Points

	PARTY
	EXPERIENCE
Exploration and Discovery	100 pts.
Outstanding Exploration	500 pts.
Good Judgement / Sound Reasoning	200 pts.
Outstanding Reasoning / Insight	800 pts.
Outstanding Detective Work	750 pts.
Blending into an alien culture	1000 pts.
Aiding the Needy	400 pts.
Going out of their way to aid	1000 pts.
Risking their lives to aid	2000 pts
Outstanding Aid	3000 pts.
No use of violence	1000 pts.
Minimal use of firearms	500 pts.
Effective use of weapons as needed	1000 pts.
Avoiding Traps	400 pts.
Outsmarting a superior force	1000 pts.
Out fighting a superior force	500 pts.
Playing in character	100 pts.
Good team organization	200 pts.
Good organization after	
leadership loss	400 pts.
Killing hostiles	50 pts.
Killing Mellor Types 1 to 3	1000 pts.
Killing Mellor Types 4 to 5	2000 pts.
Killing Mellor Type L	4000 pts.
Stopping a Mellor Infestation	4000 pts.
Tracking Mellor in human form	500 pts
Dealing peacefully with aliens	1000 pts
Accepting alien law	1000 pts.
Not damaging alien culture	1000 pts.
Dealing peacefully with hostile	
humans or aliens	1000 pts.
Rescue or Emergency Medical Aid	
to humans or aliens	1000 pts.
Improving a cultures living	
standard while not interfering	
with their culture / lifestyle.	1000 pts.

Medical Skills

Seperate from general skills are the special medical skills a character may have as he or she plays a doctor.

A character who becomes a doctor uses a seperate skill and experience system.

REMEMBER

- D1 The only requisite for becoming a doctor is a minimum intelligence of 12.
- D2 Choose a primary medical specialty. Start this skill at a level of d4 +4
- D3 Choose four other medical skills, starting their levels at d4 +1
- 04 Choose L2 skills from the skill table with the prefix H. Start the skills at a level of d4. A character with military experience may choose from the skills with the M prefix.

Medical Skill Types

ANATOMY The study of the structure of animals and plants. ANESTHESIOLOGY The science of administering local and general anesthetics. AUDIOLOGY The science of hearing. AUTOPSY Medical examination after death to ascertain the cause of death. BACTERTOLOGY The science and study of bactria. BEHAVIOR / MODIFICATION The study of the total responce of an organism to internal and external happenings. The alteration of behavior. BIONICS / REPLACEMENT SURGERY The science of replacing human or animal parts with fabricated parts that perform a similar function. BI0-CHEMISTRY The study of te chemistry of living tissues. BIO-PLASTIC SURGERY The alteration of living tissue to change its shape and general appearance. BOTANY The study of plants and their medical uses. BURN TECHNOLOGY The use of high technology to treat and repair burn damage.

CHEMISTRY

A working knowledge of general and specialized chemistry in the lab or field.

COMMUNITY MEDICINE

A knowledge of the medical needs of a community often specialized by country and people.

DENTISTRY

Science of the prevention, diagnosis and treatment of diseases of the mouth and teeth.

DERMATOLOGY

Science of the structure, function, and diseases of the skin.

DRUG THERAPY The use of drugs to treat diseases and disorders over a period of time.

GENETICS The science of heredity and variation, the engineering of traits in living things.

IMMUNOLOGY The science of dealing with the reactions of living tissues to foreign biological material.

INTERNAL MEDICINE Medicine that deals with the diagnosis and medical therapy of diseases of the internal organs by non-surgical methods.

MICRO SURGERY Surgical methods for correcting problems at the microscopic level that often require special equipment.

MEDICAL TECHNOLOGY The knowledge and use of the latest in available medical technology and hardware.

NEUROLOGY The study of the anatomy, physiology, and pathology of the nervous system.

NEURO SURGERY Surgery of the nervous system, restructuring, and general repair.

OBSTETRICS The study and care of prenatal life, including birth and infant care.

ONCOLOGY The study and care of neo-plastic growths, the formation of new tissues.{cancer / tumors}

ORTHOPEDICS Branch of surgery concerned with the correction of deformities and diseases of the muscle and skeletal system.

OPHTHALMOLOGY Science of the anatomy, physiology, and diseases of the eye.

PATHOLOGY The science of disease and its treatment.

PARASITOLOGY The study of parasitic organisms.

PHARMACOLOGY

The science of the nature and properties of drugs, particularly in their actions on living tissues.

PSYCHOLOGY

The science that that studies the functions of the mind.

PSYCHIATRY

The medical science that deals with the origins, diagnosis, and treatment of mental and emotional disorders.

RADIOLOGY

The branch of medicine that deals with radioactive substances, x-rays and other radiations for the diagnosis and treatment of disease.

SURGERY

The branch of medicine dealing with trauma and diseases requiring operative restructuring procedures.

TOXICOLOGY

The science of the nature and effect of poisons, their detection, and treatment of their effects.

VIROLOGY

. . . .

The study of viruses and virus diseases.

FRINCLUDRITY

CHARACTER NAME	William E Fosting	RACE <u>Caucosian</u>
OCCUPATION	Doctor	COUNTRY Australia
COMMAND	Colonel	AGE 32 SEX Male
LEVEL	0 Medic	EXPERIENCE O
	11	
STR 08 INT		
CON 12 WIS		
DEX 10 LCK		
AGL <u>08</u> C'RZ _	08_ HPT 35_	
ZKILLZ	LEVEL	ZKIFTZ FEAF
Surgery	6	Pilot, Auto 4
Immunelogy	4	Forest Survival 1
Pathology	22	Cuisine
_Autopsy		Jungle Survival 1
Drug Thenpy		Swimming 4
Biology, Human		Psychology 2
Agriculture		Latin 2
Nuclear Medicine	1	French 2
		Herlth Care 3
	······	
ERENG	EWORTHY CHARACTER	SHELL () 1982 Ter Las Las.

MEDICAL LEVEL TITLES

۵	Medic	08	Resident
01	Med School l	09	Resident 2
50	Med School 2	10	Senior Resident
03	Med School 3	ll	Chief Resident
04	Med School 4	75	Doctor
05	Intern	13	Fringe Doctor
06	Intern 2	ጔዛ	Research Physician

LEVE	L POINTS	ADDITIONAL HIT PTS. GAINED	
05	1001- 5000	970	d4 +02
07	100- 1000	970	d4 +03
D3	2001- 4000	dlO	d4 +04 d4 +05
04	4001- 8000	d][]	d4 +05
05	8001- 16000	d][]	d4 +06
06	12001- 35000	dl0 +01	d4 +07
07	32001- 64000	q10 +01	d4 +ዐይ
88	64001- 120000	q10 +01	d4 +ዐዓ
10	120001- 240000	q]O +O5	d4 +ՆՕ
10	240001- 480000	d]O +D5	d4 +ՆՆ
ււ ւշ ւյ ւպ ւպ	480001- 780000 780001- 1080000 1080000- 1380000 1380000- 1680000 300,000 per level	dl0 +03 dl0 +04 dl0 +05 dl0 +05 dl0 +05 dl0 +05	d4 +12 d4 +12 d4 +12 d4 +12 d4 +12 d4 +12

DOCTOR'S SPECIAL ABILITIES

RESUSCITATION / CPR*

For every level of experience a doctor possesses he or she has a 5% cumulative chance to save a victim of Death Shock.

This resuscitation is the attempt to start the victoms heart after it has stopped. Each attempt takes d4 minutes. During the attempt the victims constitution remains stable until te atempt succeeds or fails.

Roll a dlOO, scoring under the doctor's "ability to resuscitate" percentage for success. A successful roll gives the player a second deathshock roll to survive. This can be continued b + db attempts before CPR is no longer effective.

Failure at resuscitation is where the attempt takes over six minutes. At this time the character is hopelessly brain damaged and useless as a player character.

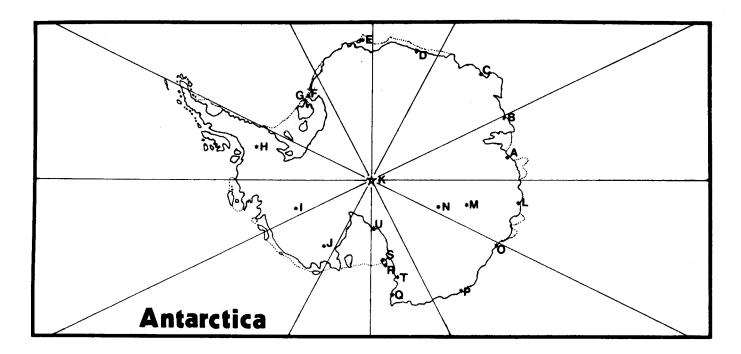
HEALING

Healing has a base of 5% for every level a doctor possesses.

This ability allows the doctor to repair physical damage. This ability is limited to one use per day per patient. The attempt takes one hour of the doctors time. Healing restores a limited number of hit points.

CONDITIONS	RESTORATION
Well Equipped Hospital	q10
Poorly Equipped Hospital	d 8
Adverse Conditions or	
Field Conditions	dЬ
Stress Conditions,	
Under Fire, Poorly Equipped	d 4
Worst Possible Conditions	d4 x.50

* CARDIO-PULMONARY RESUSCITATION



BASE

OWNERSHIP

A	NOITATZ ZIVAG	AUSTRALIA
В	MAWSON STATION	AUSTRALIA
C	MOLODEZHNAYA	SOVIET UNION
D	NOVOLAZAREVSKAYA	SOVIET UNION
Ε	TOTTENBUKTA / SANAE	SOUTH AFRICA
F	GEN. BELGRANO STATION	ARGENTINA
G	ELLSWORTH STATION	ARGENTINA / USA
Н	EIGHTS {SKY-HI} STATION	AZU
I	BYRD STATION	AZU
J	LITTLE ROCKFORD STATION	AZU
κ	AMUNDSEN-SCOTT STATION	AZU

Realizing the importance of their find the Japanese Antarctic expedition, lead by Takahiro Hatsumi, took their evidence to the United Nations. In a suprise move the UN quickly seized the alien installation in the name of all nations.

The furor over this act dissipated when it was discovered only one in a hundred thousand could actually cross the portal to the space beyond.

In weeks the UN formed the IDA, the Inter-Dimensional Development Agency. For the betterment of mankind all nations were invited to participate and benefit from any discoveries made in the Fringe.

The major and minor powers alike cast aside their differences and began to work together. It was common logic that working under the auspices of the UN would ensure no one country would gain a strategic advantage over any other with information or technology secured from other worlds.

In months a permanent Antarctic base was established at the site. The first IDET, Inter-Dimensional Exploration Teams, were formed by the participating nations.

BASE

OWNERSHIP

L	MIRNYY	SOVIET UNION
М	KOMZOMOLSKAYA	SOVIET UNION
Ν	VOSTOK	SOVIET UNION
0	WILKES STATION	AUSTRALIA / USA
Р	DUMONT D'URVILLE	FRANCE
Q	HALLETT STATION	NEW ZEALAND / USA
R	MCMURDO STATION	AZU
2	NOITATZ TTODZ	NEW ZEALAND
Т	NOITATZ IMUZTAH	UNITED NATIONS
U	BEARDMORE STATION	AZU

While awaiting the reply from the United Nations Sayuri Tanuma carefully experimented with her new-found ability. In the four days it took the UN to send their own representative she discovered many of the limitations imposed upon the paths. Specifically electrical and magnetic equipment would not function, and nothing could pass only partway through a portal without being drawn all the way through it. She took a walk along the pathway to the first transfer station and stepped through a gate. This led her to a world which was not so different from Earth except for a few minor eccentricies -such as the total lack of human life. She stayed long enough to check the constellations for her position in space. Sayuri left hurriedly, when after a second check she became aware that she had not moved in either space or time. Again within the main transfer station, she used the crystal which she had been given, inserting it into the portal adjacent to the Antarctic gate. She found herself in an installation similar to the one in Antartica. There was no apparent exit other than the gate. She returned to the staticn and reset the controls as they were originally. Sayuri went back through the gate to the Antartica station.

PORTALS

Within month of her first hesitant а explorations Ms Tanuma was leader of the first IDET team travelling the fringepaths. Using 10-speed bicycles and simple mechanical cameras they confirmed the first of the multi-universe theories.

The world was shocked to discover that not only would the pathways lead to other worlds in space but into alternate earths as well. Pandora's Box was now open and Earth - our Earth - would never be the same.

Other Earth-based portals were soon discovered and secured by the UN. Of the 0ther soon eight such stations discovered, only four were intact and habitable by human life. One of these, on the Isle De Pascua, was deliberately destroyed by the Chilian government, who would not saction control of the base by the UN. The three remaining stations were immediately put under heavy military guard to prevent a recurrance of this incident.

In the true tradition of freedom of the press the world news media were kept informed of all events and discoveries from the Fringe Every aspect of the new science was worlds. printed again and again until eventually the coverage began to die down from daily reports on the front page to weekly or monthly reports buried beneath other news. Finally the coverage dropped to a single professional journal published bi-weekly.

The world's population-at-large had now accepted the existance of the Fringeworlds and had gone back to worrying about things closer to home.

The UN had another problem: something was killing it's IDET explorers at an alarming rate...

	LOCATION			COUNTRY	
04 05 06 07	NW Provi Richards Isle De Sea of J Cherskiy North Se	apan Mountains	nel ns	BAHAMAS CANADA CHILE JAPAN	UNION
AT Z	TION	ZUTATZ	AC	CEZZ	FUTURE
01 02 03 04 05 06	-	ACT INA ACC ACC INA ACC	A O N I O N		M D U X D
07		INA	0		Х

Т

Х

STATION STATUS CODES

08

- ACT Active, Functional
- ACC Accessable

DAM

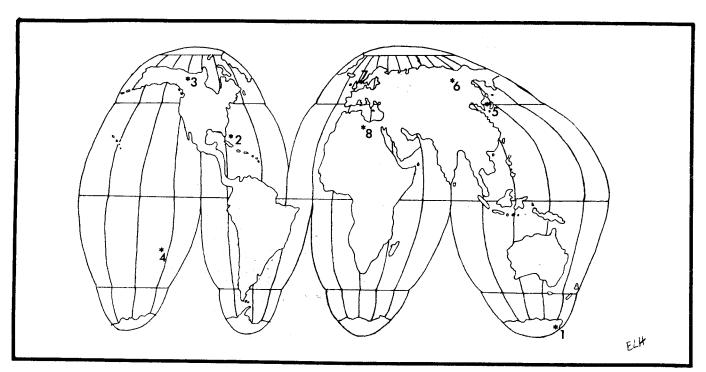
INA Inactive DAM Damaged

STATION ACCESS CODES


- A Controlled by UN
- Ν Held for UN use by
- host country. Ι
- Limited access by host country.
- ٥ Underwater / Inaccessable

FUTURE STATUS

- Μ Main operations D
 - To be developed
- Not usable at present х U
 - Uncertain




Tri Tac Games



TRANSIT PORTALS

There are basically three different types of transit portals in the known path system. Two of these portals are a rotating ring with a dense black center. The so-called planetary portals of this first type also possess a black control pylon located on the right hand side of the ramp. This type of ring is 2b feet in diameter.

The second ring design is only found adjacent to the Transition Platforms and the Fringepaths. This type of ring has the same general configuration as the smaller, but lacks the control pylon. It is assumed that these ring portals are locked into continious operation. This design measures 53 feet in diameter.




TRANSIT WARPS

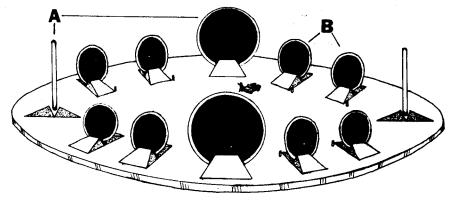
The third type of transition portal has no visable components. Only the Fringeworthy have the ability to see its faint, hazy rainbow outline suspended above the ground. This third type is the most common type of exit portal. It generaly leads to populated worlds and alternate earths.

At a distance of 50 feet the rainbow outline begins to fade from the direct sight of the Fringeworthy. At a 100 foot distance there is no visable sign that a warp exists.

From the ring station side of the warp the outline or "rainbow effect" can be eliminated by using the pylons control surface.

It is assumed that this function was designed to be used for undercover work in cultures too fragil to have contact with alien beings. The very fact that these portals were set to these particular worlds and locations gives credibility to the speculation that this entire branch of the system was reset, in te near past, possibly even as late as 1896.





Platforms

Platforms exist in an extra-dimensional space, designated "Fringespace." It is believed the alien Tehrmelern built their transit ways, the "Fringes" by cutting across the weakest point between the largest number of universes in a Solar System.

Aproximately LDD feet across, the disk shaped platforms seem to be fixed in this extra dimensional form of space.

Stars seen from the edge of the platform show no relation to any star positions catalogued. From time to time the stars have been seen to ripple and change position.

The platforms are climate-controlled with atmosphere, temperature and pressure set at a comfortable constant for human types. The gravity of the platform is a constant .9b on the "up" side. Off the sides and underneath the disc is an area of zero-gravity. Climate control is extended in a 97 foot radius from the platform. Beyond 97 feet the climate control ends, and anyone unlucky enough to drift out that far is subjected to the harsh vacuum and cold of space.

After drifting 47 feet in vacuum objects fall back into real space. It is hypothesized that any mass re-entering normal space in this manner is destroyed in a total matter to energy conversion.

PLATFORM KEY

- A LARGE TRANSITION RINGS Lead only to Fringepaths, no control pylon
- B SMALL TRANSIT RINGS Lead to other worlds or realities through other Transit rings or Warps. These rings always have control pylons.

The Ed Powers Story

As Ed Powers passed through the Transit Ring at Hatsumi Base he stopped near the exit ramp and stared in wonder.

He was standing on a huge disc under a canopy of more stars than he had ever seen. The platform was illuminated with enough light to make the other ten rings visable. Here and there Ed could even see the blinking lights of the control pylons.

Walking to the edge of the disk he looked down to see more stars below.

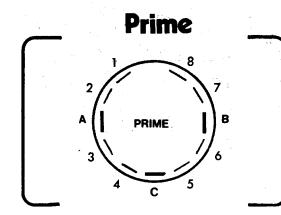
"Hey, Mellor Bait," the team leader shouted at Ed, "Get a move on, we gotta job to do."

As Ed snapped out of his momentary wonder he began to realize this new job was not going to be a picnic.

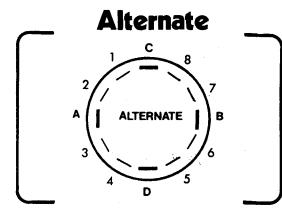
Platform

There are four types of platforms in the "Fringepath" system.

- A PRIME PLATFORMS
- B ALTERNATE PLATFORMS
- C SYSTEM PLATFORMS
- D STAR PLATFORMS



- A Path to Prime Negative {}}
- B Path to Prime Positive {1}
- C Path to Prime Alternate Platform
- Ol Hatsumi Base, Antarctica
- D2 Providence Channel, Bahamas
- 03 Richardson Mountains, Canada
- 04 Isle De Pascua, Chile
- 05 Sea of Japan- Japan
- DE Cherskiy Mountains, Russia
- D7 North Sea, Great Britian
- OS Rebians Sand Sea, Libya



A Path to Alternate Platform Negative {l} B Path to Alternate Platform Positive {l} C Path to Earth Prime Platform D Path to Earth System Platform

D1-D8 are Alternate Worlds of 34 types designed by the GM. See the appendix for eight world examples from the playtest campaign.

PRIME PLATFORMS

These platforms lead to specific prime worlds. They are characteristic in having eight smaller and only three of the larger rings which are only known to lead to a single world.

ALTERNATE PLATFORMS

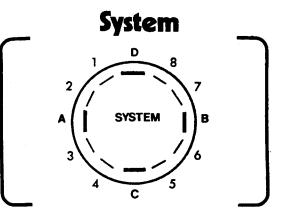
Only different in having a fourth large transit ring. These platforms lead directly to multitudes of alternate worlds.

SYSTEM PLATFORMS

Lead to eight points of interest in a Prime solar system.

STAR PLATFORMS

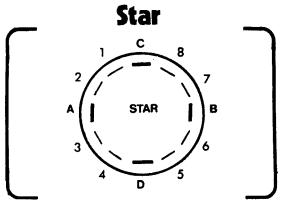
Lead to eight other solar systems in the local area.



A Path to System Platform Negative {l} B Path to System Platform Positive {l} C Path to Prime Star Platform D Path to Prime Alternate Platform

01	Surface	of	Titan
02	Surface	of	Io
03-04	Surface	of	Venus
05-07	Surface	of	Mars

DA Asteroid between Mars / Jupiter



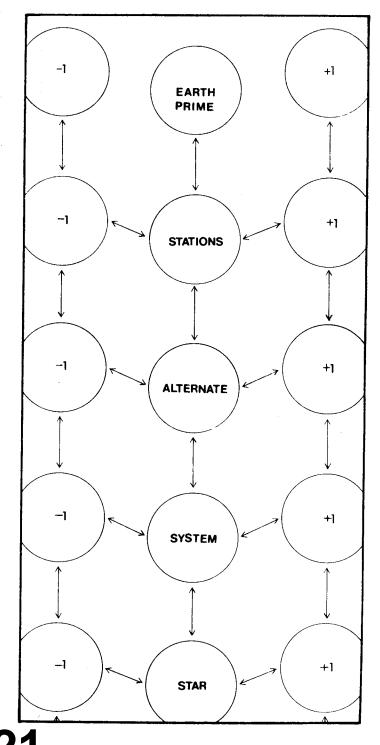
A Path to Star Platform Negative {l} B Path to Star Platform Positive {l} C Path to Prime System Platform D Path to next Star Platform

01,	Alpha Centauri	05	Lalande 21185
65	Proxima Centauri	06	Sirius
03	Bernards Star	07	Luyten 726-8
04	Wolf 359	Dð	Ross 154


Tri Tac Games Platform Mapping

The first explorers through the transit rings discovered they were in a vast network of inter-connected platforms or stations that crossed to other Star Systems and Alternate Dimensions.

In any direction traveled there were worlds without end. To successfully travel the Fringepaths a simple system of navigation was devised. Earth was designated Earth Prime. The direction of the missing Ring on the Earth System Platform was designated North. Platforms West became Earth Negative, East, Earth Positive. Each Platform outward was given a number.

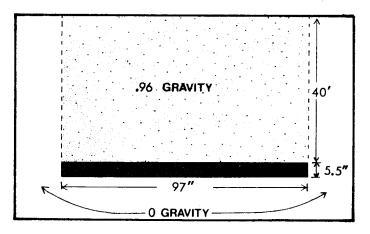


Pathways



"If they were so advanced then why did they walk?" Ed Powers 1991

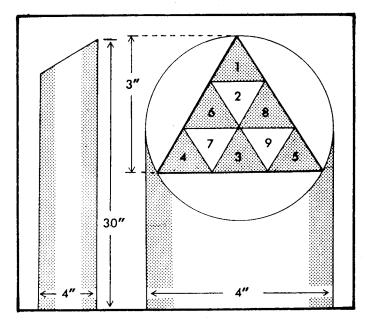
Fringepaths are the walkways between the Platforms. These are the roads that cut across space and other dimensions. The Fringepath appears as an unbroken metal strip that extends miles in length.



Like the Platforms, the paths have the same, climate controlled, atmospheric envelope. Whether these paths were the tracks for vehicles, a subway-like system, or actually walkways used by the Tehrmelern is conjecture. It is believed an advanced race would use high speed transit to travel such a massive construction as the Fringepaths.

Unfortunately the only brief contact with the Tehrmelern is shrowded in riddles. There is some question as to the sanity of the creature that called itself Schmert.

Speculations are welcome.



Control Pylons

Control Pylons are 30 inches high, 4 inches in diameter. They each have a truncated top which is inset with a triangular pattern of crystals and a single depression located in the uppermost corner of this triangle. Inserting a key crystal activates the system's ability to recieve programming changes of a limited nature.


- D1 Is the open depression designed to fit a key crystal. Without the key the portal functions on its last setting. Keys can be removed from the pylon at any time.
- D2 This is the activation indicator light. Lit = On Dark = Off
- D3 This is the activation button for the control pylon. Pressing it will turn a portal off or on.
- D4 This button activates the hazy rainbow outline in a transition warp. It will remain inert when the portal leads to another ring.
- D5 This button cancels the rainbow effect of setting D4.

Indicator lights Ob to O9 are a set of danger signals. Normally off they will light up when unusually hostile climate and atmospheric conditions exist on the portal's other side.

LIGHT ON

LIGHT BLINKS

06	Low Pressure	Vacuum
07	Low Temperature	Freezing
	0 to -100 degrees	-101 to -200 degrees
08	High Atmospheric	Crushing Atmospheric
	Pressure	Pressure
09	High Temperature	Extreme Temperature
	100 to 200 degrees	200+ degrees



Crystal Keys

The keys to the Tehrmelern Transit System are four-sided crystals in thirteen colors. Each crystal can activate a control pylon

equal to or under its rating. This locking system cannot be altered. The crystals' color and function are specific and unchanging.

TYPES OF CRYSTALS

- RATING COLOR DESCRIPTION
 - DD BLACK Planetary Crystal Allows station to station transport on any world with more than one station. Cannot be used on the platform crystals.

75 77 70 70 70 70 70	Operates Teh It has no tr	Top Security Engineers Crystal rmelern heavy machinery. ansit capabilities and
	lt has no tr Cannot opera	ansit capabilities and te control pylons.

Crystal Use

As players find and use crystals they gain an automatic skill:

CRYSTAL USE LEVEL D As they increase this ability they will find the crystals have other useful functions that can be utilized by the Fringeworthy. These functions include:

> A DEFENSE B OFFENSE C WARP ADJUSTMENT D PORTAL DETECTION

This skill works like a normal skill percentage. For every level of crystal use the player has a 5% chance of properly using the crystal. Roll under this number on a d100 for success. Learning crystal use is slightly harder than the development of normal skils. Three skill points are necessary to raise a crystal use level by one point.

A crystals abilities may function once per half hour and must be held to be used.

DEFENSE

Crystals & to 12 have the ability to defend their holder from energy discharges. These crystals can absorb up to 10 times their rating in electricity and concentrated light energy. When it has absorbed its limit it becomes useless for defense until discharged by walking through a Warp or Transit Ring. This function does not stop projectiles, physical attacks, or blast damage.

OFFENSE

Crystals type 9 to 12 have the ability to temporarily convert one point of the users constitution into a blast of stunning energy equal to a heavy stun.

A second function of Offense allows the crystal to cut or burn a 12 inch by four inch deep strip from non-living matter.

It is impossible to trigger this function against any life form except Mellor.

WARP ADJUSTMENT

A warp may be moved upto 10 feet per day with the use of crystal types 9 to 11. The successful moving of Warp pushes it 10 feet in the direction the user wishes it to go. This is horizontal movement only. A Warp will not move through trees, inhabited buildings, or enviromentally hostile areas.

PORTAL DETECTION

A Warp or Transit Ring may be found with this function even if the Fringeworthy user is out of visual range of the portal. If held in the direction of the portal the crystal will pulse with light once every minute for the span of dLOD minutes. This ability is limited to LO miles.

ATTUNING

There is a cumulative 1% chance per year a person who is non-Fringeworthy will become Fringeworthy if he or she keeps a crystal in their possession and handle it at least once per year.

Dl Any Nuclear or Radioactive material passing through a Portal or Warp decays into inert non-radioactive material. Shielding does not stop this process.

D2 Any electrical storage device is totally drained as it passes through a Ring or Warp. On the Platforms and Paths all electricity is neutralized, with the exception of biologically generated electricity. Shielding cannot stop the drain.

D3 Magnetic properties are neutralized within the Fringepath system.

D4 Electrical equipment is not damaged by Portal transition. Outside the transit system equipment will function properly if power is available. Magnetic properties will return in d10 minutes.

D5 Touching the black center of the portal is a commitment toward transition by the Fringeworthy. A person or object is pulled through reguardless of the restraining force applied. A restrained object will break at its weakest point.

Ob Only the Fringeworthy can make the transition to the platforms. Any material carried or thrown through a Ring or Warp by the Fringeworthy individual will make the transition. Materials thrown through by a normal person will fall to the floor on the other side of the ramp, without making the transition. A non-Fringeworthy attempting a transition to the platforms can only step through the Ring to the other side of that Ring. A normal person cannot achieve this transition by any means.

07 Portals, Platforms, Control Pylons, and Fringepaths are completely idiot-proof. They are undamagable by any means the players may possess. Weapons fire against the Portal system is met with a return blast of d100 points of burn damage in the direction the attack originated from.

OB Portal transition tends to kill bacteria and harmful virus.

D9 Non-intelligent or minimally intelligent life is usually Fringeworthy as are a higher percentage of the very young, the extreme aged, and the mentally unstable.

10 Diesel engines can function on the Fringe Paths, as long as they are manually started.

)) On platforms larger Rings always lead to Fringe Paths. All pathways lead to Platforms.

12 Pylons will always warn of hostile environments or create a Warp away from a Portal Station in a localized hostile area. A warp may also be created if the Ring is buried or underwater.

This function cannot be altered by the players, other than Warp movement as listed under crystal use and function.

TYPES

Tehrmelern Worlds

01	ALTERNATE WORLDS	09
50	COMMERCIAL / UTILITY WORLDS	08
03	MILLITARY AREAS	04
04	RECREATIONAL WORLDS	03
05	HOME AREAS	05
06	DANGER AREAS	05

Alternates are the worlds bridged by the Alternate Platforms. These different worlds were the focus of Tehrmelern life and commerce.

A	ALTERNATE	BIOLOGICAL
В	ALTERNATE	
C	ALTERNATE	CULTURAL
D	ALTERNATE	GEOLOGICAL
Ε	ALTERNATE	HISTORICAL
F	ALTERNATE	PSYCHOLOGICAL
G	ALTERNATE	PHYSIOLOGICAL
н	ALTERNATE	TECHNICAL
Ι	ALTERNATE	TEMPORAL

A ALTERNATE BIOLOGICAL Where life and intelligence may have developed into far different forms.

R ALTERNATE CLIMATIC Worlds that have undergone far different climatic changes or upheval than earth.

ALTERNATE CULTURAL Earths that gave birth to vastly different peoples and cultures.

ALTERNATE GEOLOGICAL D These are alternate Earths where geological action produced far different results in the formation of landmasses.

E ALTERNATE HISTORICAL Earths where history took minor turns from the history we know.

ALTERNATE PSYCHOLOGICAL Where humans and animals have different motivations, reasoning, and temperament from the expected norm.

G ALTERNATE PHYSIOLOGICAL In this alternate humans and animals developed with physical differences which may or may not be obvious to the casual observer.

H ALTERNATE TECHNICAL Where technological progress is ahead or behind the 1990's technical norm.

ALTERNATE TEMPORAL These are alternate Earths where time is retarded by years or centuries. Often these appear identical to Earth history.

Alternates are the most difficult to design and greatest fun for the players. See the appendix for 8 examples.

These are the worlds the Tehrmelern used for industrial purposes.

- A FARMING FOOD PROCESSING R C
 - GATHERING
 - HEAVY INDUSTRIAL LIGHT INDUSTRIAL D
 - F F
 - STORAGE G TRADE CENTER
 - TRADE WORLD н

A FARMING

The natural areas set aside for the production of food materials.

FOOD PROCESSING B

Where food was processed for immediate use or storage. These installations may cover a small area or building complex.

C GATHERING Worlds with easy access to needed material including mineral, chemical, and biological resources.

HEAVY INDUSTRIAL Where large masses of materials were processed for use. These areas may be small or world spanning installations.

LIGHT INDUSTRIAL Small buildings or areas of light or specialty manufacturing.


STORAGE These are the areas of materials storage that may be as small as a shed or cover a world.

TRADE CENTERS G Areas where the Tehrmelern gathered to trade goods and services on a small scale.


TRADE WORLDS


Cities or groups of cities where large scale trading was common.

Many of these highly automated areas still exist and may be functional.



Tri Tac Games





the Tehrmelern abandoned the Before Fringepaths, they began to create a military to fight the Mellor.

With little knowledge of fighting or military tactics they began designing a defense and finally an offense.

- MANUFACTURING
- B STORAGE
 - TESTING C
 - D TRAINING

MANUFACTURING Δ

These were the light and heavy industrial centers where weapons were designed and created. Many of these were small centers where specific items or components were manufactured.

STORAGE В

High security areas where Tehrmelern weapons and hardware were stored.

TESTING C

Dead or uninhabited worlds where weapons were tested. Many are still littered with abandoned projects and materials.

D TRAINING

Stations and barracks for the individuals who kept Fringepath security in the last days of the Tehrmelern era.

The Tehrmelern had an extensive number of worlds set aside for recreation. The concept of play was an integral part of the social structure of the Tehrmelern.



C TECHNICAL PARK

NATURE PRESERVE

Areas set aside to protect fragile ecologies or species. Many of these were natural areas of unpresidented beauty the Tehrmelern wished to preserve for future generations.


NATURE PARKS R

Safe, convenient, worlds designed for simple recreational use. These places often resembled vast picnic areas.

C TECHNICAL PARKS

Second to their love of nature, the Tehrmelern loved the concept of amusement parks. From gigntic world-covering complexes to Pocket Stop playgrounds these technological wonders were showplaces of Tehrmelern ingenuity.





Across the Fringepaths the Tehrmelern left many forms of distinctive home areas. These designs ranged in size from high-tech superstructures to simple bio-engineered plants that served as shelters.

- INDIVIDUAL Δ
 - В SMALL VILLAGE
 - SETTLEMENT C
 - D LARGE SETTLEMENT
 - E LONG SETTLED WORLDS
- INDIVIDUAL A

Usually a single structure as in the case of the first Tehrmelern contact.

SMALL VILLAGE

From 4 to 24 individuals in one or more structures.

SETTLEMENT C


Up to a thousand or more Tehrmelern in a variety of structures and architectural styles.

D LARGE SETTLEMENTS

More than a hundred thousand in a variety of structures showing urban planning for asthetic reasons.

LONG SETLED WORLDS Ł

Millions of Tehrmelern in large or small groups scattered across a planet with little regard for climate or geography. Unfortunately these worlds have long been abandoned.



These are the areas of greatest danger.

MELLOR INFESTATION В C D F OTHERPLACES

BATTLEGROUNDS POCKET STOPS HELLS

MELLOR INFESTATIONS

Worlds where the Mellor have or are in the process of exterminating the native population. The longevity of the Mellor make these areas a continued threat.

BATTLEGROUNDS Я

Often masses of equipment will litter these worlds where the mellor were fought by the Tehrmelern.

C POCKET STOPS

Are small enclosed universes, often not more than a few miles across. These were the rest stops of the pathways. Pocket Stops tend, through a minor design fault and non-maintainence, to collect life and objects from near worlds.

D HELLS

Are Mellor controlled Pocket Stops designed to trap and kill the Fringeworthy. These areas always have an entrance and a seperate exit Portal often seperated by miles of desolation.

E OTHERPLACES

These are the worlds the Tehrmelern and Mellor avoided. Otherplaces have the dubious distinction of being totally alien to natural ife forms.



Mellor

MUSHEY MELLOR, HUNGRY FELLOR HIDING MIDST THE TREES "WHO'S THERE?" I SAID, AS IT BIT OFF MY HEAD AND GURGLED GLEEFULLY. Grafitti sprayed on the wall at Hatsumi base after the first Mellor contact.

As the near Fringepaths were explored, it became evident that many of the worlds had been a battleground


From the rhyme that Schmert gave to Sayuri Tanuma came some of the answer.

> MUSHEY MELLOR, FUNNY FELLOR RUNNING MIDST THE TREES "WHO'S THERE?" I SAID, AS I STOOD ON MY HEAD BUT NO ONE ANSWERED ME,

Obviously a race called the Mellor were loose on the Fringepaths, or "Trees". The last two lines gave the impression of the Confusion the Tehrmelern underwent. The IDA speculated the Tehrmelern were driven or exterminated from the paths.

It was a frightening realization.

In 1992 the worst of the IDA's fears were proven valid when an IDET team suffered severe casualties during the first Human-Mellor contact attempt. The survivors confirmed all suspicions. The Mellor were still out there and they were hostile.



WHAT ARE THE MELLOR ?

To the Tehrmelern, the Fringe-linked universe was a vast storehouse of goods and services for the taking. Being a moral race, they took only the resources they needed, leaving in their place a wealth of aid toward developing intelligence and technology.

Despite their peaceful nature, the Tehrmelern realized they had a problem when their apearance often inspired fear and hostility from races unaccustomed to the sight of alien life. After much thought and careful debate, they set to work genetically manipulating a recently discovered non-intelligent life form. The result was a race of semi-intelligent creatures that possused a self-alterable genetic matrix which enabled them to assume any living form they chose. They were called Mellor.

Without harm, the Nellor could touch an alien and assume that alien's entire range of skills, memory, and personality. The aliens shape could be duplicated to perfection including clothes and personal items.

Under careful guidence, the Mellor became the Tehrmelern's devoted servants and dedicated emissaries to the universe.

For all their technical advancement, the Tehrmelern were more often like peaceful wide-eyed children in an infinite candy shop. They utilized the Mellor to the fullest extent, creating a golden age that lasted more than 750,000 years.

Then the servant Mellor discovered a world containing a hostile intelligence. It inhabited the Mellor, contaminating and sending them on a wave of inter-dimensional genocide. The Tehrmelern were caught unaware. The mutant Mellor spread rapidly, destroying vast areas and contaminating other Mellor they came in contact with.

The Tehrmelern learned to fight and defend themselves the hard way. Near extinction they put a final plan into effect. They would abandon the Fringes, leaving a few of their kind behind to warn of the Mellor nightmare.

THERE ARE SEVEN TYPES OF HELLOR

TYPE


0 The origional, uncontaminated •. ' Mellor stock. SIZE 01 LEAST MELLOR 6-LOU MELLOR 02 DB "LESSER NELLOR 5-04 NEDIUN NELLOR. 05 HIGH MELLOR 4. 06 GREAT MELLOR 3 2 TYPE: 01 02 na 05 06

27

28

The Least Mellor are mindless carnivorous eaters. They will eat any life in their path. They often congregate in swarms of up to a thousand if food supplies are plentiful. When a least Mellor ingests a mass of food equal to its body weight, it falls into a comatose state for d4 hours after which it divides into two equal Least Mellor.

Because of it's fantastic metabolism, a Least Mellor will quickly begin to starve if food supplies are not plentiful. They are not above cannibalism. When food supplies are absolutely non-existant a Least Mellor will go into a state of hibernation that can last up to 14,000 years, reviving when ever a food source becomes available.





The Low Mellor, like the Least Mellor, is a carnivore. In addition it may take the shape of it's last victim for camouflage. It can only assume the forms of lower animals or a mindless copy of an intelligent creature.

The Low Mellor reproduces by injecting a genetic capsule into a half eaten corpse which will be converted into a Low Mellor in d4 days. The newborn Mellor cannot take the shape of the victim it hatches from.

If no victim is available the Low Mellor can split into 2 Least Mellor after a form of hibernation that lasts d4 days.

A Low Mellor can also hibernate like the Least Mellor.





Resembling the Low Mellor in eating habits, and hibernation, the Lesser Mellor differs in being even better at copying its victims. At this level the Lesser Mellor becomes more dangerous as it has the slim chance to assume a human form. Fortunately its lack of intelligence and the difficulty of transfer make such an occurence slight. The Lesser Mellor also has an extra attack that leeches life force from the victim's constitution.


A Lesser Mellor that has managed to take a human's form having an intelligence over 10 can control and see through the eyes of any Least or Low Mellor within 1000 feet. Reproduction is the same as in Low Mellors creating a second Lesser or two Low Mellor.



The Medium Mellor is like its predecessors in all respects, other than size, strength, and dexterity. The Medium has a better chance of duplication and an improved life force. drain.


Medium Mellon reproduce as the lessor of their kind, creating a second Medium or two Lesser Mellor.

MELLOR



The High Mellor are the second most formidable of the Mellor. They possess the same abilities as the lower Mellor forms with some improved characteristics and damage per attack.

The High Mellor can control all previous types of Mellor. It can control other High Mellor possessing less intelligence than itself. Reproduction creates another High or two Medium Mellor.



The Great Mellor are the rarest and most deadly of the Mellor. With nearly perfect accuracy they can duplicate almost any form they choose. They are crafty and intelligent.

Great Mellor are usually accompanied by any amount of lesser Mellor types which they control from up to a mile away. They have keen senses and are almost never ambushed. They have +3 on all initiative rolls.

These pack leaders have the same collapsing genetic code that lets them reproduce into a second Great Mellor or two High Mellor.

TYPE	INT	STR	DEX	AGL	CON	HPT
0	06	1,5], 5	15	15	75
TIŠ	. D	62	40	18	0.0	
02	l	03	10	15	08	15
03		.07	3.00 1.5	14 12	12 18	35
04	d10 3 45 *	10 20		×1.	÷.	
05 06	⊒db≭	30 30	18	10	40	130
* or Int	ellige	nce o	f last	vict	im.	
	_					
MELLOR					CONST	ITUTION
TYPE	ARMOR	CL	АW	BITE		ATTACK
0	03	n/		n/a	n/a	
1114	03		x+50	6 4	884 4	***
02	05	d 4		dl	n/a	
43	07	db		d18 2d10	l or	888 ⊋
04 Ø\$	07 05	оь В ср		3 #3:0 ····		
ня ОЬ	03	dlD		4d10	d6 +1	veree in the second
08		010				
MELLOR	MEMORY		SHAPE		METHOD USED	TIME
TYPE	TRANSF	EK4	IKANS	FEK4	0767	1105
D	98%		98%		c	d4 sec.
อมี	n/a	*******	87. 4			
02	n/a	***********	25%	0000000000000000000000	E	dl0 min.
03	25%		50%		Ē.C	dig min.
04	40%		75%		E - C	dl0 min.
05	7 57		952		£+\$	
06	95%		98%		¢	dL min.
		_				

......

. . .

C AN

ирт

MEMORY TRANSFER

The percent possibility the Mellor will be able to duplicate the memories of a victimwhen it takes the victims shape. Roll under the percentage on a dlOO for successful duplication.

A non-successful transfer leaves the Mellor a mindless killer in the shape of its victim.

SHAPE TRANSFER

A failure to roll under this percentage on a dl00 leaves the Mellor a semi-formed caricature of its victim with flawed proportion, color, or shape.

METHOD USED

Is the method a Mellor uses to take the form of his last victim.

- E Victim must be ingested, at least
- the brain and spinal nerves.
- C Life Force in the form of
- Constitution.

REMEMBER

D] When a Mellor begins an attck it usually reverts into its natural form in dl0 seconds.

Mellor Abilities

Mellor types 4 to 6 have the option of having some special resistance abilities.

Roll a dl00

RESULT

01-50	No Special Resistance
51-75	One Special Resistance
76-95	Two Special Resistances
96-98	One Immunity
99-00	Two Immunities

TYPE OF IMMUNITIES ROLL A dlD

	HEAT COLD		IMPACT DAMAGE Electric Shock
03	PROJECTILE		CHEMICAL
	BLADE / CUTTING FALL DAMAGE	10 10	BIO-HAZARD Radiation

RESISTANCE Gives the Mellor half damage from a specific type of attack.

IMMUNITY Gives the Mellor total freedom from damage from a specific type of attack. STERILITY Any resistance or immunity has the side effect of making the Mellor sterile, unable to reproduce.

Notes on Mellor

D1 The higher the Mellor type the more sneaky and cowardly they become. They prefer privacy for most activities.

D2 A cornered Mellor will go beserk attacking with a dexterity and agility bonus of +1.

D3 A Mellor will use a victim's skills and memories to the greatest advantage possible.

D4 Projectile weapons normally do half damage to a Mellor because of their fluid nature. Blast damage does normal damage to Mellor. Fire does double damage to Mellor.

D5 Mellor bleed white in their natural or victims form. Great Mellor bleed the victims natural blood-color if not surprised.

Ob Mellor of any type regenerate d4 hit points per minute until killed or burned.

07 The Mellor genetic structure allows for the creation of the same or lesser of the Mellor but never a higher type.

D8 Mellors are virtually immortal and immune to aging. Mellor are immune to poison.

D9 Mellor disintegrate when killed, as do Mellor fragments. Tissue from a Mellor cannot infect living things.

10 Mellor in natural form leave a sickening sweet stench in the air.

11 Mellor hate all Fringeworthy



Mellor tactics involve infesting worlds by the infiltration of one or a number of higher Mellor. These Mellor quietly design and build an army to take over the planet. After years of hiding, this army will eventually boil out to exterminate every living thing in its path. A lesser Mellor invasion involves the lower Mellor types in a free-for-all orgy of destruction. A native populace may successfully fight off such an attack but the planet is usually never the same afterwards.

In their last days, the Tehrmelern reprogrammed their transit system to defend against Mellor. Any Mellor in natural form entering a transit ring, warp or platform recieves a charge of energy equal to d100 points. For every action the Mellor lives after passing through, another d100 charge is released.

Mellor who take the form of the Fringeworthy are immune to the detection process the Fringepaths possess. Returning to Mellor form on the pathways will trigger the defense system.

Each action a hostile Mellor handles a Crystal Key, it takes dl0 in burn damage. Mellor in Fringewothy form are immune to this effect.

Early Mellor

30

On long abandoned worlds, there are still the uncontaminated original Mellor stock. Still loyal and trusting, they wait for the return of the Tehrmelern or the Fringeworthy to command them.

These Mellor are totally pacifistic, naive and childlike in their normal form. Their shape-shifting abilities have the effect of taking only one point of constitution which is recovered. They can hold dLOD different shapes indefinitely, remembering each as required.

The bite attack of an infected Mellor will contaminate a normal Mellor, altering it into a type b in 3db days.

Levels of Play

In FRINGEWORTHY damage is defined as the amount of punishment a character or structure can withstand before ceasing to function. Damage to a character may come in 3 forms during play.

DL WHOLE BODY This is the damage from concussion, shock, and other types that effect . a wide body area.

02 SPECIFIC Is damage taken in a specific area from impact, high velocity projectiles, and contact burns. These specific areas have only a limited number of the body's structure or hit points. Specific damage that is over the areas total value continues to travel through the body to exit and possibly hit a second target behind the first.

D3 SYSTEMIC This is continuing damage to a characters health. Systemic damage reduces a characters constitution over a critical period of time. This is mostly in the case of suffocation, poisoning, and metabolic disruption.

Many forms of damage may combine several or all of the types of damage. A fragmentation grenade creates a blast / concusion and possible fragments that hit specific areas.

LEVELS OF PLAY

FRINGEWORTHY uses two levels of damage for play. This is the GM's decision.

LEVEL 1 {FAST PLAY}

Straight hit point reduction, ignoring specific area damage.

EXAMPLE Shot in the arm, Ed takes 23 points of damage, walks to the Team Doctor and requests a few Bandaids. While simple and direct, it lacks realism.

LEVEL 2 {RECOMENDED PLAY}

This system makes use of the complete medical system including specific area damage, bloodloss, death-shock, and other factors that add realism.

EXAMPLE Ed is shot in the arm with 23 points of damage. The bullet shatters the bone adding an extra 5 points on Ed's final damage. The bullet misses an artery. That specific area in the arm can take a maximum of L3 points. Ed takes L3 +5 points of damage as the bullet exits with LO points of damage / penetration still remaining.

In some ways this system is a little more harsh than taking straight structure without side effects. This system is not recomended for NPC's or animals. See the Fast Kill chart.

Asphyxiation

Asphyxiation is the condition caused by a lack of oxygen to a living body.

TYPES OF ASPHYXIATION

ТҮРЕ	HIT POINT Reduction	CONSTITUTION REDUCTION
	d4 minute 2d4 minute	l per minute d4 per minute
CHOAKING ON FOOD Non Paniced Paniced	l minute d4 minute	l per minute db per minute
CRUSHING WEIGHT O	N CHEST Variable	d4 per minute
DAMAGED OR SWOLEN	TRACHEA Variable	2 per minute
PHYSICAL STRANGUL	ATION	
HANDS	d4 minute	d4 per minute
ROPE / CORD	d b minute	d4+1 per minute
CHAIN	d6+1 minute	d4 per minute
PIPE	d6+2 minute	d4+2 per minute
WIRE GAROTTE	dlO minute	d4+3 per minute

BREAKING STRANGULATION ONE CHANCE PER MINUTE Index attackers / Defenders strength

TO BREAK PERCENT Attacker has 6 times defenders strength 04% Attacker has 5 times Defenders strength 11% Attacker has 4 times Defenders strength 25% Attacker has 3 times Defenders strength 38% Attacker has 2 times Defenders strength 50% Attacker and Defender have equal strength 65% Attacker has +75 of Defenders strength . 75% Attacker has .5D of Defenders strength Attacker has .25 of Defenders strength 88% 94%

ATTACKER DEFENDER MODIFIERS ON STRANGULATION

Attacker is behind victim	-20%
Attacker is in side position	+10%
Attacker is face to face with Victim.	+05%
Attacker has medical skills	-10%
Attacker has combat training	-15%
Attacker has complete surprise	-10%
Attacker has martial arts training	
+1% per level of training	-
Victim has combat training	+15%
Victim has warning of the attack	+10%
Victim has martial arts training	
+1% per level of training	-

REMEMBER

At -l Constitution a character is unconscious At -l A character dies

Animal	Attacks
DAMAGE	CODE

CODE	Bite	DA	MAGE
BIDJ	Bite _n very small	d	4x.25
BI02	Bite, small	d	4x•50
BIC3	Bite, medium	d	4
BIC4	Bite, large	d	6
BIOS	Bite, gigantic	dl	0
BIOL	Adds 25% on damage	because	of
	rip or slash attack	•	
BI07	Adds 50% on damage	because	of
	rip or slash attack	•	

Claw

CLOI	Claw, very small	d_4x•25
CLOS	Claw, small	d 4x•50
CL03	Claw, medium	d 4
CL04	Clawa large	dЬ
CLOS	Claw, gigantic	dlU
СГОР	Adds 25% on damage becau	se of
	rip or slash attack.	
CL07	Adds 50% on damage becau	se of
	rip or slash attack.	

Horn

нопг	Horn, very small	d 4x.50
нов2	Horn- small	d 4
HOD3	Horn, medium	dЬ
H004	Horn, large	50 F
H005	Horn, gigantic	5970
новь	Adds 25% on damage	because of
	impaling attack.	
H007	Adds 50% on damage	because of
	impaling attack.	

Sting

STOl	Sting, very small	a 4x.25
50 7 2	Sting, small	d 4x.50
EDTZ	Sting, medium	d 4
STO 4	Sting, large	d L
S T D 5	Sting, gigantic	dlC
STOL	Adds 25% on damage	because of
	impaling attack.	
STD7	Adds 50% on damage	because of
	impaling attack.	

Pincer

_ _ _ _

PIOL	Pincer, very small	d	4x.25
PI02	Pincer, small	d	4x.50
PID3	Pincer, medium	d	4
PI04	Pincer, large	d	Ь
PIDS	Pincer, gigantic	dl	,0
РІОЬ	Adds 25% on damage becaus	se	of
	scissors type attack,		
PI07	Adds 50% on damage becaus	se	of
	scissors type attack.		

Mandible

MADI	Nandible, very smal	.l d 4x•25
MA02	Mandible, small	d 4x.50
I1AD3	Mandible, medium	d 4
MA 🛛 4	Mandible, large	dЬ
MADS	Mandible, gigantic	qrO
MADL	Adds 25% on damage	because of
11407	puncture attack. Adds 50% on damage puncture attack.	because of

CODE	Paw	DAMAGE
PWOl	Pawa very small	d 4x.25
6004	Pawa small	d 4x.50
PW03	Paw, medium	d 4
PW04	Paw, large	dЬ
PWOS	Pawn gigantic	d B
Р⊎ОЬ	Adds 25% on damage	because of
	high strength impac	t.
PW07	Adds 50% on damage high strength impac	

Hoof

HFOl	Hoof, very small	d 4x.25
HE05	Hoof, small	d 4x•5D
HFO3	Hoof, medium	d 4
HFD4	Hoofn large	dЬ
HFOS	Hoof, gigantic	qlO
HFOL	Adds 25% on damage	because of
	high weight impact.	
HF07	Adds 50% on damage	because of
	high weight impact	

Tail

Tail, very small d 4x.25	
Tail, small d 4x.50	
Tail, medium d 4	
Tail, large 2d L	
Tail, gigantic 2dl0	
Adds 25% on damage because of	
high strength impact.	
Adds 50% on damage because of	
high strength impact.	
	Tail, smalld 4x.50Tail, mediumd 4Tail, large2d LTail, gigantic2dL0Adds 25% on damage because ofhigh strength impact.Adds 50% on damage because of

Tentacle

TNOL	Tentacle, very small	ď	4x.25
20NT	Tentacle, small	d	4x.50
EDIT	Tentacle, medium	d	ц
TNG 4	Tentacle, large	d	Ь
TNO 5	Tentacle, gigantic	d]	10
TNOL	Adds 25% on damage bec	ause	of
	crushing attack.		
TND7	Adds 50% on damage bec	ause	o.f
	crushing attack.		
TNOL	Adds 25% on damage bec crushing attack. Adds 50% on damage bec	ause	of

Misc.

11201	Trunk, medium	dЬ
N205	Trunk, large	d 🖞
M203	Trunk, gigantic	qlD
M 5 0 4	Stampede, small	dlO
M 2 0 2 M	Stampede, medium	5 9 70
NZOP	Stampede, large	4d10
MS07	Stampede, concentrated	8d10

- OTOL Kick or Butt See Strength related damage.
- 0TO2 Snake Constriction See Tentacle damage.
- OTD3 Full Body Impact See Strength related damage, using punch damage.



Atmosphere

Atmospheric damage is sustained upon entering any environment that has the wrong pressure or atmosphere.

PRESURE	HIT POINT REDUCTION	CONSTITUTION REDUCTION
Vaccuum Very Thin Thin Standard Standard Heavy Standard Heavy Super Heavy Dense	2dlO Min ldlO Min. No Damage No Damage No Damage No Damage No Damage 2dlO Min. 3dlO Min.	2dlO Min. d L Min. l Min. * No Damage * l Min. d L Min. dlO Min.

* These atmospheric presures only effect characters who are exerting a high degree of physical action. Reduce constitution one point per minute until they stop or fall unconscious. At this time they begin to recover constitution normally.

Corrosive Atmospheres

Atmospheric damage can also be sustained by breathing gasses that damage lung tissue or inhibit proper respiration.

ATMOSPHERIC	HIT POINT	CONSTITUTION
TYPE	REDUCTION	REDUCTION
Light Corrosive	db Min.	db Nin.
Medium Corrosive	dlC Min.	2db Nin.
Heavy Corrosive	2dlO Min.	3db Nin.
Light Noxious	No Damage	l Nin.
Medium Noxious	No Damage	d4 Nin.
Heavy Noxious	d4 Min•	d6 Nin.

Noxious atmospheres are higher in Ammonia Hydrogen, Nethane, Chlorine, Cyanide Compounds, Sulfur Dioxide, and Hydrocarbons. In high concentrations Ammonia, Chlorine, Sulfur Dioxide, and other gasses become corrosive and deadly to unprotected human life.

The wrong mixtures of breathable gasses will also cause side effects as giddiness, dizziness, and respiration problems.


Blade Effects

Blade damage is any structural harm that comes from a sharpened, edged weapon. These weapons may be as simple as chipped flint or complex as a fine balanced throwing knife. Damage from blades depends on specific use by the attacker and in more complex situations, the area hit.

Blade damage is divided into five types.

- D1 STAB {ST} To impact, a puncture wound.
- D2 INPALE {IM} A deep puncture wound.
- UT {CT} To impact and continue the damage across a target.
- D4 SLASH {SL} A very deep, long cut.
- D5 (HOP {(H} Impact from a heavy blade.

Treat any non-direct puncture wounds as standard hit point damage. Impaling and stab wounds may be indexed on the detailed body chart. See equipment for blade weapons and damage by attack.



TYPE	Swiss Arm	y Knife		
5 T 2	IM	CT	SL	СН
YEAR	LE	NGTH	Ueight	••••
ORIGIN	Europe		, , , , , , , , , , , , , , , , , , ,	



TYPE	Double Edge Axe		
- TZ	IM - CT	SL	СН
YEAR	LENGTH	Weight	
ORIGIN	Universal		

Burns

Any source of heat that damages living tissue is a burn.

ΤΥΡΕ	TEMPERATURE Damage per action			
	нот	BURN	HIGH TEMP Burn	
Radiant Heat	d 4	d 8	dŀO	
Flashburn * {blindnes} {sight recovery}	46 70% 90%	dl0 40% 30%	2d10 65% 10%	

* If eyes are not shielded blindness may result from flashburns.

Effect

Near contact burns usually do not ignite the victim unless the burn is classified as a High Temperature Burn. Any high temperature burn has a 25% chance of causing a flammable object to ignite if the burn lasts more than one action.

TYPE		RATURE E PER AC	TION	
			IGH TE	
	нот	BURN	BURN	INCR
Small area Medium area Large area	d 4x • 25 d 4x • 50 d 4	d4x•50 d4 d4 +02	d Կ Շե dե	
BURNING LIQUID S	ATURATT	0 N		
	нот	BURN	BURN	INCR
Limited spotting Minor saturation	d 4	dЬ	qTD	+02
up to 25% body Saturation	dĿ	5qP	ЗdЪ	+0 5
up to 50% body	59P	ЭdЬ	4dL	+08
Heavy saturation up to 75% body Total saturation	ЗdЬ	4d6	5dL	+10
up to 99% body	4dL	5dĻ	եժե	+],4
Burning Fragment Phosphorus*	s dL	59P	4d6	

Burn damage continues from the initial damage. Each turn the amount of damage taken will increase by the INCR number until the fire is extinguished. * Burning fragments do the same damage as projectiles with the additional ability to burn for d4 points of damage per action until extinguished. Phosphorus fragments burn for d10 actions.

Fire

Any character may assist the burning victim or object by trying to smother the burn. Each person assisting may add to the amount of burn damage stopped per turn.

TYPE	EXTINGUISHES	DAMAGE TO RESCUER
Bare Hands	dЬ	d 4
Roll on Ground	5 4 P	d4x•50
Roll in Snow	ЗdЪ	d4x•50
Blanket	59P	d4x.25
Fire Blanket	4d6	d4x.25
Dry Extinguisher	5d6	0
Water Bucket	59P	٥
Sand Bucket	ЗdЬ	0
CO2 Extinguisher	եժե	0
Soda Acid	ЧdЬ	٥
Total Water Emmers:	ion extinguishes	fire.

Electrical

To find electrical damage multiply voltage by amperage. Divide the result by 100.

RESULT	CHANCE OF	CHANCE OF	DAMAGE
RATING	UNCONSCIOUSNES	DEATH	TAKEN
DAMAGE			

001-010	10%	۵%	d 4
011-020	15%	193	Ed4
057-030	20%	12%	50F
033-040	257	edx	356
041-050	<u></u>	25%	4d6
051-060		30% 40%	5db
061-070	50%	4U7.	ЬdЬ
073-040		60%	746
081-090	70%		ådi Note
101-200	95%	ት መላት ለበ አ	lOdb
	*****	***************************************	a a construction and a second s

PHYSICAL CONTACT WITH ELECTRICAL SOURCES Roll a dl0

01-08	One full turn damagen
	victim thrown by shock.
09	Two turns full damagen
	victim thrown by shock.
10	Victim paralized to
	power source until removed.

At death a victim goes automatically unconscious, his or her constitution begins to drop two points per minute. See doctors skills and CPR.

SURVIVING ELECTRICAL DAMAGE

Any electrical shock that kills has the chance of doing mental damage to the victim. Roll a dloo.

Ol-95 There is no mental damage.

- 96-98 Reduce db non physical skills by one point.
 - 99 Reduce db non physical skills by d4 points.
 - 00 Reduce all skills and physical abilities by d4 points.

Explosion s

Objects are effected in 3 different ways by explosives.

Dl Energy Blast Damage D2 Concussion Damage D3 Fragmentation

The first type is appliable only in vacuum. This damage is flashburn damage equal to half of the concussion damage. Flash damage is divided by distance in feet from blast.

The second type of damage is concussion from the blast. This slap of force is reduced by the victims distance from the blast. Divide blast by distance of victim in feet.

The third type of damage is caused by fragmentation that is deliberate or caused by material disintegration. These fragments travel with the same damage penetration as the force of the blast.

REMEMBER

D1 Divide the total points of blast damage by the distance, in feet, of the target from the center of the blast.

BLAST DAMAGE Divided by TARGETS distance in FEET from blast = DAMAGE

MODIFIERS

۰٦	TYPE	MULTIPLIER	TYPE	MULTIPLIER
ι	Inprepare	d Full	Mud	x•50
F	rone	x.75	Sand	x.75
2	Challow H	ole x.50	Debree	x.50
D	eep Hole	x.25	Rock	x•50
H	leavy Wal	ls x.50	Brush	x.75
H	leavy Tre	es x.25	Snow	x.75
° L	ight Tre	es x.50	Water	x.75

See explosives and grenades in the appendix.



Impact

Any objects dropped on players may cause damage.

DAMAGE IN SIX SIDED DICE

WEIGHT			н	EIGH	T OF	FAL	L			
OBJECT	70	20	30	40	50	60	70	80	9[]	100

001-005	្ទ									
010-020	l	l	5	5	Э	4	5	Ь	7	2
325+030	1	~?	3	4	5	8 6 8			-	10
031-040	5	Э	ц	5	Ь	7	3	٦	10	11
041-050	3	×4.	<u>s</u>	6	.	8	্ৰ	46	31	12
051-060	4	5	Ь	7	å	٩	10	l L	15	13
061-078	5	. L		c		3.0		1.2	13	24
071-080	Ь	7	8	9	10	l l	75	13	<u> </u>	15
881+898	7	8	q	30	11	32	13	14	19	16
047-700	8	9	70	ፓፓ	75	13	ጔ 4	1,5	lЬ	17
103+150	4	10	11	35	13	14	15	36	17	11
121-500	10	11	12	13	<u> </u>	15	16	17	18	19
201-250	11	32	13	14	15	34	17	18	17	20
251-300	75	13	14	15	79	17	18	19	20	57
301+350	13	14	15	16	37	18	19	- 28	21	22
351-400	14	15	1L	17	18	15	50	57	22	23
480 +	15	16	47	44	14	20	21	- 55	23	29

The Ed Powers Story

SHADOUS

A 35 pound crate is dropped from a 40 foot building to finish off the character Ed who is laying dazed in the street.

The crate will do 4db damage to Ed. As the crate falls Ed makes a wisdom roll when he sees the shadow of the crate.

Realizing his fate he makes a dodge roll and tumbles out of the way as the box smashes into the street.

Effects

Crushing damage to the head invariably kills the character in situations where there is severe damage to the players head.

Index the size of the object by the damage it does for the chance of Death Shock. Roll above the percentage on a dlOO to avoid Death Shock. If a victim fails and is resuscitated roll a second time under the percentage on a dlOO to see if the brain is destroyed.

SIZE		CHANC	E 0F 0F	DESTRUC HEAD	TION
OBJECT	01-05	06-50 5	1-30	31-40	41-50
Very Small Small Medium Large Gigantic	0% 0% 02% 04% 08%	0% 06% 06% 15%	02% 04% 06% 08% 16%	04% 06% 10% 20%	06% 08% 10% 15% 30%

Falling

Uhen a character falls, there are two choices of fall. The first is the uncontrolled, panic or surprise impact. This type of impact does full damage to the character.

The second type of impact is the controlled impact. The chance of accomplishing a controlled impact is rolled on a dl00. The base number to roll for a successful controlled impact is 20 + Agility + one point per level of Martial Arts ability. This controlled impact reduces damage by 50%. {Multiply damage by .50} This ability to control a fall is limited to falls of under 5D ft.

REMEMBER 20 + Agility + 1% per Martial Arts Level.

.

DAMAGE IN dlD

WEIGHT	OF HE	IGHT	IN FE	ΕT				
VICTIM	10	20	40	ЬΟ	80	100	150	200
000 b ~ 000	• • • • • • • • • • • • • • • • • • •		9		· · · · •	· · · · · · · · ·		
026-050		0	0	ľ	5	Э	4	5
051-07	1 D	0	4	2	× 4		\$	88 6 (
076-100) ()	l	5	Э	4	5	Ь	7
103-150	1		3 3					
121-200		З	4	5	Ь	7	2	٦
201+250	1	4	5	<u> </u>	7	. 8	- 4	30
251-300) 4	5	Ь	7	B	٩	10	11
301-350	£ \$		7	a		× 40 ×	343	×120

IMPACT MODIFIERS ON DAMAGE

TYPE	MODIFIER	TYPE MODI	FIER
Water	x • 50	Debree, small	• 50
Mud	x • 50	Debree, medium	• 7 5
Damp Earth	x • 7 5	Branches, light	• 7 5
Şand	x • 50	Branches, dense	• 50
Gravel	x • 7 5	Coniferous	
Dry Earth	1.00	Branches	•50
Spongy Groum	nd	Partial	
Plants	• 50	Parachute	•50

The Ed Powers Story

Ed powers was pushed off the top of a building. As an average human he weighs 175 pounds. He is falling 40 feet to the hard street below. When Ed hits he will take 4d10. Ed attempts a controlled landing. His base percentage of 2D plus his agility of 12 gives him a 32% of success. Added to this his Martial arts ability {+1% per skill level} gives him a 34% chance of taking half damage. The player rolls a 77 and Ed splats into the He decides to better his street below. martial arts in the near future.

Radiation

In cases of radiation exposure multiply the intensity of the radiation by the time spent in the area.

IN HOT AREA ML DL-D5 Minutes .DL	Half accumulation
RADS / HOUR HIT POINT ACCUMULATED DAMAGE PER HOUR	CONSTITUTION STRENGTH REDUCTION REDUCTION PER HOUR PER HOUR
0-100 0	0 0
101+150 0	g4x+21 0
151-200 d4x.25	d4x•50 0
201+ 300 d4x+50	34 +3
301 - 400 d4	d4 −1 d4x.25
NB3- 580 db	644 +1
501-1000 dl0	d4 d4
1001-5000 5470	
2000-4000 4dl0	då db

RADS: The intensity of the radiation. DAMAGE: The hit point damage a character suffers per hour while exposed to a radiation source.

CONSTITUTION REDUCTION: The loss of constitution per hour indexed by the amount of exposure in rads.

STRENGTH REDUCTION: The loss of strength per hour after being exposed to radiation.

Symptoms at 500 rads include nausia, vommiting, and high temperature. At higher doses the victim experiences convulsions and death.

REMEMBER

- N 1. Total Radiation Exposure is Accumulated 02 Every hour after exposure the total accumulated radiation drops by 2dLO +3 points. This is the characters ability
- to fight off damage from the exposure. D3 At higher levels of exposure a character begins to take constitution and strength damage per hour until the level of exposure drops to safer levels.
- 04 Specialized hospital care adds dlD per hour to the accumulation reduction. Above 500 rads the rate of a characters constitution regeneration stops.

The world Ed and his team were exploring was a total ruin. Blasted buildings and craters surrounded them as far as they could see. As Ed finds a cylindrical artifact he ponders its function and makes a wisdom roll.

Pulling out his solar rechargable partical counter, Ed scanns the object and discovers it is radiating 2000 rads.

In the two minutes Ed has examined the object he has taken radiation exposure. Multipling .Ob x 2000 gives Ed's total accumulation of 120 points.

Ed runs like hell.

Starvation

To survive, a character must consume a determined amount of food and water.

In situations where intake is low or non-existant, a character begins to burn food and water reserves. When reserves reach 0 the character begins to take damage from starvation and dehydration.

RESERVES

WATER POINTS Constituton + 20 points for a normal individual. Add one point for every 5 pounds overweight.

FOOD POINTS Constitution +20 points for a normal individual. Add one point for every 10 pounds overweight.

POINTS NEEDED FOR DAILY SURVIVAL ACTIVITY FOOD POINTS WATER POINTS

STRENUOUS	28	160	2 Gallons
HIGH ACTIVITY	25	7 50	l.5 Gal.
NORMAL ACTIVITY	- 20	08	l Gal.
LOW ACTIVITY	18	40	•50 Gal•
NO ACTIVITY	16 16	20	l Quart

WATER LOSS - FOOD LOSS

D1 Reduce a characters food and water reserves dL points whenever daily requirements are not met.

D2 At water reserve 0 the character begins to take damage in the form of one point of constitution and d4 hit points.

D3 At food reserve D the character begins to take d4 hit points of damage per day.

04 Constitution and hit points do not regenerate during periods of water and food depravation.

D5 The restoration of food and water restarts a characters normal regenerative abilities.

Ob Hotter climates accelerate this loss.

07 Reserves are replenished by over-supply of food and water requirements.

CLIMATE	DEGREES	NULTIPLY	MULTIPLY	
TYPE	TEMPERATURE	CON FOZZ	HIT POINT	F022

нот	85-95	×1.00	×1.00
VERY HOT	96-105	×l.50	×1.50
BLISTERING	JJO-752	x2.00	x2.00
BURNING	- J, 2 5 +	×3.00	x3.U0

EFFECTS OF DEHYDRATION-STARVATION

At 25% of Con Loss Nausia, Headache At 50% of Con Loss Giddiness, Hallucinations At 75% of Con Loss Failing Strength At 98% of Con Loss 75% Unconsciousness

See Appendix for Food Values

Strength Related Damage

Index the strength of the attacker by action to find damage to the victim.

Complete suprise by the attacker gives full damage with no modifiers. Non-surprise and face to face situations allow the victim to dodge blows.

STRENGTH	PUNCH OR KICK	ØBJECT LIGHT	OBJECT MEDIUM	OBJECT HEAVY
0-05	d6x.25	d6x.50	dЬ	59P
86-10	dbx.50	ti b	Ed b	3d5
TT-50	dЬ	5 9 P	ЗdЬ	4dL
21-39	204	3d6	Hd4	Sda
31-40	ЗdЬ	4dL	5db	ЬdЬ
#1-50	446	5.db	- 5 05	****
51-60	Sdb	ЬdЬ	7d6	8dL
\$3+70	6dis	746	5db	Title .
71-80	7dL	8dL	ЯdЬ	lOdb
A1.+90	8 61 6	9di	1041	1146
91 - 100	9dL	lode	lldL	159P


EXAMPLES OBJECT LIGHT Broom Handle, Small Stone OBJECT MEDIUM Baseball Bat, Large Rock OBJECT HEAVY Tire Iron, Lead Pipe

Strike damage is controllable by the attacker. Attackers can use any strength level under their own to base damage from. This allows a character to "pull a punch." lessen damage and not kill a victim.

The Ed Powers Story

THE TEMPLE ON ALTERNATE -1

Furt the barbarian with a strength of 25 decides to punch Ed Powers who has just committed sacrilege by belching in his temple. With his massive strength, Furt, can punch for 2db points of damage. Furt decides to lessen his punch to a rating of 5 and teach Ed a lesson of only one point maximum.



Toxins

Toxins and Poisons are any material, ingested, inhailed, or contacted that does 3 possible types of damage.

DAMAGE

- A Caustic to Tissues Does d4 points of damage per level of toxing per hour until neutralized. Reduces Hit Points
- B Neural Toxins Any substances that slow or destroy nervous function Reduces Constitution
- C Hemo Toxins Any toxins that impare or damage the blood transport system. Reduces Constitution

Each poison has an assigned or a variable toxic level. This level is the damage to Hit Points or Constitution per hour, taken by the victim, until he or she passes the critical phase of the poisoning.

TOXIN RATING

CON OR HIT POINT REDUCTION PER HOUR

נס	d4 x.25	06	_dь + "]	Ŀ
02	d4 x•50	07	dL + a	2
03	dų	08	d6 + 3	3 1
04	d4 + 1	09	d6 + 1	4
05	dĿ	70	d6 + 6	2

Poison Antidotes for the specific type of poison reduce the loss of Constitution and Hit Points by d4 points per hour.

Antidotes for the wrong type of poisoning have no effect. Each antidote attempt takes one hour to prove successful or unsuccessful.

REMEMBER

OL Roll damage once per hour until the toxin passes it's critical phase.

D2 Antidotes only effect specific level / types of poisoning. The wrong antidotes have no effect.

03 It takes one hour per test of antidote.

TYPES OF POISONS

ANIMAL POISONS Rating DL-OB Critical 4db hrs. EFFECT Any a b c d e g h m Including snakes, stings, and toxic bites

PLANT POISONS Rating D1-10 Critical 4d6 hrs. EFFECT Any a b c d e f g h i j Mostly ingested plant toxins

MISCELLANEOUS PESTICIDES Rating D1-OL Critical 3d4 hrs. EFFECT B g h Damages respiration

RODENTICIDES Critical 3då hrs. Rating Ol-OL EFFECT B gј Damages heart NITROGEN COMPOUNDS Rating D1-D8 EFFECT C Critical 3db hrs. a b l m k Damages blood HALOGENATED HYDROCARBONS Critical d4 +1 hrs. Rating Ol-10 EFFECTC abcdeghi Damages heart ALCOHOLS AND GLYCOLS RATING 01-04 Critical 3d4 hrs. EFFECT B abcdgh Impairs respiration * Ethyl Grain alcohol reduces wizdom. dexterity, and agility one point per half hour per O2 oz drink. ESTERS, ALDEHYDES, KEYTONES AND ETHERS Rating Ol-10 Critical 2d4 hrs. Effect A bckglm Damage to tissues HYDROCARBONS Critical 3db hrs. Rating Ol-O8 EFFECT A abcfgm Damage to tissues CORROSIVES Rating D1-10 EFFECT A Critical 3db hrs. C M Damage to tissues METALLIC POISONS Rating D1-10 Critical 3d6 hrs a b e h j m EFFECT C Damage to circulatory system CYANIDES, SULFIDES Rating Ol-10 Critical 2d6 hrs. EFFECT B abcehk Damage to central nervous system FOOD POISONING BACTERIAL Rating 01-04 Critical 2d4 hrs. EFFECT B abcdf Impairs respiration FOOD POISONING BOTULISM Rating d4 +4 Critical 4d4 hrs. EFFECT B abchj Impairs central nervous system ANESTHETICS Rating Ol-OL Critical 4d6 hrs. EFFECT B aejg Impairs respiration DEPRESSANTS Rating Ol-O8 Critical 4d6 hrs. EFFECT B agi Impairs respiration

Toxin Effects

EFFECTS

- Nausia i Coma а j Muscle Tightness k Confusion l Dizziness b Headache Vomiting с Cramps d e Tremors m Pain f Diarrhea n Fatigue g Respitory o Visual Impairment Difficulty
- h Convulsions

Exposure

Exposure to extremes of temperature will cause damage if adequate protection is not available.

PROTECTION

BUFF	This is ab			tion
MINIMAL	against te This is th	e lighte	st or lea	st
LIGHT	amount of This is no minimum fo	rmal lig	ht summer	e. wear, and
MEDIUM	This is not weather.			or cooler
HEAVY	Winter provide the second seco		for colde	r climates
ARCTIC	Special co survival in	ld prote		
ENVIRO- VAC	High-Tec pr atmosphere:	rotectio	n for host	ile
			149 -124	0 +25
BUFF MINIMAL LIGHT MEDIUM HEAVY ARCTIC VAC	4d6 3 3d6 7 2d6 46	db dbx sx•50 n	6 d6 d 6 d6x.50 .50 n/e /e n/e /e n/e	n/e n/e n/e
	OM HOT CLI OF EXPOSURE +100 +125			+176 +200
BUFF MINIMUM LIGHT MEDIUM	dLx.50 n/e n/e n/e	dL dLx.50 n/e n/e	d6 a d6x.50	2dь 2dь dь х•50

Vehicle Impact

UNPROTECTED LIFE

Index the MPH speed of the vehicle, generate the damage and multiply it by 2. A controlled impact modifier can be used with the same procedure as a controlled fall. No modifiers or controlled impact is allowed in cases of suprise.

VEHICLE MP	HIT POINT H DAMAGE	CHANCE BREAKAGE	BONES BROKEN
0-025	1d10	10%	d 4 x • 50
026-036	2d20	Rex .	
037-050	3d10	40%	dL
2151+1275			
076-100	5d].0	98%	2dF
	2×5410		
201-300	3x5dl0	992	4dL
	4x5d10		

For damage to passengers involved in vehicle collisions, index the MPH speed for the damage.

DAMAGE TO PASSENGERS IN VEHICLES TYPE MULTIPLIER

Compact Fragile	x2.00
Midsized Fragile	x1.50
Fullsized Fragile	x0.75
Compact Semi-Tough	x1.50
Midsized Semi-Tough	x1.25
Fullsized Semi-Tough	x1.00
Compact Tough	×1.00
Midsized Tough	×0.75
Fullsized Tough	×0.50
RESTRAINT MODIFIERS	
VICTIM IN REAR SEAT	MULTIPLIER
Unrestrained	×1.00
Lap Belt	×0.75
Shoulder Belt	×0.50
Impact Device	×0.25

VICTIM IN FRONT SEAT	MULTIPLIER
Unrestrained	x1.25
Lap Belt	×1.00
Shoulder Belt	x0.75
Impact Device	x0.50

*Bones broken are located by using the detailed body tables.

Disease

This set of tables deals with infection, the pathalogical effect of characters exposed to alien viral and bacterial life.

BIOLOGICAL COMPATABILITY

The majority of viral and bacterial agents will be so physiologically different as to have no effect on humans exposed.

ROLL A DIDD INDEX COMPATABILITY BY ORIGIN

ALIEN WORLD	ALTERNATE World	EFFECTS OF INFECTION
01-97	01-10	No Infection, Bio-Incompatable
9 8-99 00	11-97 98-00	Goto Severity Table Goto Severity Table add a +20% Modifier

SEQUENCE OF INFECTION

- Dl Roll severity of infection on a dlDD2 Roll incubation of infection
- dlO on TIME D3 Roll length of symptoms
- and type dl0 on TIME D4 If CRITICAL phase, roll the
- starting time after symptoms appear dL on TIME
- D5 Roll length of CRITICAL phase db on TIME Db Roll recovery time
- dlD on TIME

SEVERITY

		2111610112			CUTITCAE		
		AB	CD	Ε	7.	F	
01-25	Light Infection	d 4	no	no	no	no	
26 - 50	Medium Infection	d 4	d 4	no	no	no	
51-75	Heavy Infection	d 4	d 4	d 4	03%	no	
76-95	Serious Infection	d 4	d 4	d 4	50%	no	
96-98	Critical Infection	d 4	d 4	d 4	85%	any	
99-00	Terminal Infection	d 4	d 4	d 4	98%	d 4	

SYMPTOMS CRITICAL

The CRITICAL percent is the chance an infection will go to a critical phase where death could occur. Roll the number of symptoms as indicated and randomize the type from the symptoms tables.

TIME IN DAYS AND HOURS

ΓC	dЪ	+04 Hrs•	06	03	Days	+5q70	Hrs.
35	dЬ	+OL Hrs.	07	04	Days	+5q]O	Hrs.
ЗЗ	dЬ	+lO Hrs.	08	05	Days	+5q70	Hrs.
34	נס	Day +2dl0 Hrs∙	09	06	Days	+5q10	Hrs.
כ כ	20	Days +2dl0 Hrs.	J D	JO	Days	+5q7D	Hrs.

TABLE B TABLE A ROLL A d2D ROLL A d20 Ol No Symptom No Symptom 01 02 Awful Feeling D2 Mild Gastritus D3 Loss of Balance 03 Dizziness 04 Sweating 04 Fever +d4 degrees 05 Itching Hypersensitivity 05 Nosebleeds Blocked Sinus 06 пь Loss of Appetite 07 Hiccups N7 Skin Redness / Flush D8 Mild Stomach Cramps D9 08 Drowsiness Insomnia 09 10 Depression 10 Sore Throat LL Shakes L2 Mild Rash L3 Irritation Muscle Stiffness 11 12 Light Sensivitity Increased Thirst 13 14 Watering Eyes 14 Weakness 15 Aches 15 Abnormal Feeling 16 Migraine Headache Red Eyes lЬ Sound Sensivitity 17 Headache 17 18 Shortness of Breath 18 Tingling 19 Increased Appetite 19 Numbness 20 Fainting 20 Irritability TABLE D TABLE C ROLL A dlD ROLL A dl0 Ol Lung Congestion O2 Swelling in Joints O3 Fever +db degrees Ol Vomiting D2 Boils 03 Diarrhea 04Bleeding, Eyes, Ears04Ulserations05Extremity Numbness05Convulsions06Internal Swelling06Hairloss07Blurred Vision07Mental Lapse Oð Intense Muscle (ramps Oð Tremors 09 Lack of Coordination 09 Choaking 10 Incapacitating Cramps 10 Dehydration TABLE E TABLE F ROLL A dlD ROLL A dlD Ol Open Sores Ol Kidney Failure 02 Coma 02 Loss of Hearing 03 Loss of Sight 04 Paralization D3 Liver Failure D4ParalizationD4Heart FailureD5High Fever +d10 deg. D5Mental ProblemsD6HallucinationsD6Digestive Failure 07 Muscle Breakdown Glandular Failure 07 D& Major Weight LossD& BloodclottingD9 Internal BleedingD9 Lieukemia10 Lung Collapse10 Hemophilia 09 Internal Bleeding 10 Lung Collapse CRITICAL ILLNESS Roll a d20 for every hour of the CRITICAL PHASE

D1 Character loses 2d4 Constitution D2-D3 Character loses d4 Constitution D4-Db Character loses d4x.5D Constitution D7-DA Character loses 1 Constitution Pt. D9-12 Character is Stable 13-14 Character gains 1 Constitution Pt. 15-17 Character gains 2 Constitution Pt. 18-19 Character gains d4 +2 Con. 20 Infection Breaks, Begin recovery.

Constitution does not regenerate over the characters origional score. It cannot be accumulated.

TRANSMISSION

01	Animal Vector	01-03	Virus
02	Insect Vector		Bacteria
03	Airborne	09	Multicell
04	Waterborne		organism
05	Contact with Victom	70	Parasite
٥L	Plant Vector		
07	Food		

INFECTING AGENT

- 08 Contact with Infected Material
- 09 Roll a dð for 2 different transmitters
- of the infecting agent.
- Roll a då for 3 different transmitters **1**. **П** of the infecting agent.

CHANCE OF TRANSMISSION

Roll a dLDD for a percent chance of the agent infecting the victim who contacts it. This percentage becomes the future percentage of a member of that race contracting the infection.

INFECTION WEAKNESSES

Treatment with the proper drug or procedure can reduce the loss of constitution in the CRITICAL phase. Successful treatment reduces the loss of constitution by d4 every two hours of treatment.

	ТҮРЕ	
01	Sulfonamides +	(sulfa drugs}
02	Penicillin -	<pre>(penicillium family drugs)</pre>
03	Streptomyces -	{tetracycline, broad
		spectrum antibotics}
04	Antibiotic Spec	cific
05	Chemical Compou	unds
06	Changes in Body	/ Chemestry

The ruined world at Alternate -5.7 was a combination of Medieval architecture and modern technlogy. As Ed and his team progresed across the continent they became increasingly aware the world lacked its human inhabitants. The third week out two of the team begar to complain of dizziness. In four hours they were feverish and vomiting.

Fearing the worst, they pitched camp and waited. In four hours the entire team was sick.

As Ed lay in his tent with a 102 degree fever he wondered why the team's doctor fell off that cliff and into that river a week before. Failing a Wisdom roll, Ed finds an old bottle of Penicillin tablets in his pack. He swallows the last & tablets as he faints.

Two days later Ed comes painfully awake and realizes he's still alive. He shouts to the rest of the group, but is answered with the sound of the wind. Only Ed is alive

DESEASE 107	INCUBATION 6.5 Days
ZMOTOMS	SYMPTOM START 07 Hrs
Dizzines	CRITICAL START 05 Hrs
Vomiting	CRITICAL PHASE 51 Hrs
Fever	CRITICAL EFFECT
VECTOR	Lung Collapse
Insect	WEAKNESS Penecillium

STATISTIC REDUCTIONS FROM MEDICAL PROBLEMS

temporary or continuing are These modifications on a characters statistics when effected by health or damage problems.

TYPE STR DEX AGL WIZ ACC DOD THR {MINOR}

N#122 1#		- 7	-1	-l	******		
Drowsiness		-1.					
HICCUPS	*******		********	~~~~~~		*******	
Watery Eyes							
Cramps Shakes	-1	∞∞ * ∞∞∞ 5-	-1.	~~~~~~	-2	-1	
STAKES	 						
Migraine	-2		- l	~~~~~~	······ E –	-l	-2
Instanie						w.Żwa	
Cough Light	- L	*****		******	-l	•••••	-1
Cough Heavy		*******			×.	*******	
Weakness		*********	-1		******	- L	-2
Dizziness							
·····				•••••	*********		
SERIOUS	STR	DEX	AGL	WIZ	ACC	DOD	THR
Cramps	- 2	-3	- 4		-3	- 4	- 4
Vomiting	**	-3	-3		. - 5		×+4
Fever	-2	- J	-l	- l	-l	-2	- 4
Slurred Visi							
Numbness	- 4	-ь	<u>-3</u>		-1	- 4	-6
Snezze		**					
	_	-	-		-	-	•
Pain Light	-1	- <u>1</u>	-2		-1	-2	-1
Pain Heevy		∴ *¢ ⊘					
Pain				-	-		- 9
Blinding	-L 	 	-6	-2	-7 ****	-8	
Stun Light					- 5	-7	-6
Stun Medium	- 5	- 5	-7 *****	-3			
Stun Heavy	*****					*********	
MUSCLES		STR	DEX	AGL	HEA	LING	
Sprain		- 4	-2	-5		weeks	
Torn Liga	mont	- 8	-4	-9	dL	+2 we	
Torn Muse		- 9	- 4 - 6	- 9		month	
TOPH HUSC	-16	I		· 1	44		
BONES		STR	DEX	AGL	HEA	LING	
Bruised		-1	-l	-1		month	IS
Fractured	J	Li	-6	-8		2 wee	
Compound	-	•		0			
fracture		- 8	-9	- 9	d 4 4	-2 mor	ths
ructure	-	5	,	•			

Damaged bones and muscles effect only the specific area they are located in. Some statistics may not be effected due to their specific location. Use logic and discretion when utilizing these modifiers.

Healing

Hit points are regenerated at a rate of d4+1 points per every 48 hours or two days. Constitution regenerates at a faster rate of d4 every 12 hours. In cases of strangulation a +d4 bonus is added immediately on rescue. All regeneration stops during periods of Poisoning, Radiation Exposure, and Critical Tilness.

WeaponsFire

Weapons Fire Resolution

REMEMBER

Total modifiers you are using. 01

This will give you a + or - modifier. Add this modifier to your accuracy. **N**2 This is the number you must roll under on a d20 to hit. If the number rolled is below half the number needed to hit the target, the player has the choice of

The Ed Powers Story

where he puts the shot.

A savage has attacked an IDET group. Ed Powers has just returned from a scouting expedition and sees the situation. The savage charges towards Ed with a knife. 4D feet away. Ed has three actions before his attacker can cover the distance and bring the knife to use.

MODIFIERS	Size Speed Weapon + Scope	-1 -1 +2
	Total	0

There is no modifier on Ed's accuracy of 12. Ed needs an ll or below to hit the advancing target. He fires twice.


A 7 is rolled for the first shot and will hit a random area in the chest.

4 is rolled for the second shot and Ed 4 puts it in the heart as planned.

BREAKDOWN FOR A SINGLE SHOT

0	נס	02	03	04	05	06	07	08	09	10
\bigotimes	XX			H	AL	1//	$\overline{//}$	\prod]][[ML
ך 1	75	13	ጔ 4	15	16	17	18	19	20	
\square								-		

MISS RANDOM HIT IN AREA AIMED AT {randomize from detail body areas} HIT IN SPECIFIC AREA AIMED AT



AUTOMATIC WEAPONS FIRE NUMBER OF SHOTS ON TARGET

Roll a dlOO and index the result by the number of shots fired.

04 05-06 07-08 09-10 11-12 13-15 16-20

9700	- · ·						
01-05	01 1	ርፓ	נס	01	01	01	01
05+10	#1	81	01	65	52	82	
11-15	01	0Ն	01	20	02	03	03
34+#D	24	01	63	03	- D3	12 A	
21-25	01	נס	50	03	03	04	05
24-30	01	50	50	D ¥	Ø4	05	
31-35	01		50	04	04	05	06
36+40	81	o de	. dz	64	CS .	Cia	
41-45	01	50	03	05	06	06	07
****50	0.04	o 82	o da	05		÷ 17	
51-55	50	03	03	05	06	07	60
5 6-6 0	50	63	× 6 9	01 4	97	08	0a
61-65	50	03	04	OL	07	08	09
1.th +70	02	87	. 3 4	. D	12 4	×14	
71-75	02	03	05	07	08	09	10
26-60	03	. 6 4	os			<u></u>	
81-85	03	04	05	07	09	10	15
84 + 10	og.		or and a second	<u>o</u> a	~ ```	×,	
91-95	03	04	06	08	10	15	13
76+08	03	×04	CH.	07	××××		

For bursts of over 2D shots, roll a second or third time on the highest or nearest multiple.

MODIFIERS			
RANGE		SIZE	
POINT BLANK	+25	VERY SMALL	-10
VERY SHORT	+1.5	SMALL	0
SHORT	+10	MEDIUM	+05
MEDIUM	+05	LARGE	+10
LONG	0	VERY LARGE	+15
VERY LONG	-10	GIGANTIC	+20

EXAMPLE.

Firing at a charging tyranasaurus, Ed Powers dumps a fourty round clip. Rana

Kange	
SHORT	+10
Size	
VERY LARGE	+1.5
TOTAL	+25

A dlOO is rolled and the result is modified by +25 for the first part of the two part check. A second dl00 roll is made for the last half of the burst. Ed hits with 22 shots.

40 ROUND BU	RST		
dlOD Roll	+25	Number	of Hits
40	Ь 5%	9	
80	100%	73	
	TOTAL	25	
OPTIONAL RECOIL AND	D TARGET	SPREAD	
NO RECOIL	CLOS	E SPREAD	-05
LIGHT RECOIL -05	MEDI	UM SPREAI) -10
HEAVY RECOIL -10	WIDE	SPREAD	-15

WIDE SPREAD

Armor

Armor is any material which forms a physical barrier for the protection of a person or object.

In FRINGEWORTHY, armor reduces the penetration and damage from projectile and physical attacks.

Index the defenders type of armor by the attackers type of damage for a damage reducing number.

DAMAGE TYPE

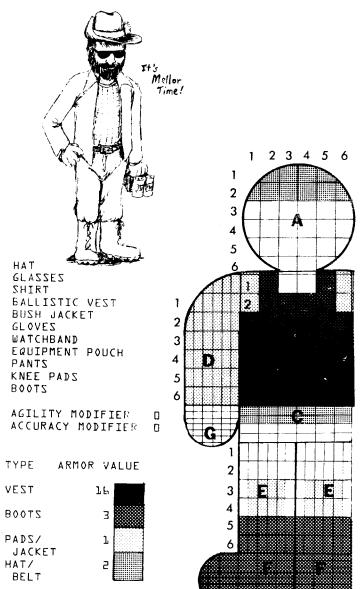
EN	Energyı	Blast	PU	Puncture
BI	Bite		BL	Blade
CL	Claw		FA	Firearms

-AGL Is the characters loss of agility because of the bulk of the armor worn. -ACC Is the characters loss of accuracy during stress or high movement situations.

ARMOR Type	EN	BI	CL	PU	BL	FA	- AGL	-ACC
BARE SKIN FABRIC HEAVY FABRIC PADDED FABRIC	0 2 2	0 16 2 17	0 2 3	0 1 2	0 44 2 8	0 13 0 3	0 8 0 0	0 19 0
LEATHER HEAVY HEAVY HARD LEATHER	3 *** 5	З З 7	5 7 9	3 ••••	3 19 19 19	1 2 3	0 10 0	0 2
THIN PLASTIC PLASTIC CHAIN PLASTIC PLATE CARB FILAMENT	5 7 9	4 5 8 10	5 12	4	5 8 16 12	1 1 4	0 -1	
LIGHT METAL METAL CHAIN METAL PLATE	12 14 16	34 15 18	16 18 20	10 12 36	124 16 128	2 2 6	+3 - 2 +3	+1 -2
BALLISTIC CLOTH PLASTIC	7 12	8 355	17 17]. 4 1. le	10 15	57 JP	0 +1	0
LIGHT VAC MEDIUM VAC HEAVY VAC	14 18 18	50 79	18 20 24	50 79 72	10 15 18	20 25 0E	-2 -6	-1 +2 -4
NATURAL ARMOR LIGHT HIDE HEAVY HIDE	B B	а	2 5	а З	з Е	l L	B	-l
BONE STONEY HI⊅E CHITIN	19 5 19	е Э 2	7 5 3	91 7 55	\$ 4 3	3. 1 3.	+1 0 +1	-1 -1
FUR LAYER DENSE FUR	3 6	2 4	3 S	l Z	2	1 2	0 +1	D
SOFTWOOD HARDWOOD	ц Б	ь đ	8 10	5	7 9	2	-1.	-1

On your equipment sheet is a body breakdown for a characters armor.

This is an example of ARMOR mapping on your character sheet. Armor stops damage upto the armor value per single type of attack.



The Ed Powers Story

Ed is scouting an alternate with an 1850's technology level and moderately hostile natives.

A concealed savage with a flintlock takes aim at Ed and easily puts a round into his back.

Unfortunately for the native, Ed has been wearing a BALLISTIC PLASTIC vest. The ball imparts 15 points of damage into the vest. The unsuspecting Ed is thrown foreward by the impact. He is only brused as the vest stopped te entire 15 points.

Ed stands up and brushes himself off.

The savage makes a quick decision to remove himself from the area and not bother the newcomers in the territory.

Weapons Fire

There are four main modifiers to take into account when firing a weapon at a target.

- SIZE / SPEED **N**1.
- D2 RANGE OF TARGET
- D3 ATTACKER / DEFENDER MOVEMENT D4 EQUIPMENT BONUSES AND ADVERSE
 - SITUATIONS MODIFIERS

Each of these factors generate a modifier that effects the players ability to hit a target.

Each of the modifiers is combined to create a final accuracy modifier that may raise or lower a players ability to hit.

These modifiers can be used for any weapons including:

- 01 Bows
- D2 Thrown and Grenade Weapons
- 03 Firearms
- 04 Hand Held Edged Weapons

1

SIZE	EXAMPLES				
CODE	TYPE		AMPLE		
MZV	Very Small				a rat
AMZ	Small				zed dog.
MED	Medium		n siz		
	Large				a horse
	-		ephar		
GIA	Gigantic	Wh	ale S	ized	i
SPEED	EXAMPLES				
CODE	TYPE		AMPLE		
VSL	Very Slow				action
ZL0					action
ME⊅	Medium	5	feet	per	action
FST	Fast				action
VFS	Very Fast	20	feet	per	action
LFS	Lightning				
	Fast	40	feet	per	action

SPEED	MZV	AMZ	MED	LAR	XLA	GIA
VSL	- J	۵	+1.	+2	+3	+4
SLO	-2	-1	g	*3	+2	
MED	-3	-2	-1	0	+1	+5
	÷#	-3	-2	- 1	8	
VFS	- 5	- 4	-3	-2	-l	۵
LFS	····		**	+3	- # 2	

2

Each weapon has a modifier for range from the target. This differs for each weapon. These modifiers are the weapons inherant accuracy.

REVOLVER	Percussion	"Colt Armsy"
ROF D1	ΑΜΟ ΟΣ	PB VS SH ME LO VL
ROL D	CYC n/a	*] *2 *1 0 ** *\$
САР ОЬ	WTE 3.0	y 3 2 1.50.25
CIR LALO	MIZ 10%c	SPC fj IG{g} PD{c4}

RANGE EXAMPLES EXAMPLE CODE TYPE Under 5 feet in distance PB Point Blank Ob - 25 feet from target 26 - 100 feet from target VS Very Short SH Short 101 - 500 feet from target ME Medium 501 -1000 feet from target L0 Long VL Very Long 1000+ feet from target

3

Index attacker and defenders movement rates for the movement modifier.

ΤY	PE	TYPE	
A	Still, Aiming	F Running	
В	Slow Walk	G Dodgeing	
С	Walk	H Wild Dodge	
D	Fast Walk	I Evasion	
Ε	Slow Runa Jog	J Roll _n Tumble	2

ATTACKER DEFENDER

	A	В	C	D	Ε	F	G	н	I	J
A	+3	+2	+l	۵	-1	-2	- 3	- 4	- 5	-6
8	+2	*4	0		**	+3	+4	*5	≥++ ∔ ⊗	
C	+l	۵	- ጌ	-2	-3	- 4	- 5	-6	-7	-8
•	ß	3 S	+2	+3	+4	-5	-1	+7	- ð	
E	-l	-2	- 3	- 4	- 5	-6	-7	- 8	- 9	-10
ŧ	+2	-3	-4	-5	-4	-7	-8	+4,	-10	
G	- 3	- 4	-5	-ь	-7	- 8	- 9	-10 ·	-11	-15
#	-8	-18	-12	-3.4	-16	-18	-20	-22	-24	-24
I	-10	-15	-14	-16	-18	-20	-55	-24 .	-26	-28
	***	+14	+ 1 6	-14	•20	-22	+24	-26	-28	*38

Attempting to dodge wildly, you have a chance of falling. Roll a dlD each action you spend dodging.

01-07 No effect or regain balance OB-09 Stumbles roll again next action with a modifier of +2 10 Fall, spend d4 actions recovering.

Å

OPTICAL SIGHTING DEVIC			_		
	ACCURACY	USE			
TYPE	MODIFIER	0 N	WΕΛ	APOI	N
Optical Scope	+2	н	R	-	-
Electronic Scope	+4 *	-	R	-	M
Still Stand, Bipod	+2	-	R		M
Laser Sight	+6 *	Н	R	2	
Quick Point Sight	+].	н	R		-
Nightsight	+1 *	Н	R	Ζ	-
	Rifle / Ass	ult	Ri	fle	
S = Shotgun M ₁ = S	Sub-Machine	Gur	n /		
	1achine Gun				
 These devices r 		echi	argi	ed (after
travel through the Fr	inge Paths.				

•

ACCURACY MODIFIERS These modifiers are optional for movement and firing through adverse situations where the standard accuracy modifier is not sufficent for realism.
TERRAINE Grass: High (Craps) Hills -2
Hills, Low -2
Mountainous -3 Rocky +3
Sandy -1 Swamp -2 Swamp Bense
Trees, Wide Spaced -1 Trees, Light Forest -1 Trees, Heavy Forest -2
Trees, Conferous Forest -3 Tundra D WEATHER
Fogn Medium -4 Fogn Heavy -6
Light, Fecing Bright +3 Light, Silowetted +2 Rain, Light -2
Rain, Heavy +9 Rain, Downpour -6 Smog -2
Snow, Dry -1 Snow, Wet -2
Snow, Heevy – J Snow, Blizzard – L Sunny, Clear –
Sunný Hary Water, Clear {Submerged in} -2 Water, Merky {Submerged in} -4
Water, Running (Submarged in) Wind -1 Wind, High -3
Windblown Sand -4
Windblown Sand, with Eye Protection Gear -2 CITYS Close Buildings -2 Cublications
Dawn / Dusk -3 Falling -4
Falling, Recovering from Ladders -3 Ladders, Rope, Stationary -4
Ladders, Rope, Climbing -2 Ladders, Rope, Decending -2 Moonlight -6
Night *12 Roof, Major Incline -2 Roof, Minor Incline -1
Rubish, Low *7 Rubish, High -4 Steps -2
Steps: Marrow -4 Swimming -3 Water: Waist Deep -1
VEHICLES Fast Moving, Victim Inside -3 Slow Moving, Victim Inside -3
Smooth Road D Rough Road +9

SPECIFIC AREA SHOTS MEDIUM AND LONG RANGE

TARGET	AREA AIMED A	
POSITION	HEAD HAND	CHEST LEG ARM
STANDING STOOPING	-4 -6 -5 -7	-2 -3 -5
CROUCH PRONE	-6 -8 -7 -9	-4 -5 -7 -5 -6 -8
WEAPONS FIRE F		32E
OR HORSE-DRAWN		C D E
WALKING TROTTING	- 1- 0 - E- 5-	-2 -2 -2 -4 -3 -2
CANTER	-3 -5 -	-7 -4 -3
GALLOP RUN	-5 -9 -1	
A = Excell B = Fair H	ent Horsemansk	nip
C = Poor H	orsemanship from Flatbed	Hacon
E = Firing	from Coach	wayon
WINDOW MATERIA		
TYPE		DEFLECTION
GLASS Double stren		-] -3
REINFORCED G PLEXI GLASS	LASS -	- 4 ~ 2
HEAVY PLEXI	GLASS -	- - -
BULLETPROOF BULLETPROOF	GLASS -	-7 -6
WIRE REINFOR Vehicle wind:		- 4 - 2
MOVEMENT MOD	IFIERS	
	FEET PER ACTI	
use the ten accuracy sec	rraine modifi∈ tion∙	ers from the
PHYSICAL COM	BAT MODIFIERS	
DEXTERITY MO	ON PHYSICAL C	IOMBAT
AT = ATTACKE DF = DEFENDE		
INDEX BY HEIG	GHT OF ATTACKE	R / DEFENDER
1 / 2	345	6789
AT DF	07 0	
01 02 02 01 0	+1 +1 +1	06 07 08 09 +2 +2 +2 +3
03 -1 0 0 1- E0	0 0 +1	*1 +1 +2 +2 +1 +1 +2 +2
05 -1 -1	-l 0 0	*1 *1 *1 *2 0 +1 +1 +1
07 -2 -2	-1 -1 -1 -1 -1 -1	0 7 +1 +1 0 0 0 +1
\$ 44 € 5- E- PO	1- 5- 5-	-1 -1 0 0
Attackers and	Defenders he	ights are in feet.

Weapon Information

ROUND Is a single unit of ammunition for a weapon.

Rate of Fire is the number of times a ROF weapon can can fire during an action. This may be a single shot or burst if applicable.

Rate of Load is the time it takes to ROL reload a weapon.

CAP Capacity is the number of rounds a weapon will hold.

CIR Circa is the date of introduction of the weapon.

Ammunition is the type of projectile and AMO its specific damage dice.

Cyclic Rate is the number of rounds an CYC automatic weapon will fire during an action.

This is the weight of the weapon in WΤE pounds.

MIS Misfire is the percent chance of improper function and the table to index the result. Optional detailed Powder and Ignition tables exist at the end of the section.

SPC Specials are the general information and idiosyncracies of weapons. There are seperate tables for weapon types.

Ignition is the method of igniting the IG weapons charge.

Is the type of powder used in the weapon. PD Modern is the short designation for Center Fire / Smokeless Powder weapons.

LOADING SPEEDS FOR WEAPONS LETTER TYPE DISCRIPTION ACTIONS SEC.

A	Box/Clip	Complete Reload	01	02
В	Manual	l step loading	01	02
C	Manual	2 step loading	02	04
D	Manual	∃ step loading	03	06
Ε	Manual	4 step loading	04	08
F	Manual	5 step loading	05	10

barrels multiply the time of The above rates are for single Multiple loading. barrel loading only.



CAP OL WTE 4.0 CIR 1350 MIS 75%a

"Pe	essel	oroc	h"		
PB	ZV	НΖ	ME	L0	٧L
D	-2	~b	-૩.૬	-18	-28
З	3	5	_	• 50	
SPC	abem	ny I	6{a}	PD{	.a}

PISTOL Rof Dl Rol F CAP Dl CIR 1400	Cannonlock AMO BC CYC n/a WTE D3 MIS 25%a	PB VS SH ME LO VL ** ** ** ** *** *********************
ROF DL Rol F	Matchlock AMO C CYC n/a WTE O4 MIS 25%a	PB VS SH ME LO VL → → → → → → → → → → → → → → → → → → →
PISTOL Rof Dl Rol F CAP Dl CIR 1520	Wheellock AMO C CYC n/a WTE D5 MIS 15%b	PB VS SH ME LO VL ** 0 *2 *4 *5 3 3 2 1 .50 .25 SPC cde IG{e} PD{b}
ROF DL ROL F Cap dl	Wheellock AMO C CYC n/a WTE D3 MIS Ъ5%b	"Dag" PB VS SH ME LO VL *2 *3 ⁽¹ *4 *2 *3 2 2 1 1.50.25 SPC cdf IG{e} PD{c3}
		"Kentucky Pistol" PB VS SH ME L0 VL ## #1 0 +1 +4 +4 3 3 2 1 .50 .25 SPC bf IG{f} PD{c4}
ROL F CAP Dl	Flintlock AMO BCLM CYC n/a WTE D4 MIS 20%b	"Blunderbus" PB VS SH ME LO VL +1 +1 0 +1 +12 4 4 3 2 1 .50 SPC bekn IG{f} PD{c2}
PISTOL Rof Dl Rol F CAP Dl CIR 1700	Flintlock AMO C CYC n/a WTE D3 MIS LO%b	"Dueling Pistol" PB VS SH ME LO VL *2 *3 8 *1 *6 2 2 2 1 .50 .25 SPC dfo IG{f} PD{c5}
JOT2I9 R0 707 J 707 J 707 L0 98 CIR J 835	CYC n/a	"Dueling Pistol" PB VS SH ME LO VL *# ** 8 8 2 2 2 1.00 SPC dfo IG{g} PD{c5}
PISTOL ROL J ROL J CAP J CIR JA40	Percussion AMO C CYC n/a WTE •50 MIS 10%c	UV 01 3M H2 ZV 39 04+ 4+ 10 4+ 4+ 4+ 25- 02- 02- 1 5 €
PISTOL Rof Dl Rol D CAP Dl CIR L845	Percussion AMO C CYC n/a WTE 3.5 MIS 10%c	"Horse Pistol" PB VS SH ME L0 VL +2 +2 0 +1 +4 +4 4 4 3 3 2 1 SPC ek IG{g} PD{c3}
ROL D Cap da	CYC n/a	"Pepperbox" PB VS SH ME L0 VL ** *2 0 *6 50 56 2 2 2 1 50 55 SPC gp IG{g} PD{c4}
ROL D	Percussion AMO CD CYC n/a WTE 4.5 MIS LD%c	"Walker Dragoon ⋅44} PB VS SH ME LO VL +3 +2 +3 0 -4 +3 4 4 3 3 2 1 SPC ek IG{g} PD{c4}



				lt .45 M 1911-A1"
REVOLVER Percuss ROF 01 AMO CI		VL ROF 1/2 AM	O FP PB	VS SH ME LO VL
ROL D CYC n/	/a *3 *2 *1 1 * .0 3 3 2 1 •50	-25 CAP DA WT		+2 +2 2 →* +8 4 3 2 2 1
	J%c SPC f IG{g} P⊅{	CIR 1920 MI		fjuz Modern
REVOLVER Percus				by Browning" VS SH ME LO VL
ROF DL AMO CD ROL D CYC n/a	a +3 +2 +2 0 -3	ROLA CY	Cn/a 👯	** *2 ** ** ****
CAP DE WTE 3.0 CIR 1858 MIS 10		-25 CAP OL WT C47 CIR 1925 MI		2 1 50 50 25 ghu Modern
REVOLVER Percus:				lther Ppk"
ROF 1/2 AMO CD ROL D CYC n/o	a a ser a	VL ROF 1./2 AM		VS SH ME LO VL
CAP D5 WTE 2.	5 4 3 2 1.50	-25 CAP 07 WT	El.5 3	3 2 1 1 50 gpu Modern
CIR 1858 MIS 10				
REVOLVER Percus: ROF DL AMO C/I			Uble Action " O DEG PB	•38 Police Special" VS SH ME LO VL
ROL D CYC n/	a *3 *2 *1 0 *4	ROL B CY	Cn/a 🗱	*3 *2 1 *3 *7 3 2 1 1 • 50
CAP D9 WTE 4.1 CIR 1859 MIS 10		•25 САР ОЬ ШТ Ссч} сія 1933 Мі		gw Modern
REVOLVER Percus	sion "Colt Army"			&⊎ •357 Magnum"
ROF DI AMO CD ROL D CYC n/			lo EGH PB 'C n/a 🙀	VS SH ME LO VL
CAP DE WTE 3-1	0 4 3 2 1.50	-25 CAR DL MT	Г Ц.П Ц	43321
CIR 19PO WIZ 10	- - ,			fjw Modern
REVOLVER Percus: ROF 1/2 AMO CD	sion "Starr Self-Cocking PB VS SH ME LO			owning HP-35" VS SH ME LO VL
ROL D CYC n/	a *3 *2 *2 0 *3	ROLA CY	'Cn/a 🗱	*2 *2 (1 +4 +&
CAP OL UTE 3.1 CIR LALL MIS 103				3 3 2 1 50 fju Modern
REVOLVER Cartri	dge "Colt .45 S.A.A."	PISTOL Se		alther P-38"
ROF DL AMO D ROL B CYC n/s		100000 Add 100	10 F PB ′Cn/a 🗱	VS SH ME LO VL
CAP DE WTE 3.	0 4 4 3 2 1	•50 CAP 09 WT	TE 2.5 4	3 3 2 1 50
CIR 1873 MIS 05		(C4) CIR 1938 MI	IZ D1%q ZPC	
REVOLVER Cartri ROF DL AMO D	dge "S & W Schofield" PB VS SH ME LO		emi-Auto "Ma 10 F PB	akarov"{Soviet} VS SH ME LO VL
ROLB CYC n/	a 😽 🛠 🛠 🚺 🕶 🗱	ROLA CY	(Cn/a 🗱	** ** * * * *
CAP DL WTE 2. CIR 1873 MIS DS			TE 1.5 4 IS 01%d SPC	3 3 2 1 50 bfpu Modern
PISTOL Cartri				S&W •44 Magnum"
ROF DL AMO D ROL B CYC n/s	01 3M HZ ZV 89 ©4* 4+ 13 €* 14* a	VL ROFDL AM	10 GHP PB (Cn/a 🗱	VS SH ME LO VL
CAP D2 WTE 5	0 3 2 1.50.50	-25 CAP 06 WT	FE 4+0 5	
CIR 1874 MIS DS			-	
PISTOL Semi-A ROF 1/2 AMO F	PB VS SH ME LO	VL ROF 1/2 AM	10 F PB	ni-Com Special" VS SH ME LO VL
ROLA CYC n/ CAP LO WTE 3.		ROLA CY	(Cn/a ¥¥ 1E2+0 2	** * 2 1 - 50 - 50
CIR LAND MIS DI				bfux Modern
REVOLVER Semi-A				uto-Mag"
ROF 1/2 AMO F ROL B CYC n/	40 B VS SH ME L0 ه ۲۰۰ ۲۰۰ ۲۰۰ ه			VS SH ME LO VL
CAP OL WTE 2.	5 4 4 3 2 1	L CAP 07 W1	TE 4.50 5	4 4 3 2 L
CIN 705 WIZ 07				celuz Modern
PISTOL Semi-A ROF 1/2 AMO F	PB VZ SH ME LO		MO EL-3.GHP PB	eretta M92 Slb" VS SH ME LO VL
ROLA CYC n/	a ** ** ** *** ***	ROLA CY	YCn/a 🙀	•3 •3 •E B •L
CAP D9 WTE 2. CIR 1908 MIS 01				fpvz Modern
		,		

47

MACHINE PI	STOL	"Baretta	M 93R	
R0F 1/3	AMO FL-3GP	PB VS		
ROL A		*3 *3		
CAP 16/30	WTE 3.5	4 3	3 2	l .50
CIR 1979	PXTO SIW	SPC_fjvz	Modern	
PISTOL	Semi-Auto	"Welsh l	Omm"	
ROF 1/2	AMO F2-3GP	PB VS	SH ME	LO VL
ROLA	CYC n∕a	+3 +2	+2 0	+3 +7
CAP 13	WTE 3.0	44		5 } P){d}
CIR 1990				



MUSKET Rof Dl Rol F CAP Dl CIR 1400	Cannonlock AMO BC CYC n/a WTE ll.0 MIS 25%a	"Tanen Berger Buchse" PB VS SH ME LO VL +1 +2 +4 +12 +34 +20 4 3 2 1 0.50 -25 SPC abn IG{ab} PD{a}
ROF D1 Rol F	AMO BC CYC n/a	"Harquebus" PB VZ ZH ME LO VL B Z Z Z Z Z 4 4 3 2 J .50 SPC aden IG{c} PD{b}
ROF DL ROL F CAP DL	Wheellock AMO C CYC n/a WTE 25.0 MIS 15%b	V 01 3M HZ 2V 89 8- 2- E- 5- 4 02• 1 5 E 4 4 4 4 3 2 ⊥ 4 4 4 3 VC cdefn IG{e}
ROF DL	Flintlock AMO CLM CYC n/a WTE 10.0 MIS 20%b	"Brown Bess" PB VS SH ME LO VL +1 B B -1 +5 +4 4 4 3 2 1 •50 SPC gn IG{f} PD{c2}
ROF DL Rol F	Flintlock AMO C CYC n/a WTE L.D MIS 15%b	"Kentucky Rifle" PB VS SH ME LO VL +1 +1 +3 +3 +2 +1 0 3 3 3 2 1 1 SPC g IG{f} PD{c4}
ROF DL Rol F Cap Dl	KET Flintlo AMO C CYC n/a WTE 7.0 MIS 15%b	ck "Harpers Ferry" PB VS SH ME LO VL -1 0 +3 +2 +1 0 5 5 4 3 2 1 SPC g IG{f} PD{c3}
RIFLE ROF DL ROL E CAP DL CIR L835	AMO C CYC n/a	"Hawken Plains Rifle" PB VS SH ME LO VL -1 11 +3 +2 +1 11 5 5 4 3 2 1 SPC gk IG{g} PD{c3}
RIFLE ROF DI ROL B CAP 14 CIR 1866	CYC n∕a WTE ⊾∙D	"Winchester" PB VS SH ME LØ VL -1 0 +3 +1 -1 3 3 2 1 1.50 SPC h IG{h} PD{c4}

ROF DL Rol 8 Cap DL CIR 1874	Cartridge AMO D CYC n/a WTE 12.0 MIS D1%b Cartridge AMO D CYC n/a WTE 6.0 MIS O1%b	"Sharps Big 50" PB VS SH ME LO VL +3 -3 +8 +8 +3 H 7 7 L L 5 4 SPC dl IG{j} PD{c3} "Springfield Trap-Door" PB VS SH ME LO VL +1 H +2 +3 +1 D 5 5 4 4 3 2 SPC j IG{j} PD{c3}
ROF DL ROL A CAP LD	Cartridge AMO Fl-3,H CYC n/a WTE 8,50 MIS Ol%b	"Lee-Enfield" PB VS SH ME LO VL -1 0 *2 *3 *1 8 5 5 4 4 3 2 SPC ijm IG{j} PD{d}
ROF D] Rol B Cap D7	Cartridge AMO H CYC n/a WTE L.O MIS OL%d	"Winchester .30-30" PB VS SH ME LO VL B B +3 +2 B +2 B B 2 L .50 SPC h IG{j} PD{d}
ROF 1/3 Rol A CAP 20	Automatic AMO FL-3 CYC L&a WTE L&.50 MIS DL%d	"Browning BAR" PB VS SH ME LO VL #2 -1 +2 +3 +1 5 5 4 3 +2 1 5 5 4 3 +2 1 SPC dk Modern
RIFLE Rof 1/2 Rol A CAP Da CIR 1936	Semi-Auto AMO F CYC n/a WTE 9.50 MIS OL%d	"Garand M-⊥ US ARMY" PB VZ SH ME L0 VL +₽ 0 2+ 0 5 5 5 4 3 2 1 5 5 4 3 2 1 SPC kmo Modern
RIFLE Rof 1/3 Rol A Cap 30 CIR 1944	Assault AMO FL-3 CYC LGa WTE Ll.50 MIS OL%d	"StG44" {Germany} PB VS SH ME LO VL -1 0 +2 +2 0 +2 5 5 4 3 2 2 SPC dp Modern
RIFLE ROF 1/3 ROL A CAP 30 CIR 1948	Assault AMO FL-3 CYC 2Da WTE 9.0 MIS DL%d	"AK-47" {Soviet} PB VS SH ME LO VL SH BF SH O LO SF B BF SH SPC p Modern
ROL A Cap 20	Assault AMO FL-3 CYC 24a WTE L2.0 MIS OL%d	Ml4-E2"{UZA} PB VZ SH ME L0 VL ## 8 5 4 4 3 2 SPC djpq Modern
ROL A	Assault AMO FL-3 CYC 2Da WTE 9.75 MIS Dl%d	"H&K G3" {Germany} PB VS SH ME LO VL + % 0 *2 *8 0 *2 5 5 4 4 3 2 SPC jpr Modern
CVD 50	Assault AMO Fl-3,H CYC 2Da WTE 9.0 MIS Dl%d	"FN-FAL" {Belgian} PB VS SH ME LO VL +12 8 *2 *2 *2 *2 5 5 4 4 3 2 SPC p Modern
RIFLE KOF Dl KOL A CAP 20 CIR l960	Sniper AMO Fl-3,I- CYC n/a WTE ll.0 MIS Dl%d	"M-21" K PB VS SH ME LO VL -3 +1 +4 +4 5 5 4 4 3 2 SPC psz Modern



1. The second		
RIFLE Rof 1/3 Rol A Cap 20/30 Cir 1962	Assault AMO F1-3,GH CYC 3Da WTE 6.5D MIS D1%d	TAPPE Name of the second secon
	AMO D CYC n/a WTE 2.0	"AR-7 .22" PB VS SH ME LO VL 3 3 2 2 1 .50 \$PC ptz IG{h} PD{d}
RIFLE Rof Dl Rol B CAP Q4 CIR 1965	Hunting AMO FH CYC n/a WTE 9.0 MIS D1%b	Winchester .300 Maghum" PB VS SH ME LO VL H H PB ST H L L 5 5 4 4 SPC ikz Modern
RIFLE Rof Dl Rol B Cap D3 CIR 1968	AMO FHÌJK CYC n/a WTE 10.50	.458 ⊎inchester Magnum" PB VS SH ME L0 VL
RIFLE Rof 1/3 Rol A CAP 30 CIR 1975	Assault AMO O CYC 20 WTE 7-0 MIS 01%d	*AKS-74" {2oviet} PB VZ ZH ME LO VL PB Z ZH AE LO C Z Z Z Z Z Z Z SPC pz Modern
RIFLE ROF 1/2 ROL A CAP 20/30 CIR 1980	Semi-Auto AMO FL-3,GH CYC n/a WTE L.S MIS DL%d	Ruger Mini-14" PB VS SH ME LO VL R R R R R R R R R R R R R SPC pz Modern
RIFLE ROF DJ Rol A CAP DJ CIR J990	Semi-Auto AMO F-N CYC n/a WTE 25.0 MIS 01%d	Weatherbie 5000" PB VS SH ME LO VL SP P P 0 10 P P P 0 7 SPC cdlpuz Modern
RIFLE Rof 1/3 Rol A CAP 40 CIR 1991	Assault AMO 0G2-3 CYC 2Da WTE 10.0 MIS 01%d	AK-90" {Soviet} PB VS 2H ME LO VL C VL 24 25 C V 25 4 3 2 C V 25 4 3 2
ROF 1/3 Rol A	Assault AMO FL-3 CYC D3a WTE L.5 MIS Cl%d	Albal-El" H 0 VL H 0 VL H 2 V C 4 4 3 C 4 4 4 C 4 4
RIFLE Rof 1/3/6 Rol A CAP 30/75 CIR 1989	CYC 40 WTE 5.0	"Wolverine 655" PB VS SH ME LO VL 6 ** ** ** ** 6 5 5 3 3 2 SPC bpsvz Modern
RIFLE Rof 1/3 Rol A CAP 40/80 CIR 1991	Assault AMO FL-3 CYC 40a WTE 7.0	"Welsh L.5mm" PB VS SH ME LO VL ** ** ** *8 *8 L 5 4 3 3 2 SPC bpqsz Modern
RIFLE Rof Dl Rol B Cap D5 CIR 1991	Hunting AMO I CYC n/a WTE 3-0 MIS 01%f	"Sundahl 243" PB VS SH ME LO VL B 3 3 4 SPC cijw Modern



L 4

"Tommy Gun" PB VS SH ME SUB-MACHINE GUN ROF 1/3 Rol A/D AMO F 655 3Y3 CAP 20/50 WTE 11-0 CIR 1928 MIS D1%d SPC kp SUB-MACHINE GUN ROF 1/3 AMO FL-3 CYC 16a WTE 9.0 ROLA SE GAD MIS D1%d CIR 1938 SUB-MACHINE GUN ROF 3 AMO F1-3 CAC 50. ROL A CAP 35 WTE 8-0 MIS DIXd CIR 1943 SUB-MACHINE GUN ROF 3 AMO F ROL A CYC 15a CAP 3D WTE 8-0 CIR 1944 MIS 01%d SUB-MACHINE GUN ROF 1/3 ANO FIRE CYC 20a WTE 9.0 ROL A CAP 25 MIS D1%d CIR 1952 SUB-MACHINE GUN ANO F1-3 ROF 1/3 ROLA CYC 20a CAP 30 WTE 5-5 CIR 1954 MIS 012d SUB-MACHINE GUN ROF 1/3 AMO F. CYC 34a WTE 7.0 ROL A CAP 30 CIR 1960 MIS 012d SUB-MACHINE GUN "Mbl Skorpion"{Czechoslovakia} ROF 1/3 ROL A ANO F CYC 24 CAP 10/20 WTE 3.0 CIR 1961 MIS D1%d SUB-MACHINE GUN ROF 1/3 AMO F CYC 38 ROLA CAP 32 WTE 7.0 CIR 1980 MIS D1%d SUB-MACHINE GUN AMO P ROF 1/3/6 ROL A CYC 40a CAP. 40 WTE 5-5

CIR 1991

MIS OLXF

"MP-36/40" {Germany} LV 01 3H HZ ZV 84 3 SPC px Nodern "PPS" {Soviet} PB VS SH ME LO VL. 23 "MBAL Grease Gun" LV OL 3M HZ ZV BO

3

2

flodern

LQ

2

V

1

SPC kpxy Modern "UZI" {Israeli}

OL 3M HZ ZV BQ VL 1 SPC pxz Nodern

"HEK MP-SA3" PB VS SH ME L0 VL 4 3 3 2 1 1 SPC prx flodern

"Ingram MIDT LA OT AU HS SA BA SPC prxz Modern

PB VS SH ME LO VL 3 3 2 2 1 · 50 SPC px Modern

"Sterling Nkb" {Britian} SH ME LO PB VS VŁ SPC prx Modern

"Welsh SMG 10mm" PB VZ SH ME LO VL

LIGHT MACH ROF 1/3 ROL C CAP 150 CIR 1963	AMO F1-3 CYC 33a WTE 12*0	"Stoner ML3" AV 01 AM HZ ZV BY A 4 3 3 2 2 4 4 3 3 2 2 4 4 3 3 2 2 5 4 4 3 4 4 3 3 2 2 4 4 3 3 2 2 4 4 3 3 2 2 5 4 5 5 5 5 5 5 5 5 5 5 5 5 5 5 5 5 5 5
HEAVY MACH Rôf D5 Rôl D Cap 250 Cir 1960	AMO F1-3 CYC 20a WTE 23.0	"MLD 3D Cal" JV 0J 3M H2 ZV 89 H+ D 42 ZV 89 ZPC abde Modern SPC abde Modern
HEAVY MACH Rof 5 Rol D Cap 250 Cir 1935	АМО FЪ-3 СҮС Ъ&а WTE &4+0	M2 HB 50 Cal" PB VS SH ME LO VL C C C C C C C C C C C C C C C C C C C
	T MACHINE GUN 50 AM& Fl-3 CYC 20Da WTE 30.0 MÍS 01%d	"Mini Gun" PB VS SH ME LO VL G G G G G G G G G G G G G G G G G G G
ROCKET LAU ROF Dl ROL n/a CAP Dl	NCHER AMO Rl CYC n/a WTE 5.0 MIS 03%	"M72A2 LAW" PB VS SH ME LO VL Edlo See Rl Hdlo Burn Backblast
ROCKET LAU ROF DJ ROL n/a CAP D2	R3HON AM R2 AM C2 ON/a WII J6.0 MIS 02%	"Armburst 300" PB VS SH ME LO VL Adlo See R2 d& Backblast
ROCKET LAU ROF Dl ROL n/a CAP D3	RAHON RA RA ER OMA CYC n/a WTE 310 DI&G MIS DIXd	"M47 Øragon" PB VS SH ME LO VL Adlo See R3
ROCKET LAU ROF l ROL n/a CAP D3	NCHER AMO R4 CYC n/a WTE A.D MIS D4%	"M&7 Seeker" PB VS SH ME LO VL GdlD See R4 2dlD Backblast
ROCKET LAU Rof Any Rol F Cap DL	NCHER AMO 6x RS CYC n/a WTE 16.5 MIS 01%	"Canberra Vehicle Pod" PB VS SH ME LO VL ####################################
WIRE GUIDE ROF DL ROL 2xf CAP D4	D MISSILE AMO RL CYC n/a WTE 125.0 MIS 01%	"MISI E4 TOW" PB VS SH ME LO VL B B B B B B B B B B B B B B B B B B B
COMPUTER GI Rof l Rol F Cap dl Cir l990	AMO R7 AMO R7 CYC n/a WTE 17.0 MIS 02%	"Radelt CGM 4b" PB VS SH ME LO VL #4 #2 4dl0 See R7 Backblast 3dl0 burn
ROF 1 Rol F	AMO R& AMO R& CYC n/a WTE 20.0 MIS 01%	"Wenzel LGMA-l" ## #\$ \$# #\$ \$0 ** +4 +6 +8 5dl0 See R8 Backblast 3dl0 burn



SHOTGUN Rof Dl Rol F CAP Dl CIR 1400	Matchlock AMO CLM CYC n/a WTE 20.0 MIS 25%a	SPC K1 IG{ab} PD{a}
SHOTGUN Rof Dl Rol F CAP Dl CIR 1520	Wheellock AMO CLM CYC n/a WTE 2D.0 MIS 25%a	PB VS SH ME LO VL 4 4 3 2 1 .50 5 6 8 9 9 1 6 9 1
SHOTGUN Rof Dl Rol F Cap Dl Cir ll90	Flintlock AMO CLM CYC n/a WTE 10.0 MIS 20%b	PB VS SH ME LO VL +1 B B -1 -5 -8 4 4 3 2 1.50 SPC k IG{f} PG{c4}
SHOTGUN ROF Dl Rol E CAP L CIR LA35	Percussion AMO CLM CYC n/a WTE 7.0 MIS 10%c	PB VS SH ME LO VL +1 0 0 1 -5 -50 4 4 3 2 1 -50 SPC ko IG{g} PD{c4}
SHOTGUN Rof Di Rol E Cap I Cir I870	Pinfire AMO CLM CYC n/a WTE 7.0 MIS 10%c	PB VS SH ME LO VL *** ** ** 4 4 3 2 1.50 SPC kmo IG{i} PDfc4}
SHOTGUN Rof 1/2 Rol Bx2 CAP 2 CIR 1910	Cartridge AMO J-N₁@R CYC n/a WTE Ь∙D MIS Dl%d	Stephens M311R PB VS SH ME LO VL S 5 4 3 3 2 SPC ko Modern
SHOTGUN Rof Dl Rol B Cap 2 Cir 1987	Pump AMO J-N-QR CYC n/a WTE 7.0 MIS 01%d	Custom Ml2 "Hushbuster" PB VS SH ME LO VL *1 B *2 *1 D *4 5 5 4 4 3 2 SPC kno Modern
SHOTGUN Rof 1/2 Rol Bx10 Cap 10 Cir 1991	Semi-Auto AMO J-N-QR CYC n/a WTE LD-D MIS Dl%d	Fringe Custom 10 PB VS SH ME LO VL B 5 4 4 3 SPC kp Modern
SHOTGUN Rof 1/3 Rol A Cap 20 CIR 1980	Assault AMO J-N₁@R CYC LDa WTE LL.D MIS DL%d	Attison Full Auto PB VS SH ME LO VL +1 B ++ +1 H 5 5 4 3 3 2 SPC kq Modern
SHOTGUN Rof 1/3 Rol D Cap 500 Cir 1990	MACHINE AMO J-N¬QR CYC 2Da WTE 21 MIS 04%d	BELTFED "200" PBVS HMELOVL ** BVS HMELOVL ** BVS HME 554432 SPCkg Modern

Projectilės

SHAPE AND DAMAGE OF PROJECTILES

TYI	PE	TYPE	٥F	DICE
A B C D E F	Shaped Special Projectile Rocks {db in larger weapons} Ball {rounded iron or lead} Conical Flat Point Lead JACKETED D1 Tracer {add db in burn} D2 Armor Piercing	d 4 d 4 d 5 d 5	+2	le
I J	D3 Explosive Jacketed Hollow Point Jacketed Soft Point Flechette Dart {drug filed}	d & d & 2 d 4 d 4	+]	
L M	Tagging Round Multiple Ball eac Shot eac Multiple Flechette eac AIR SPACE POINT	h d4 h d4		
V P	D1 Tracer {add d5 in burn} D2 Armor Piercing D3 Explosive Jacketed Flat Point	68 68 68 68	+] +2	
Q R	Shotgun Slug STUN Bullets {see light stun			
IG TY	NITION OF WEAPON CHANCE OF PE WET			PORATE
B C	BURNING STICK 02% HOT WIRE 04% SLOW BURNING MATCH 01%	30% 35% 30%		75% 85% 80% 80%

C	ZFOM BOKNING WALCH	U Tr V	30%	6U%	
D	SLOW BURNING FUSE	05%	45%	80%	
Е	WHEELLOCK	10%	50%	85%	
F	FLINTLOCK	10%	50%	85%	
G	PERCUSSION CAP	20%	58%	95%	
Ĥ	RIM FIRE CARTRIDGE	75%	89%	95%	
Ι	PIN FIRE CARTRIDGE	Ь5%	85%	90%	
J	CENTER FIRE CARTRIGE	85%	95%	99%	
ĸ	CASELESS	95%	98%	99%	
••					

Cartridges Hidi and K are not effected by dampness as long as they are water tight. Percentages given are are for cartridges in less than optimum condition.

	JDER	CHANCE (F BURN	
TYF	25	WEI	T DAMP	TEMPORATE
A B C	SERPENTINE POWDER Corned Black Powi Graded Black Powi Cl Cannon Powder C2 Large Bore We	DER DØ DER R DØ CAPONS	40% 45%	80% 85% 95%
	Fg Type c3 MEDIUM BORE W	-	• • • •	98% 98%
	FFg Type c4 SMALL BORE WE FFFg Type	EAPONS CINCAN		95%
	c5 PRIMING POWDE FFFFG TYPE	07	•	95%
D	MODERN SMOKELESS	20;	2 90%	98%

Misfires

WEAPON MISFIRES

	11201 27-00		
TYPE A 01-80 81-90 91-00	Powder Fizzles Weapon Explodes Go to L Weapon Explodes Go to 2	TYPE D 01-75 76-90 91-98 99	Cartridge Jam Mechanism Jam MechanicalBreak Weapon Explodes Go to L Waapon Explodes Go to 2
ТҮРЕ В 01-40 41-90 91-95 96-00	Hangfire dL +L actions Mechanical Break Weapon Explodes Go to L Weapon Explodes Go to 2	TYPE E 01-50 51-75 76-80 81-90 91-98 99-00	Dud Cap Multi-Barrel Discharge Cap Fragment Jams Weapon MechanicalBreak Weapon Explodes Go to L Weapon Explodes Go to 2
TYPE C D1-50 51-75 76-90 91-97 98-99 00	Dud Cap Clogged Nipple Cap Fragment Jams Weapon Mechanical Break Weapon Explodes Go to L Weapon Explodes Go to 2	TYPE F 01-85 86-98 99 99	Jammed Shell Smashed Shell Weapon Explodes Go to L Weapon Explodes Go to 2
TYPE G 01-80 61-95 96-98 99-00 CRITIC	Dud Round Bullet pops out and requires a G Gun Explodes, Go Gun Explodes, Go AL MISFIRES	unsmith to l	a jams gun a to repair∙
Cl and d4	Victom takes 2dL x.5D fragments t	, from c thet hit	letonating weapon ; random areas at

D2 Victom takes 3db from detonating weapon and d4 fragments that hit random areas at a db +2 penetration.

RECOIL	٥F	WEAPON	STRENGTH NEEDED TO IGNORE RECOIL EFFECTS
Light Modest Sharp Heavy			5 10 13 15

a db of penetration.

If you have a strength less than the stated minimum roll a d2D under your strength value or suffer a -b accuracy modifier in the next combat action.

If your strength is 6 less than the strength requires a second roll is required in the same method as recoil. Failure at this second roll means the character is unbalanced by the firing if not prepared or braced.

An unbalanced character has a 50% reduced by his or her agility value to fall

SPECIALS FOR HANDGUNS A Sensitive to moisture B Rare Rare and Expensive С Weapon of the Rich D Cumbersome, non-concealable F Concealable with effort F Very Concealable G Concidered a "Ladys Gun" н Concidered a "Gamblers Gun" Ι Modest Recoil .1 κ Sharp Recoil Heavy Recoil L May not function if not held correctly Μ Accuracy and damage listed for AMO C only Sold in pairs, a "Brace" of pistols N ٥ Double Action P O Hammer rests on empty chamber for safety Revolver cylinder rotates around shot R required to switch actions barrel. two function, shotgun tables; small bore projectile M S Prone to rust Metal stripper clip used. If clip is lost т rate of load becomes type B. Box magazine in grip. If magazine is lost 11 the weapon becomes CAP DL with rate of load type C. Box magazine in grip. If magazine is lost ν the weapon becomes useless. Accessory "Speed Loader" changes rate of load to A X Built in or accessory silencer Y Only hits by accident Weapons prefered by explorers of the 7 Fringepaths. SPECIALS FOR RIFLES Sensitive to moisture A В Rare Rare and Expensive C D Cumbersome Accesory bandoleer carries flasks with E powder and ball. Changes rate of load to E. Seperate tool required to arm weapon. If F tool is lost the weapon cannot function. Accessory pouch and paper wrapped powder G and ball change rate of load to D. н Lever action Bolt action Т .1 Modest recoil Sharp recoil ĸ Heavy recoil L Currently available as military surplus Μ Accuracy and damage for AMO C only Ν Clip holds cartridges. If clip is lost the 0 weapon cannot function. Box magazine, if lost the weapon becomes Р CAP D1 with a B rate of load. Equipped with bipod ø Accessories are available Equipped with day and night scopes and 2 silencer. Takedown capability barrel and action store Т in stock. Accuracy and damage listed for single U projectiles. Short design can act as SMG {sub-machine ν gun} Built in scope with laser range finder Ш X Folding shoulder stock Full automatic fire only

Z Weapons prefered by Fringe explorers

SPECIALS MACHINE GUNS / SHOTGUNS

- A Belt fed, if no belt weapon can not function.
- B Tripod mount
- C Bipod mount
- D Full auto only

E Can be mounted on vehicles

F Requires 3 man crew

G 500 round belts in boxes, up to 10 boxes

can be connected together.

H If vehicle mounted, mechanically tied to vehicle

- I Electrically operated off Fringepath
- J Equipped with scope
- K See shotgun table
- L Moisture sensative
- M 10% chance of pin missing from cartridge making it useless.
- N Equipped with silencer
- 0 Sharp Recoil
- P Heavy Recoil
- @ Recoilless

Shotgun Information

Projectiles fired from a shotgun range in number from 10 to the thousands. In order to retain playability we have generalized the projectile scattering across the body areas. At point blank and short ranges the damage can be treated in detail with the advanced body tables. At longer ranges the damage is generalized into whole body damage without specific areas.

REMEMBER

- Ol Check range modifiers.
- D2 Index by AMO and Bore-Guage

GUAGES SM = 28-20 LG = 15-10 ME = 19-16 VL = 10 larger

D3 Find maximum listed damage and divide by the d number at the top of the column. If there is no dividing number, use the damage as listed.

RANGE MODIFIERS FOR MULTIPLE PROJECTILES

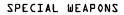
PROJECTILE	RANC	ΞE				
	PB	٧S	ЯL	ME	LO	٧L
L	۵	+ 3	+ 5	+6	- 2	-8
M	0	+4	+6	+7	- 3	- 9
N	0	+2	+4	+6	D	- 8

SHOTGUN DAMAGE

BORE	PROJ	PB d4	V S d 4	дP ZН	ME d 8	L0 _	VL -
\$ N		28	20	12	0A	50	01
ME	L	30	30	18	10	05	50
LG 🛛	۰ L	58	50	32	20	05	85
VL	L	750	150	80	40	10	08
Z 8		05	20	88	82	01	83
ME	M	30	30	10	05	02	01
L6	. n	卸	\$ 8	24	\$₿	₿5	65
VL	M	750	150	50	15	09	04
SH	.	30	30		37	05	502
ME	N	40	40	ፓይ	10	07	03
LG		60	F 6	35	- 22	15	08
VL	N	150	1,50	65	48	25	75

52





M79 GRE	NADE LAUNCHER						
Α	single shot	: 40mm -	shotgun	styled			
grenade	launcher.			-			
SHE	LLS for M79						
TYP	E	DAMAG	5E				
01	High Explosiv	/e 300 p	ots				
02	Stun Bag	Stun	Only				
03	CS Gas	Zee (S - CNDM - BZ	-BX-BX			
-04	Frag Grenade	See F	See Frag Grenades				
	Incendary	Zee W	Jhite Phos	phorus			
06	Flares		e {Parachu White₁ an				

The M79 has the same general accuracy modifier as the Fringe Custom Shotgun.

Green Star shells.

FLAME THROWER {Backpack}

Usable in bursts of 2 actions duration, this weapon dumps LdlD in burn damage on a target within 150 feet. This weapon is empty after six uses.

FLAME THROWER {Disposable} A two shot disposable tube that fires an incendary shell 200 feet. The shell bursts for a blast of 175 and 3d10 burn damage.

MORTER	2
An	81mm morter with a range of 3 miles
	four types of shells.
01	High Explosive 1000 pts
50	CNDM, BZ, BX, BN 110 pts
03	White Phosphorus 370 pts
	+ 10 d 10 burn with fragments
04	Night Star Illuminating
	near daylight for 2 minutes

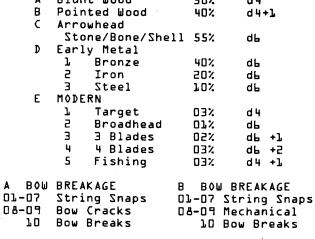
INDIRECT FIRE


01 Imagine a clock face over your target. Roll a dl2 for the direction the shell fall.

02	First Shot	59700	from	the	target	
	Second Shot				target	
	Third Shot	dl00 x∙50	from	the	target	
	Fourth Shot	5 dl0	from	the	target	
	Fifth Shot	3 dlO	from	the	target	
	Sixth Shot	5 qTD	from	the	target	
	Seventh Shot	: dl0	from	the	target	



EARLY Arrow Abc Break	TYPE	PB B	Z V E	5 2 2	ME 2	L Q L	ر VL
ENGLI ARROU ABCı BREAK	DT-5)W PB 3 4 4	VS بلا	HZ EE	ME 2	۲ ۲	VL ا
MODERI Arrow El-5 Break		9 B 01 PB 4	<u>vs</u>	HZ E	ME B	L0 2	۲ VL
ARROW A-C-D		<u>P8</u>	ода Во V2 Ч	W} SH 4	ME •3	L¢ 3	VL L
MODERI Ar row El -5 Break	TYPE	9⊌ PB €∰8	SELF VS	COCKI SH 4	NG} ME B	L Ø HH	VL Z
JAPANI Arrow Any Break	TYPE	0 W PB 80	VS VS	HZ E	ME 2	L0 2	VL
	₹ROW YPE		BREAK Hard			PE OF Magé	
A B C	Blunt Wo Pointed Arrowhea	Wood	t t	30% 40%	d 4 d 4		
D	Stone/E Early Me	one/ tal	/Shell		dĿ		
	2 Irc 3 Ste			40% 20% 10%	ժե ժե ժե		
E	MODERN						





Grenades

In	FRIN	GEWORTHY	gr.enades	have	five
functi	ons				
_		· · · ·			

- OL Signaling O2 Illuminati **D4 Riot Control** 05 Physical Damage
- Illuminating 03 Pyrotecnics

Most grenades have a fuse rate of 2 actions before they begin to function. Grenades can be thrown an average of 100 feet or launched up to 500 feet with a launcher or weapon attachment.

FRAGMENTATION

Fragmentation grenades explode with damage from blast and fragments that travel with penetration equal to the force of the blast, divided by distance from the detonation. Styles {c & d} are typical examples. Average force of blast is 175-250 points of damage.

FRAGMENTS FROM BLAST _____

FRAGMENTS	DIZI	FANCE	IN FE	EET			
	35	30	25	20	15	10	05
LOW YIELD	۵	ľ	d2	d 4	d 4	dЬ	d10
HIGH YIELD	ľ	2b	d 4	dЬ	d 8	d10	597D

SMOKE

Produces a dense cloud of white, blue, black, green, red, violet, or yellow smoke. This cloud reduces accuracy in the general area by dlD. Only one color per style {a} grenade.

ČN⊅M

Produces a cloud of tear and vommit gas that generally incapacatates the victims. See medical reductions. Style {e}. 2.2

Produces a cloud of tear gas. Style {a or e}.

CHEMICAL INCAPACITATING

Agents that incapacitate rather than kill. These gasses have a limited effect that wears off in time without doing permanent damage to the victim. Style {a or e}.

GAS Type	GAS EFFECT	EFFECT DELAY	DURATION	DEATH
BZ BX	Hallacinagenic Hallacinagenic			
BN	Optic Disruption			

These gasses are limited by wind speed and direction. They also come in small spray cans with LD uses per can. See style {f}.

THERMITE Produces a blast of heat that incenerates most objects in a 15 foot radius. Thermite burns for one minute. Damage from exposure does LdlD burn. Cannister ILLUMINATING

Burns with a brilliant white light for one This light illuminates or reduces minute. accuracy by dlO when firing through the light. Style c. PHOSPHORUS

burning fragments. See Explodes with fragmentation and the Burn Damage section.

Explosives

Explosives may come in variable strengths and types. The explosives listed are standard military type.

NAME	STYLE	DETONATION By		AGE R UNIT
TNT	Block	АВС	200	POINTS
C-4	Plastic	вс	180	POINTS
C - 4	DEMO PAC	K 0F		
	J5 BLOCK	2	5760	POINTS
С-ь	PLASTIC		560	POINTS
С-ь	DEMO PAC	K 0F		
	10 BLOCK	2	5600	POINTS
MILITAR	Y DYNAMIT	Έ		
	STICK 50	2	J 90	POINTS
COMMERC	IAL DYNAM	ITE		
	STICK 50		150	POINTS
BLACK P	OWDER CA	NNISTER	770	POINTS
NITRO	DIZC		220	POINTS

DETONATORS

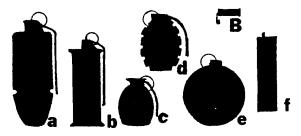
- A FUSE] inch per action burn rate. BLASTING CAP R d4 +10 POINTS at detonation.
- C DETONATING CORD db per 3 feet detonated.

BUILDING STRENGTHS PER INCH

The first number is the armor value of the listed material. Hits by projectiles or high velocity fragments penetrate this material only when damage is higher than the materials value. The second number is the total damage in blast needed to penetrate an inch of that particular material.

MATERIAL

	ARMOR	BLAST
Concrete	06	60
Plasterboard, Th:	in Ol	05
Plasterboard, Th:	ick Dl	10
Brick, Solid	05	50
Brick, Hollow	03	25
Plastic	01	10
Stone	07	70
Concrete	06	60
Sand	03	30
Loose Earth	50	20
Packed Earth	04	40
Hardwood	03	30
So ftwood	02	20
Th in Metal	50	50
Metal Plate	06	60
Hard Metal	09	90



Human Fast Kill

fast action situations the complete In generation of protagonists is a waste of player and GM's time.

The following chart speeds the disposal of NPC characters and animals. Every accumulated projectile strike during an action adds a +1 on the first result roll. Modifiers do not effect the second table. Roll a dlO.

RESULT OF SUCCESSFUL HIT

- Victim is grazed. 01
- 20 Victom is grazed and looses next action.
- 03 Minor wound lightly stuns victim for d4 +2 actions.
- 04
- C 5
- Wound stuns NPC for db minutes. Wound stuns NPC for db +4 minutes Critical wound, NPC falls unconscious 06 after next action.
- 07 Critical wound, NPC falls unconscious after one more action and dies in dlD minutes if not medically aided.
- Critical wound, NPC falls unconscious 0.8 immediately. Dies in dLD minutes if not medically aided.
- Critical wound, NPC falls unconscious 09 and dies in d4 minutes.
- 10 Instant Death

The above table is fast and simple. If the GM wishes to add a little realism and uncertainty to the situation, roll on the table below when each fast kill is attempted. Roll a dlO.

RESULT WHEN APPLICABLE

- 01 Victim is spun by shot. Must take an additional d4 actions to recover.
- 02 Victims armor reduces first roll by d4 on the initial dl0 roll.
- FD Victims armor reduces first roll by d4 +2 on the initial roll.
- Π4 Victim fumbles the next action.
- 0.5 Victim is knocked d4 feet backward by shot. Takes an additional db actions to recover.
- DЬ Obstruction or possession deflects the shot. Knocks victom backwards as {5}.
- Fear reduces the victims accuracy by db if 17 the victims last action is weapons fire.
- OB Obstruction or possession deflects the shot completely. There is no action penalty to the NPC.
- 09 NPC's weapon jams or disfunctions on the next or last action.
- If NPC is alive after hit, and conscious, 10 he will feign death, {play possum} until he has an advantage.

Uhile all of these specials are applicable to intelligent life, only some are appliable to animals. These happenings are at the GP's descretion.



Use this table in the same way as the Fast Kill A with these results.

- 01 Victim is grazed.
- Victim is grazed and looses next action. <u>05</u>
- 63 Minor wound lightly stuns victim for d4 +2 actions. ΠЦ
- Wound stuns NPC for db minutes.
- 05 NPC Berserks if temperament is less than 48. Will attack for db+3 actions, then die UP.
- Critical wound, NPC falls unconscious after next action. 07
- Critical wound, NPC falls unconscious after next action and dies in dln minutes.
- NPC dies after next two actions Ŋ۵
- 09 NPC dies after next action.
- NPC drops in tracks. ם ג

SPECIALS

- 01 Victim flees in terror if alive.
- Victim flees in terror, in direction of attacker, if still alive. 02
- Deflection reduces attackers primary dice ĒB result by 4.
- 94 Victim will feign death until the attacker leaves or death occurs.
- D5 Victim will feign death and attack the attacker at the first opportunity. Victim may die in this time.
- 06 Victim begins to thrash and die violently.
- 07 This kill attracts scavengers, if appliable.
- ΠA. This kill attracts preditors if appliable.
- 09 This kill attracts more of the victims type if appliable.
- 10 Victim panic runs off to die.

TEMPERAMENT IN ANIMALS

Most animals will go out of their way to avoid contact with man. Only cornered, wounded or protecting young will they attack in a berserk fury.

DEXTERITY IN ANIMALS

An animals dexterity, hit ability, is the choice of the GM. An average used in the game isi

SLOW ANIMAL 6+ d6 dexterity MEDIUM SPEED LD+ db dexterity FAST ANIMAL L2+ db dexterity

DETAILED DAMAGE

The detailed body tables may be used for damage to quadrapeds with minor modifications. An average bear may have an additional armor rating of 3 points because of fat and a dense fur layer. Bone value may be doubled and death shock reduced if an animal is unusually hearty. Body areas generally have the same function.



Hit Locations

HIT	LOCATION	FRONT OR BACK
		GOTO TABLE
	01-10	RIGHT LEG E
	11-15	FOOT LORR F
	16-30	LEFT LEG E
	31-45	LEFT ARM D
	46-56	RIGHT ARM D
	57-60	HAND LORR G
	61-75	ABDOMEN C
	76-90	CHEST B
	91-00	HEAD A
HIT	LOCATION	SIDE OR PRONE
		GOTO TABLE
	01-30	LEG LORR E
	31 - 35	FOOT LORR F
	36-50	ABDOMEN C
	51-70	CHEST B
	71-85	ARM LORR D
	86 - 90	HAND LORR G
	91-00	HEAD A

Random hits are the tables for shrapnel hits, automatic weapons fire hits, and long range projectile fire where you do not have much of a choice in hit location.

RANDOM	AREA	GOTO TABLE	ROLL
01-04 05-08 09-12 13-16 17-20	Right Foot Right Calf Right Knee Right Hip Right Thigh	F Fl E4 El E2	206 06 06 05
21-24 25-28 29-32 33-36 37-40	Left Hip	F Fl E4 El E2	206 46 46 46
41 - 44 45 - 48 49 - 52 53 - 56 57 - 60	Right Hand Right Lower Arm Right Elbow Right Upper Arm Right Shoulder	G D 6 D 4 D 3 D 1	2db db db db db
61-64 65-68 69-72 73-76 77-80	Left Lower Arm Left Elbow	G D 4 D 3 D 1	246 46 46 46 46
81 - 84 85 - 88 89 - 92 93 - 96 97 - 00	Genitals Abdomen Chest Neck Head	СЬ С В] А	902 902 902 902 902 902

The larger table is used for easy access to the Detail Body Tables. You may also use it for randomizing shrapnel and automatic weapons fire.

On this table only, read 2dL as a location in the detailed charts. For example, DE roll db, is read as:

TABLE Dy Section by roll a db for random location.

Detailed Body Areas

DETAIL BODY CHART BREAKDOWN

3-4	**8{6}	{M}**	42}{A}***	75}**	T=2P
a	bcd	e	fg	h	n

= 2C	80%+	HEART	Upper	right
i	jk	1	m	

This is the number of the areas, found by а general or specific area randomization.

The * is an indicator of one point of damage absorbed by the tissue in this area. This is also used to show the toughness of the tissue.

B is the indicator of bone in that area. C Always check the bone damage table when damage is over the value of the bone. Damage under the value of B stops at this point.

After B is always the value of the bone in brackets.

This is the indicator of a major organ in ρ the area.

f The letter A in brackets indicates a possible high bloodloss area. When this apears the optional Bloodloss table is checked. Damage that severs or cuts arteries and veins reduces the damage penetration by one point.

g This is the indicator or a spinal hit. Check the spinal hit tables for additional damage and additional DS percentages.

h This is the full damage needed to penetrate the spine.

DS is the Death Shock indicator. Whenever i. DS appears a survival roll must be made under the DS percentage. Failure to roll this percentage indicates the wound shock has killed the character. See CPR and medical skills.

j This is the Death Shock percentage a player must roll over on a dl00.

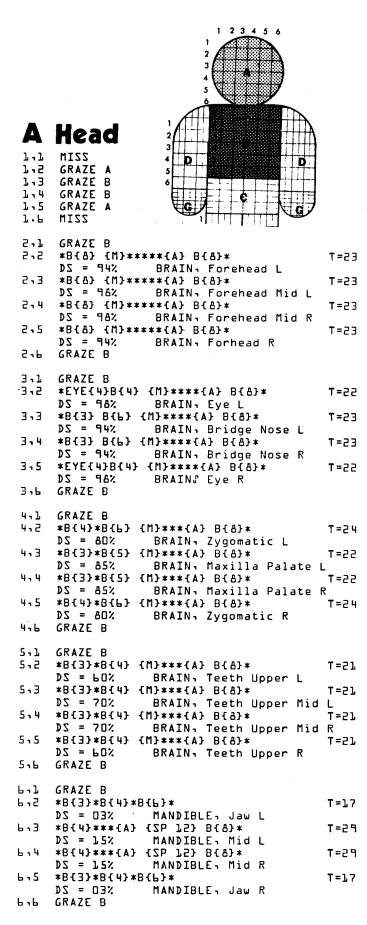
The + is an indicator showing a possible higher Death Shock by the use of modifiers.

1 This is the major organ or bone hit.

This is the specific location of the major m organ or bone hit.

n This is the total damage penetration needed to punch a projectile through a human body in that specific area.

With minor modifications of thickness and arrangement, this system can be used for most terrestrial life. With a little imagination and armor modification, it can be adapted to alien life.

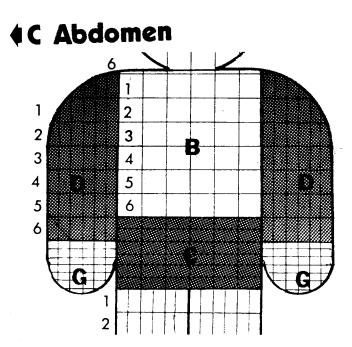


B Chest

	D CHEST	
յ ոլ	GRAZE B	
7-5	**B{L} ***	T=]]
	DS = - {b} Clavicles Shoulder	
1,3	***{A} *{SZ J2}*	T=17
	DS =04%+ Trachea, Air Passage	
Ն - 4	*** *{Sb 75}*	T=1,7
	DS =04%+ Esophagus, Food Passage	2
1 - 5	**B{b} ***	T=ll
	DS = - {b} Clavicle, Shoulder	R
1.L	GRAZE B	
5-1	GRAZE B	
5-2	**B{4} {M }****{ A} B{4}**	T=l6
	DS = 07% LUNG, Upper L	
5-3	**B{4} {M}*{A}*** {SP }5} B{4}**	8 S= T
	DS = 10% + BRONCHIAL TUBE L	
2.4	*B{L} **{A}* B{4}**	T≃l6
	DS = D4X ESOPHAGUS	
2,5	**B{4} {M}****{A} B{4}**	T=16
- ,	DS = 10% BRONCHIAL TUBE, R	T - 7 /
5-6	**B{4}{M}****{A} B{4}**	T=16
	DS = □7% LUNG, Upper R	
3-1	GRAZE B	T-11
3,5	**8{4} {M}**** 8{4}** DS = 10% LUNG, Mid L	Т=1ь
3,3	**B{b} {M}****{A} B{4}**	T – 1 B
ניכ	DS = 80% HEART, Upper L	T=18
3-4		T=26
717	DS = 80% + HEART, Upper R	1-08
3,5	**B{4} {M}****{A} B{4}**	T=16
212	DS = 10 LUNG, Mid R	1-78
3-6	GRAZE B	
510		
4-1	**B{4} {M}****{A} B{4}**	Т=1ь
	DS = 14% LUNG, Lower L	
4,2	**B{4} {M}****{A} B{4}**	T=lb
	DS = 20% LUNG, Lower Mid L	
4,3	**B{L} {M}****{A} B{4}**	T=18
	DS = 90% HEART, Lower L	
4.4	**B{L} {M}****{A} {SP 15}**	T=26
	DS = 90%+ HEART, Lower Mid R	
4,5	**B{\} {M}****{A} B{\}**	T=16
	DS = 20% LUNG, Lower Mid R	
4.6	**B{4} {M}****{A} B{4}**	Т=1ь
	DS = 14% LUNG, Lower R	
	GRAZE B	
5,2	**B{4} {M}****{A} B{4}**	Т=16
	DS = Db% LIVER, L	
5,3	**B{4} {M}****{A} B{4}**	T=16
- 1.	DS = 90% HEART, Lower L	_
5-4	**8{4} {M}****{A} {2} }2}**	T=24
г г	DS = LOX + LIVER, Mid L	
5,5	**B{4} {M}****{A} B{4}**	T=l6
5,6	DZ = LDX TAMOTZ NIG R	
216	**B{4} {M}****{A} B{4}**	Т=16
	DZ = 15% SPLEEN' K	
եւլ	GRAZE B	
6,2	** {M}****{A} ***	7-10
010	DS = 10% LIVER, L	T = 1 0
6,3	** {M}****{A} ***	Ť=09
C T L	DS = D8 PANCREAS	1-07
6,4	** {M}****{V} *{ZP J5}**	T=21
.	DS = TOS + DODENOUS T	1-67
6.5	** {N}****{A} ***	T=09
- • -	DS = 15% STOMACH, Mid	1-01
6.6	** {M}****{A} ***	T=09
	DZ = LOX SPLEEN	
	•••	

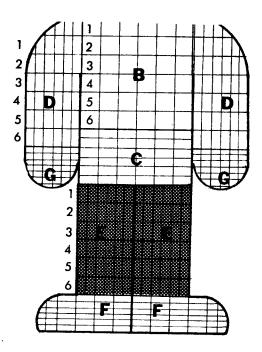
		III Iac
1.1 1.2	GRAZE B ** {M}****{A} ***	T=09
1,3	DS = D8% LIVER¬ L ** {M}****{A} ***	T=09
1-4	** {M}****{V} {ZP J2}** DZ = J0% KIDNEY {	05=T
l - S	DZ = ld%+ STOMACH, L ** {M}****{A} ***	T = 0 9
1.6	DS = 08% KIDNEY¬ R ** {M}***{A} *** DS = 05% Colon¬ R	T=09
5-1	** {M}****{A} ***	T = 0 9
5,5	DS = 04% COLON, L ** {M}****{A} ***	T=09
5-2	DS = 10% KIDNEY, Lower L ** {M}****{A} *B{4}**	L = F 3
2,4	L = 20% INTESTINE L = 20 **{51 92}* {A}****{M} **	I = 5 Г
2,5	DZ = 12%+ INTESTINE, L ** {M}***{A} ***	T = 0 9
5-6	DS = 10% INTESTINE, R ** {M}****{A} *** DS = 05% Colon, R	T = 0 9
Jʻľ	** {M}****{A}*B{4}* DS = D5% COLON, L	L=75
3 . 2	x= 03% (All the second	1=75
ΞıΞ	<pre>>> = 00: INTESTINE { ** {M}****{A} B{L}* DS = 00: INTESTINE Mid L</pre>	T=1,4
3-4	S = 08% INTESTINE, MICE +* {MC + x + x + x + x + x + x + x + x + x +	0 S = T
3 n 5	<pre>## {M}*****{A} *B{4}* DS = 08% INTESTINE, R</pre>	1 = 7 5
ЗъБ	** {M}****{A} *B{4}* DS = D5% COLON, R	T = J 5
4-l	** {M}****{A} *B{4}** DS = D8% COLON, L	T = 1 3
4,2	** {M}****{A} *B{10} ** DS = 06% INTESTINE, L	Т=1 Ч
4,3	** {M}****{A} *** M} *** {M}****{A} *** DS = 08% INTESTINE, Mid L	T=09
4,4	** {M}****{A} *{2 P L2}* DZ = D8%+ INTESTINE, Mid R	T=20
4,5	<pre>x* {M}****{A} *B{LD}** DS = 08% INTESTINE, R </pre>	T = ጊ ዓ
416	** {M}****{A} **{4}** PS = D5% COLON-	T = T 3
5.1	** {M}****{A} *B{4}*** DS = D5% COLON, L	T = ጔ ዛ
5,2	** {M}****{A} *B{lD}*** DS = D8% INTESTINE, L	05=T
5.3	** {M}****{A} *B{2}*** DS = 06% INTESTINE, Mid L	1=75
5-4	** {M}****{A} *B{5}*** DS = D&% INTESTINE, Mid R	T=15
5,5	** {M}****{A} *B{LO}*** DS = 05% APPENDIX, R	T=20
5.6	** {M}****{A} *B{4}*** DS = D5% COLON, R	T=1,4
6 1 2 6 1 2	GRAZE B ** {M}****{A} *B{5}***	T=1.5
Ь я Э	DS = 10% BLADDER, L ** {M}****{A} *B{3}***	Т=ГЗ
6-4	DS = Obx GENITALS, L ** {M}****{A} *B{3}***	T=13
5 - 5	DS = D6% GENITALS, R ** {M}****{A} *B{5}**	T=1.5
dre	DS = 10% BLADDER, R GRAZE B	

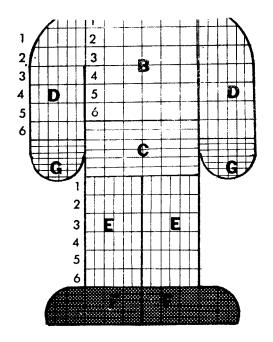
ļ., i



D Arm

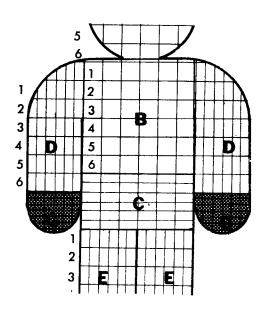
L 1 L 2 L 3 L 4 L 5 L 5 L 6	*** 8{5}** *** 8{8}** **8{5} *{A}8{8} *	CLAVICLE SHOULDER CLAVICLE SHOULDER	T=ll T=l3 T=l& T=l4
2.2	GRAZE A GRAZE B ***{A} B{7}*** ***{A} * *** GRAZE B ***{A} B{8}**	HUMERUS ARM, Upper SHOULDER	T = 1 3 T = 0 7 T = 1 3
3,1 3,2 3,3 3,4 3,5 3,6	GRAZE B ***{A} * *** ***B{8} *** ***{A} B{7}*** ***{A} * *** GRAZE B	ARM, Upper HUMERUS HUMERUS ARM, Upper	T = 0 7 T = 1 4 T = 1 3 T = 0 7
4,2 4,3 4,4	GRAZE B *** ** *** ***{A} B{&}*** **{A} B{\D}* ***{A} B{ & }*** GRAZE B	ARM, Mid HUMERUS ELBOW HUMERUS	T = D & T = 1 4 T = 1 3 T = 1 4
5,1 5,2 5,3 5,4 5,5 5,6	GRAZE A GRAZE B ***{A} B{ b}** ***B{b} * B{ 7}* ***{A} B{7}** ***{A} *	RADIUS RADIUS/ULNA ULNA ARM, Lower	T = 1 2 T = 1 2 T = 0 F
6 - 1 6 - 2 6 - 3 6 - 4 6 - 5 6 - 5 6 - 5	GRAZE B ***{A} B{5}** ***{A} B{b}**	RADIUS ULNA	Ţ = Ţ Ţ





E	Leg			F	Foot		
L - L L - 2 L - 3 L - 4 L - 4 L - 5 L - L	GRAZE A *** B{lD}**** *** B{9}*** *** B{lD}*** GRAZE B GRAZE A	PELVIS HIP JOINT PELVIS	T=l? T=l5 T=l6	1 · 1 1 · 2 1 · 3 1 · 4 1 · 5 1 · 6		FIBULA FIBULA TIBIA TIBIA	T=l6 T=l6 T=l4 T=l4 T=l4
2,1 2,2 2,3 2,4 2,5 2,5	GRAZE B ****{A} B{l2}**** **** B{l2}**** **** ** **** GRAZE B GRAZE A	FEMER FEMER LEG, Upper	T=20 T=20 T=10	2,1 2,2 2,3 2,4 2,5 2,6	** 8{ll}** **{A} 8{lD}**	ANKLE JOINT ANKLE ANKLE JOINT ANKLE	T = 1 4 T = 1 5 T = 1 4 T = 1 5
3,2 3,2 3,3 3,4 3,4 3,5 3,6	GRAZE B ****{A} B{l2}**** **** B{l2}**** **** ** **** GRAZE B GRAZE A	FEMER FEMER LEG, Upper	T=20 T=20 T=10	3,2 3,3 3,4 3,4 3,5 3,6		TALUS ZULAT ZULAT	L=75 L=75 L=75
4,2 4,2 4,3 4,4 4,5 4,6	GRAZE B **** B{\2}**** **{A} B{9}*** **B{9} B{8}** **** B{\2}**** GRAZE A	FEMUR KNEE KNEE FEMUR	T=20 T=14 T=21 T=20	4,1 4,2 4,3 4,4 4,5 4,6	**{A} B{7}** **{A} B{7}**	CUBOID NAVICULAR CUNEIFORMS CUNEIFORMS	T = L L T = L L T = L L T = L L
5,1 5,2 5,3 5,4 5,5 5,6	GRAZE B *** B{lD}*** *** B{lD}*** ***{A} B{A}*** *** B{A}*** GRAZE A	FIBULA FIBULA TIBIA TIBIA	T=l6 T=l6 T=l4 T=l4 T=l4	5 1 J 5 1 2 5 1 3 5 1 4 5 1 5 5 1 6	** B{3} ** ** B{3} **	MEDICARPAL 1 MEDICARPAL 2 MEDICARPAL 3 MEDICARPAL 4 MEDICARPAL 5	? T=07 3 T=07 4 T=07
6 - 1 6 - 2 6 - 3 6 - 4 6 - 5 6 - 5	GRAZE B ***{A} B{lD}*** *** B{lD}*** *** B{B}*** ***{A} B{B}*** GRAZE A	FIBULA FIBULA TIBIA TIBIA	T=16 T=16 T=14 T=14 T=14	6,2 6,2 6,3 6,4 6,5 6,5		PHILANGES 1 PHILANGES 2 PHILANGES 3 PHILANGES 4 PHILANGES 5	T = 06 T = 06 T = 06 T = 06 T = 06

59



G 1.2 1.3 1.4 1.5	Hand GRAZE B *** B{5}** ***{A} B{5}** ***{A} B{5}** *** B{L} ** GRAZE A	RADIUS RADIUS ULNA ULNA	T=77 L=75 L=75
	GRAZE A GRAZE B **{A} B{4}** **{A} B{4}** GRAZE B GRAZE A	SCHAPOID LUNATE	T = 0 8 T = 0 8
3,1 3,2 3,3 3,4 3,4 3,5 3,6	GRAZE B ★* B{4}** **{A} B{4}** **{A} B{4}** GRAZE B GRAZE A	TRAPEZIUN TRAPEZOID CAPITATE	T=08 T=08 T=08
4.1	** B{4}**	тнимв	T = D &
4,2 4,3	GRAZE A ** B{3}**	PHILANGES]	T=07
4,4 4,5 4,6	**{A} B{3}**	PHILANGES 2 PHILANGES 3 PHILANGES 4	T = 0 ? T = 0 ? T = 0 ?
5.1 5.2	** B{3}** GRAZE A	THUMB, Mid	T=07
5 1 3 5 1 4	** B{3}** ** B{3}** ** B{3}** ** B{3}**	PHILANGES 1 PHILANGES 2 PHILANGES 3 PHILANGES 4	T = 07 T = 07 T = 07 T = 07
6.1 6.2	** 8{2}** GRAZE A	THUMB TIP	Т=ОЬ
6.2 6.3 6.4 6.5 6.5	** B{2}** ** B{2}** ** B{2}** ** B{2}**	PHILANGES 2 PHILANGES 3 PHILANGES 4 PHILANGES 5	T=06 T=06 T=06 T=06

BONE DAMAGE ROLL A. dlu OL CLEAN HIT Reduce damage penetration by d4 points. 01-05 NORMAL DAMAGE No damage modifiers 06-09 BONE BREAKS Add d4 points of damage to the final damage. This does not add to the penetration of the projectile. 10 BONE SPLINTERS Add dL+L points of damaye to the final damage. This also does not add to the projectile penetration. SPECIAL BLOODLOSS ROLL A dlu D1-07 NO DAMAGE No special bloodloss. D8-09 DAMAGE Artery or vein damage adds 1 point of damage per minute until stopped by medical aid. 10 SEVERE DAMAGE Severe damage adds db points of damage per minute until stopped by medical aid. When dealing with heart and brain damage modify te above dl0 roll by +4. Modify stomach and intestine rolls by +1. SPINAL DAMAGE ROLL A dlD OL-O4 GRAZE ON SPINE Adds db damage points to the final damage result. 05-06 HEAVY GRAZE ON SPINE Adds 2db on final damage with an additional Death Shock roll of 04%. 07-09 DIRECT HIT Roll a second Death Shock percentage over 25% for character survival. Add 2d10 to the final damage. Roll a 40% chance of paralyzation from the point of impact down. 1. П HIT ON DISC BETWEEN VERTEBRAE Roll a second Death Shock percentage over 40% for character survival. Add 2dlO to the final damage. Roll a 70% chance of paralyzation from the point of impact down. GRAZE TYPE A TIME STUNNED {a} ROLL A dlD DAMAGE FROM HEADSHOTS 01-04 d4 +1 Points d4 Actions 05-09 dL +1 Points db Actions 1.П 2db +2 Points 2db Actions GRAZE TYPE B TIME STUNNED {b} ROLL A dlo DAMAGE FROM HEADSHOTS 01-04 d10 +5 d4 Minutes 05-09 dl0 +4 2db Minutes 10

5q10 3db Minutes See Statistics Reduction by Medical Problems for information on stuns.



World Generation

The Tehrmelern Star Platforms lead to a limitless variety of other worlds outside Sol System. These tables allow fast generation of Stars and Worlds.

SIZE OF STAR

	01-10 Dwarf 11-40 Small 41-85 Mediu 86-95 Large 96-98 Giant 99-00 Super	2 2	
		PECTRAL ASS	TEMPERATURE Modifier
01 ÷02 03 - 40 41 - 55 56 -70 71 - 82 83 - 93 94 - 97 98-00		N M K G F A B ◊	-5 -3 -2 +2 +3 +4 +4
	dlO adding th ature Modifier TYPE		ture
-03 -03 -03 04 05 05 05 05 05 05 05 05 05 05 05 05 05	Frozen Frozen Cold Cold Cold Cold Cold Winter Winter Winter Winter Worm Hot Very Hot Blistering Burning	-200 to -174 to -149 to -099 to -074 to -074 to -024 to +001 to +026 to +026 to +101 to +101 to +121 to +121 to +125 to +176 to +200+	-150 -125 -100 -075 -050 -025 -025 +025 +025 +025 +125 +100 +125 +150 +175

Roll a second time for seasonal variation. This second roll gives you a changing climate in the planets year.

AREA GEOLOGY Roll a dl0

נס	Flat
02	Roling Hills, Mostly Flat
03	Steep Hills, Small Valleys
04	Very Steep Hills, Rock
	Outcroppings, Small Valleys
05	Rocky Hills, Deep Valleys
06	Deep Valleys, Eroded Mountains
07	Mountains
08	High Mountains
09	Volcanic Mountains
10	Active Volcanic Mnts.

CONTINENTS Roll a dl0		NI	JMBER
01 02-04 05-06 07-08	Small Contin	d masses ents nents nents ents	5970 +5 970 +5 7 7 7 7
ISLAN⊅S Roll a d}D	on each type	1	
TYPE ISLANDS	DIAMETER IN MILES	FREQUENCY NONE FEW	COMMON MANY
Micro Small Medium Large Very Large Gigantic	59700 +700	L-2 3-4 L-2 3-4 L-2 3-5 L-3 4-5	5-6 9-10 5-7 8-10 5-7 8-10 5-8 9-10 5-9 10 7-9 10
BREATHABIL Roll a d2D	ITY TO HUMAN	TYPES	
RESULT TY	RE ATMOSPHER	E	
01-04 A 05-06 B 07-08 C	Wrong Mix Right pre		
09-10 D 11 E 12 F 13 G	Thin, Bre Completel Heavy, Br Breathabl	athable y Breathab eathable e with filt	le
14-15 H 16-19 I 20 J	Toxic, De Toxic, Ex Toxic, Co	tremely De	nse
LUMINOUSIT Roll a dba	Y adding the s	pectral cl	ass modifier
CLASS MOD	IFIER I	LLUMINATIO	N
N -3 M -2 K -1 G D F +1 A +2 B +3 O +4		05 Bright Ob Very Bu	/ Bright right lly Bright
	COMPATABILII ON ALIEN WORL		AL
05-06 Tox 07-08 Mix	ed Toxic and		
09-10 Var	erally poor r iable forms w	ith good n	utritional
ll-15 Ine	ues. General rt materials ingested for	may become	toxic
13-15 Tox	ic	any length	ui lime.

13-15 Toxic 16-20 Extremely Toxic

Animals					ELEPHANT, SEA	GaL CaGaM	49 59	B15 W25	c	30 100
HABITAT					GIRAFFE	D - M	69	HF3		152
A Mountainou	s G	Wat	ter		GNU GOAT	A - M - E	55 70	HF2 BI1.0Tl		60 60
B Hills C Forest D Jungle E Rural F City	- H J K L M	Tur Des Air Pol Sea	ndra sert		HORSE PONY MEDIUM LARGE HIPPOPOTAMUS	E-M E-M E-M D-G	65 65 43	HF2 HF3,MS4 HF4,MS5 H03	d	45 75 100 160
SPECIALS										
a Irritant S b Spines c Armor	f g	Diu Noc	/ Day/Night (urnal turnal	lycle	JACK ASS Jaguar Kangaroo	В 1 Е 1 М D 1 М М	57 38 43	BI2,HF2,0 BI3,CL3 PW4,PW6	тъ	85 45 40
d Insulated	h i		ood Feeder son / Toxin		LION LEOPARD LYNX LLAMA	D - M B - C - D - M D - M A - M	45 39 30 45	BI4,CL3 BI3,CL3 BI3,CL2 HF3		75 55 40 65
TYPE HA	BITAT TEN	1PER	DAMAGE SPE	C. HP			. –			
ALLIGATORS ANTELOPE	D⊐G M	13 77	EI4,CL3,TA3 H03,M24	70 50	MO NKEY MO OSE	C - D - M B - C	55 60	BI2 H03,HF4		750 50
APE BABOON	D-M-I	կկ	BI4,CL2	50	MINK	C-M	65	BIS		15
CHIMPANZEE GORILLA ARMADILLO AARDVARK	С¬М А¬С¬D Н D	67 60 60	BI3,0T3 BI2,0T3 BI3 C CL3	60 50 20 40	OSTRICH Octopus Owl	M G Cıe	44 59 82	BI1,0T1 TN1-3,TN6 CL2		30 35 20
BAT	-			U	OTTER	C 16	52	BI5+CF5		JP
FRUIT COMMON VAMPIRE BEAR BROWN BLACK		65 44 43 39	BIL,CL1 g BIL,CL1 g BIZ,CL1 gh BIZ,CL3,0T3 BI3,CL3,0T3	1.0 1.2 1.2 60 70	PENGUIN PUMA PORCUPINE POSSUM PIG, DOMESTIC RACCOON	K M B 1 C C E C 1 E	51 41 48 53 30	BI1 BI3,CL3 BI1 BI2 BI3 BI2 BI2	b	35 45 21 18 50 20
CAVE GRIZZLY POLAR KODIAC BOAR, WILD	А 1 В 1 С Н 1 К А 1 Н	25 10 30	BI4/7,CL4/7 BI4,CL4,0T3 BI4/7,CL4/7 BI3,CL3,0T3 BI3/7	d 65	RHINOCEROS Shark	י£יריש M	25 47	BI1-3 H04,MSL		02-30 90
BADGER BOBCAT BUFALO	C B i E	15 61	BI2,CL3 BI3,CL2 HF4,MSL	730 30 52	HAMMERHEAD TIGER SAND WHITE₃GREAT SHEEP	6 6 6	35 39 45 29	BI4/6 BI4 BI3 BI05/7		85 75 30 120
CAMEL CATTLE CRAB SANDCRAB	E-M	60	BI2,071,HF3 BI2,H03,MS5	95 770 2	DOMESTIC WILD SPIDER	E - M A - M B - C - D - M		BIT 405 BIT 405 BIT	i	40 60 2
KING CRABS			PIL PIZ-MAL	3 c 10	SCORPION SEAL	I	44	572	i	4
LOBSTER	G	50 I	PIS	B	HARBOR HARP	GıL GıKıL	78 68	BI5 BI5		54 60
DEER DODO DOG			403 312	50 10	SKUNK SLOTH Sea Lion Sea Lion	G = K = L B = C = E = M C = D	46 60 95	CT3 BI5'CT5 B73	а	20 20 20
DOMESTIC SMALL MEDIUM LARGE	EhF	45 E	312 313	30 20 10				0T2 BI1 BI2	i	68 15 24
WILD MEDIUM LARGE DOLPHIN	B • C • E • M ÷ B • C • E • M ÷ G	33 E	312 313 312	25 35 65	TIGER BENGAL SABRE TOOTH TYRANNOSAURUS	8 - D - H - M A - B - H C - D	40 40 10	BI4,CL3 BI4/6,CL4 BI5/7	/7	85 110 175
	And .	57 E	SIS-CTS	Э		יריעיטי		BIB		30
ELEPHANT AFRICAN INDIAN MASTODON	D-M L	5 M	122,403,126 122,125 123,127,104	120 110 200	WALRUS WOODCHUCK WOLVERINE ZEBRA	G = K C = M C = M M	58 70 09 89	BI2,H03 BI2 BI3,CL3 HF3,MS5		80 30 40 67



Temperament

All intelligent animals and life have a Temperament rating. This rating shows how easily the species is provoked The T scale has humans set at a base of 5D for comparison. 0-----25-----50-----75-----300 Pacifism Hostility PROVICATION TO ACTION Add Modifiers to find temperament rating. Index to find the provication to action. PROVICATION PROVICATION TEMPER TO ACTION TEMPER TO ACTION 46-50 40% 01-05 98% 51-55 35% 06-10 96% 56-60 30% 90% 11-15 ե1-ե5 25% JP-50 85% 66-70 20% 80% 21-22 71-80 15% 26**-**30 75% 81 - 85 10% 31-35 70% 86 - 90 0.5% 36 - 40 Ь 5% 91 - 95 02% 41.-45 60% пп n/a REACTION MODIFIERS FOR PROVOKING MODIFIER + 5% Ol Trying to be peaceful 5% 02 Generall 03 Neutral Generally peaceful <u> 17</u> -10% 04 Neutral, hostile -1.5% 05 Hostile -20% 06 07 Really trying to provoke Taunting to provoke -25% -30% DA Physical assault 09 Continued physical assault -35% 10 Major physical assault -40% RESULT OF PROVICATION INTELLIGENT HOSTILE Ol Attack immedately D2 Attack next action D3 Attack in d4 actions 04 Attack if provoked again 05 Reason d4 actions, attack Ob Reason 2d4 actions, attack INTELLIGENT PACIFISTIC Ol Stop Hostility by force 02 Warn, then use force 03 Flee hostility **04** Flee hostility 05 Continue to reason DL Not fight back RESULT OF PROVICATION TO ANIMALS AND MINIMALLY INTELLIGENT LIFE Attack immediately HOSTILE: PACIFISTIC: Flee Immediately

INTELLIGENCE AND CULTURE Roll a dLOO to establish a base description D1-25 No technology or language. Very clever animals with the potential to develop intelligence 26-50 Primitives. Crude Language, stone tool manipulation, they tend to survive by random subsistance. 51-75 Fine stone uses language and the beginnings of culture. 76-90 Very fine natural tool use, beliefs, superstitions, imagination. The beginning of agriculture and art. 91-95 As previous with more refined arts, legends and knowledge that is passed from generation to generation. Specific value systems and social structures exist. Go to Energy development and cultural 96-98 tables. Give an energy development modifier of -10. Go to Energy development and cultural 99-00 tables. Give an energy development modifier of +10 if the initial roll is below 75. CULTURE Roll a dlD, add modifiers Ol-O2 Nomadic D3-D4 Rural, Dispersed D5-D7 Rural, and Sparse Urban areas 08-09 Urban and Rural Cultures 10 Dense Urban and Rural Cultures MODIFIERS ON CULTURE Roll a dlO MODIFIER OL-O2 Highly Shifting Resources -3 03-04 Seasonal Shifting Resources -2 D5-DAStable ResourcesDD9Very Stable Resources+1LONear Perfect Stability+2 0 DEVELOPMENT OF SOCIETY Roll a dlO 01 Regressing, Fallen D2 Collapsing D3 Failing D4 Stagnant 05 Borderline Stagnant Developing Slowly 06 07 Developing from Setbacks D& Developing from Major Setbacks D9 Developing at a Fast Pace 10 Developing at a Very Fast Pace RELIGION MODIFIERS ON DEVELOPMENT Roll a dlO MODIFIER D1-D2Restricting, tight control-3D3-D4Restricting, some control-2 0 00-06 No Control 07-08 Progressive, little influence +1 D9 Progressive, some influence 10 Progressive, future oriented +2 +3

Charisma Use

CHARACTER'S CHARISMA RATING

SCORE	MODIFIER	
	TO AID	TO HINDER
01	- 8	+5
02-04	-6	+ 4
05-07	-2	+2
08-10	٥	0
TT-T3	+2	-2
ጔዛ—ጔሬ	+ 5	- 4
17-18	+ 5	-6
19	+9	- B
20	+10	-70

Appendix

CHARISMA USE	64
TECHNOLOGY GENERATION	65
UNUSUAL WEAPONS	Ь7
VEHICLES	70
AIRCRAFT	72
EQUIPMENT	73
FOOD	73
MOKDZ	74
EPILOG	74
DAMAGE MULTIPLIERS	75
CHARACTER SHEET	76
EQUIPMENT SHEET	77
WORLD SHEET	78

FAST CHARISMA USE IN DEALING WITH NPC'S

When dealing with NPC's the GM usually determines the general hostility of the encounter or rolls a dlD on the chart below.

GENERAL MOOD OF THE NPC

		AID	HIN⊅ER
01-10	OUTRIGHT Hostile	05%	95%
յյ-52	Hostile	20%	90%
26-45	Semi-Hostile	40%	80%
46-70	Neutral	50%	50%
71-85	Almost Friendly	80%	40%
86 - 90	Friendly	90%	20%
91 - 98	Very Friendly	95%	10%
99-00	Completely Friendly	98%	05%

Being friendly or hostile does not necessairly constitute a total direction of aditude. Even in extremely friendly situations a hinderance may happen. Roll on each table for a result.


HOSTILITY MODIFIERS

- al Bribe with something valuable +20%
- G2 Bribe with small sum +10%
- 03 Persistant questioning 04 Minor violence -10% -10%
- +5% per skill level of interrigator.
- 05 Major violence -20%
- +5½ per skill level of interrigator. 06 Blackmail +207

HINDERANCES

- Ol Wrong Information
- 02 Temperament
- D3 Just trying to be helpful even when no information is available
- 04 Want something in return
- Q5 Sense of humor Q6 Apathy

Technology



TECHNOLOGIES AND SOCIETIES

With these tables the GM is able to generate technological development of any human or alien society.

REMEMBER

- Generate Energy Level by rolling a d100.
 For primitive and non energy dependent cultures, roll on table A. Roll a d10
- for each technological and social area. D3 For higher technology, use column B. A d10 is rolled for each area.

ROLL ENERGY USE LEVEL

01–25 P	recomina	nt use	OTI	orute	Torcen	some
1	limited f	ire use	2.			

- 26-50 Use of brute force with high skills in the use of fire.
- 51-75 Use of steam engines and related steam technology.
- 76-80 Internal combustion and chemical power sources.
- Al-A5 Early electrical power, circa 1895.
- Ab-90 Generated Electricity, circa 1930. 91-95 Nuclear Fission for electric or steam generation.
- 96-97 Commercial Fission Use. Solar power. 98 Fusion. Commercial Solar Electric.
- 99 Commercial Fusion, Geo-Magnetic Taps.
 - 00 Mass to Energy / Antimatter

NON-ENE	LEVEL UN der Sq Rgy Depen dent d10 qn Each
3005 01-02 03-05 05-08	Basic use of stone tools, natural shelters only Rough shaped stone for foundations Shaped stone for most building
10 99	Heavy stone construction and carving Monolithic stone construction, detailed stone work
F00) D1-D2 D3-D5 G6-D8 G9 10	Gathering and some hunting Hunting and some gathering Subsistance agriculture Improved agriculture / surplus Diversified specialized agriculture and farming knowledge
ANIMAL 01-02 03-05	HUSBANDRY None Domestication of a small
06-08	number of species Domestication of a large number of species
09 10	Improved breeding of a number of species Diversified breeding for needs and improving species
CERAMI 01-02 03-05 06-08 09 10	CS No Ceramics Fired, early ceramics and pots Ceramics and glazing Ceramic building material, glass Refined glass, high ceramic use
EARLY 01-02 03-05 06-08 09 10	METALWORK Soft mallable metals Bronze, early iron and forging High use of iron, casting High carbon steel Low carbon steel
03-05 06-08	No medicine Little effective use Effective use in limited areas by natural means
70 69	Natural medicines early physiology and simple surgical procedures Effective repair of complex biological problems with simple natural methods
20CIAL 20-10 03-05	No social science Social science for social necessity
06-08	Higher authority sets some social control of the population Social science to orient the


- 09 Social science to orient the population
- 10 Social controls in high use

		TECHNOLOGY		R TECHNO B	LOGY
	BY ENERGY	-	א 10–10	07-05 P	Bulky mechanical devices of limited function
LEVELS	50-85 86-00	Use Column A Use Column B	10	03-04	Bulky electrical devices of limited function
SYNTHET				70	Light weight devices of limited function
A 50-10	B Dl	Simple Alloys		08	Bulky devices of advanced functions
03-07	02-05	Complex Alloys and early synthetics		09	Light weight devices of advanced function
08-10	06-08 09	Plastics Special Alloys synthetic fuels		10	Miniaturized devices of advanced function
	70 ·	Synthetic metals, heavy elements, Go to chemistry	SOCIAL A	SCIENCE B	
	÷.,	with a +4 modifier	01-05	07-05	No use of social science Social control in minimal use
CHEMICA	NL B		03-05 06-09	03-05 06-08	Some social control in use.
01-02	07-05	Simple chemistry	10	09 10	High use of social control High knowledge of the
03-07 08-10	02-05 06-08	Basic chemistry Use of complex chemistry		01	motivations of a society and control of it's operation
	09	Synthetic and organic chemistry	FLIGHT		
	10	Complex synthetic and organic chemistry	ג 10 – 04	01-05 B	General knowledge of principles but no applied
MECHANI A	CAL B		05-09	03-05	use Balloon technology, gliders,
01 <u>-</u> 05	07-05	Simple use of basic mechanical devices	10	06-08	early powered flight Airplane technology
03-05	03-05	Complex mechanical devices		09 10	Jet technology Go to early spaceflight
06-08	06-08	Complex mechanical		SPACEFLIG	• • •
09	0.9	and simple automation Complex automation, high	A	В	
10	10	use of mechanical devices Very complex mechanical	10 10-10	01-02 03-05	Early testing Early orbital flights
		devices and high automation		06-08 09	Space stations Interplanetary exploration
ELECTRI A	CAL USE			10	In-System colonization, go to STARFLIGHT
01-04	.07-05	Knowledge of, with but little effective use in	STARFL	IGHT	
05-09	03-05	everyday life. Simple use, as Terran 1900's	A qotz	01-02 B	Slow ships, multi generation
70 03-01	06-08	Common household use in day to day life		03-05	Slow ships, years per light vear traveled
	09	Household dependency, high use for communications		06-08	Early exploration of nearest stars with early FTL drives
	10	Travel, communications, every aspect of life		09 10	Colonization of near stars Commercial starflight
MEDICIN					
A 19–19	07-05 8	General medical diagnosis and			. I
10	03-05	treatment in most areas Specialized treatment, repair,			
	06-08	and reconstruction Synthetic replacement, high			
	09	use of medicine Regeneration and Cold Sleep			
	10	technology Life prolongation and effective resucitation			

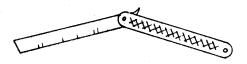
66



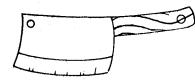
TYPE Lance YEAR 1200 LENGTH 10' WEIGHT 8.0 ST - IM 3d10 CT - SL - CH -ORIGIN European



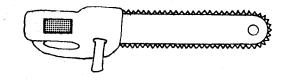
TYPE Halberd {Pole-Axe} YEAR 1400 LENGTH 7' WEIGHT 8.0 ST då IM 2d10 CT då SL d10 CH 2d6 ORIGIN European



TYPE Straight Razor YEAR 1700 LENGTH 12" WEIGHT .25 ST - IM - CT då SL d10 CH -ORIGIN European



TYPE Meat Cleaver YEAR 1800 LENGTH 15" WEIGHT 1.0 ST - IM - CT db SL d8 CH d10 ORIGIN Universal



TYPE Chain Saw YEAR 1970 LENGTH 20" WEIGHT 8.0 ST 2dl0 IM 4dl0 CT dl0 SL 2dl0 CH 3dl0 ORIGIN Canada



TYPE Survival Knife YEAR 1970 LENGTH 10" WEIGHT 1.0 ST då IM db CT då SL då CH -ORIGIN United States



TYPE Stone Axe YEAR - LENGTH 3' WEIGHT 10.0 ST - IM - CT - SL d& CH d10 ORIGIN Universal Prehistoric



TYPE Tomahawk YEAR 1500 LENGTH 2' ST - IM - CT dL ORIGIN United States

WEIGHT 5-D SL d& CH d&



TYPE Axe, Double Edge YEAR 1500 LENGTH 4' WEIGHT 15.0 ST - IM - CT db SL dl0 CH dl0+2 ORIGIN Universal

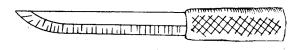


TYPE Xiphos {Bronze Short Sword} YEAR 1500BC LENGTH 2' WEIGHT 4.0 ST d& IM d10 CT d& SL d& CH d10 ORIGIN Greece

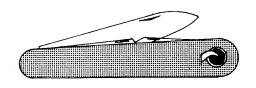
67



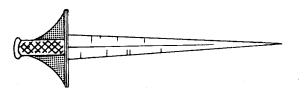
TYPE Flint Blade ST d4 IM - CT d4 SL d4 CH -YEAR Old LENGTH 5" WEIGHT .25 ORIGIN Universal Prehistoric



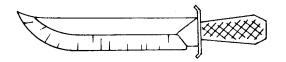
TYPE Bodkin {Small Dagger} YEAR 1200 LENGTH & WEIGHT 1.0 ST dL IM dL CT d4 SL d4 CH -ORIGIN European




TYPE Folding Utility Knife YEAR 1950 LENGTH 4" WEIGHT .25 ST db IM - CT d& SL db CH -ORIGIN Switzerland



TYPE Main Gauche {Parrying Dagger} YEAR 1500 LENGTH 15" WEIGHT 2.0 ST då IM då CT db SL db CH -ORIGIN European



TYPE Bouie YEAR 1800 LENGTH 15" WEIGHT 2.0 ST db IM d8 CT d8 SL d8 CH db ORIGIN United States



TYPE Katanna {Samurai Sword} YEAR 1200 LENGTH 3.5 WEIGHT 3.0 ST dð IM dl0 CT dl0 SL 2dð CH dl0 ØRIGIN Japan



TYPE Rapier YEAR 1500 LENGTH 3.5 WEIGHT 2.0 ST 2db IM 3db CT db SL dð CH -ORIGIN European



TYPE Claymore {2 handed sword} YEAR 1000 LENGTH L' WEIGHT 12.0 ST d& IM 4dL CT d& SL d10 CH 2d10 ORIGIN Scotland



TYPE Scimitar YEAR 1100 LENGTH 3.5' WEIGHT 5.0 ST dL IM d10 CT d10 SL 2dL CH 2dL ORIGIN Middle East




TYPE Stone Spear YEAR Old LENGTH 5.0' WEIGHT 3.0 ST db IM 2db CT d4 SL - CH -ORIGIN Universal Prehistoric



MISC. TYPE Staff YEAR - LENGTH L' WEIGHT 2.0 ST - IM - CT - SL - CH -See Strenght Related Damage {Medium Object} ORIGIN Universal, Prehistoric



TYPE Garotte YEAR - LENGTH 4' WEIGHT 1.7 ST - IM - CT d& SL - CH -See Strangulation Damage ORIGIN Universal



TYPE Cat O' Nine Tails YEAR 1420 LENGTH 4' WEIGHT 3.5 ST - IM - CT - SL d& CH -See Strength Related Impacts {Medium Object} ORIGIN European

TYPE W.W. L Trench Knife YEAR L9L8 LENGTH LO" WEIGHT L.5 ST dL IM - CT dL SL d8 CH -See Strength Related Damage {Medium Object} ORIGIN United States



TYPE Crowbar YEAR 1950 LENGTH 2.5' WEIGHT 5.0 ST dL IM dlO CT - SL d& CH d& See Strength Related Impacts {Heavy Object} ORIGIN United States



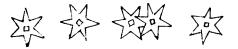
MISC TYPE Bull Whip YEAR LADD LENGTH L4' WEIGHT L.5 ST - IM - CT - SL db CH -See Strength Related Damage {Light Object} ORIGIN United States




TYPE Brass Knuckles YEAR 1850 LENGTH 4" WEIGHT .25 ST - IM - CT d& SL - CH -See Strength Related Damage {Medium Object} ORIGIN European



TYPE Nunchuks YEAR - LENGTH 30" WEIGHT 2.0 ST - IM - CT - SL - CH See Strength Related Impacts {Medium Object} Requires Martial Arts skill ORIGIN Asia

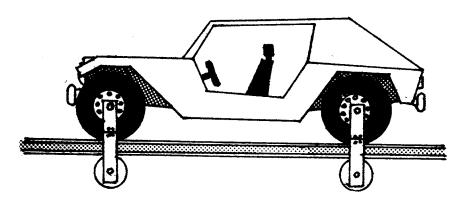


TYPE Throwing Stars YEAR - LENGTH 4" WEIGHT .25 ST d4 IM - CT - SL - CH ORIGIN China / Japan



TYPE Keys YEAR 1950 LENGTH 2" WEIGHT .25 ST - IM - CT d4 SL d4 CH -ORIGIN Any Technological Society TYPE Bottle {Broken} YEAR - LENGTH &" WEIGHT .25 ST d4 IM - CT db SL d& CH -ORIGIN Universal

Tri Tac Games **Vehicles**




XM906 Explorer

AMERICAN TANK 75 gal. ENGINE Diesel MPG 35 WHEELBASE 66' RANGE 1552 mi. WIDTH 66' MAX SPEED 50mmph. HEIGHT 57' CREW 1-4 LENGTH 110' CARGO 150011ps. GROUND CLEARENCE 10 inches Trailer holds 1 ton

Moskovi


RUSSIAN TANK 60 gal. ENGINE Diesel MPG 19 WHEELBASE 71' RANGE 1520 mi. WIDTH 70' MAX SPEED 70 mph. HEIGHT 66' CRE⊎ 1-08 LENGTH 144' CARGO 1.5 tons GROUND CLEARENCE 14 inches Trailer holds 2 tons

These vehicles have optional electric equipment standard for off the Fringe Travel. This equipment includes Halogen lights, radio, nav-comp, PA system, radar, and foldout solar chargers.



Bug 33

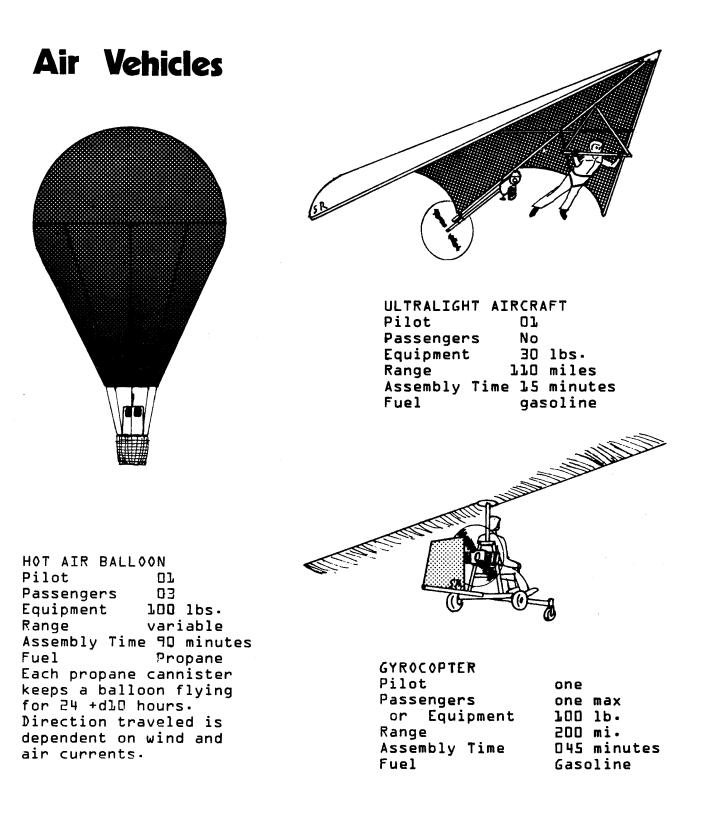
JAPANESE TANK 20 gal. MPG ENGINE Diesel 8E WHEELBASE RANGE 760 mi. 50' MAX SPEED 90 mph. WIDTH 44* 40: HEIGHT CREW 1-2 LENGTH 70' CARGE 400 lbs. GROUND CLEARENCE ll inches Trailer holds 900 pounds max.






CANADIAN TANK 75 gal. ENGINE Diesel MPG 18 WHEELBASE 105' RANGE 1350 mi. 941 MAX SPEED 45 mph. WIDTH 9.5' HEIGHT CREW 1-10 LENGTH 23.5' CARGO 3.5 tons **GROUND CLEARENCE 22 inches** Trailer holds 3 tons

The Russian Moskovi is airtight and equipped with its own atmosphere supply that lasts & hours for a crew of 4. The Bug and XR are anphibious.



Special vehicles include the Ultralight Aircraft and Gyrocoptor that can be hauled in a trailer.



A fold out solar cell blanket that recharges most rechargable batteries and equipment in db hours.

DISH RECHARGER

A 3 foot solar cell dish that recharges most electrical equipment in d4 hours. NICAD BATTERY PACKS

battery packs for most Rechargable equipment.

280K COMPUTER

With E-Prom packs and ROM cartridges, this briefcase sized computer contains a library of information on earth culture, language, and technology. It also contains It also contains a color printer technology. and the capability to reproduce documents and currency

GEIGER COUNTER	ELECTRIC FENCE KIT
PORTABLE RADAR	TV-RADIO MONITER
WALKIE TALKIE	GAS ANALYZER
PHOTO LAB	BASE STATION RADIO
METAL DETECTOR	SONAR

SURVIVAL

INFLATABLE BOAT	TENT 2 MAN
MESS KIT	SURVIVAL KNIFE
ROPE	MULTI KNIFE
CHAIN SAW	THERMAL SUITS
FIRE EXTINGUISHER	RATION PACKS
STEREO	TOOL KIT
CAMERAS / FILM	FISHING TACKLE
SCUBA EQUIPMENT	BACKPACKS
SLEEPING BAGS	MOSQUITO NETTING
BINOCULARS Paint	TELESCOPE
CLIMBING GEAR	LANTERNS
WRIST WATCH	SUNGLASSES
MAKE UP	SKI EQUIPMENT
LOG BOOKS	BUCKETS
PLASTIC SHEETS	FOLDING TABLE
PROPANE STOVE	FOLDING CHAIRS
SHOVELS	AXES
CHAIN	CANDLES
MACHETTE	LOCKPICK KIT
SURVEYING EQPT-	JERRY CANS
MARKER FLAGS	VEHICLE PARTS

MEDICAL

DOCTORS FIELD KIT

Contains Antitoxins 1 to 10, antibotics, bandages, and general light emergency gear. A second kit contains a more complete line of antibotic specifics, and more unusual drugs. This kit contains a full set of surgical instruments and anesthetics for humans and animals.

PURIFICATION TABLETS GAS FILTERS LIGHT VAC SUIT SOIL TEST KIT SMALL ANIMAL CAGES SPECIMEN BOTTLES

WEAPONS Weapons are variable by the GM. You may wish to be well equipped or arm lightly.

GRENADES SIGNALING DEVICES DEMO PACK SHOTGUNS SMOUDZ SHIELD

RIFLES WEAPON CLEANING KITS HANDGUNS HEAVY WEAPONS KNIVES HELMET

UNIFORMS


In Fringeworthy the character has the choice of clothes. The UN recommended wearing apparel is a generalized design consisting of pants, shirt, boots, jacket, hat, and gloves. This uniform can be dismantled and rebuilt to any cultural style. Colors include white, brown grey, and sand.

Food

FOOD VALUES

Value of food in ounces or cups if in liquid form

BREADS Hard Rolls Cake	1.00 1.00	Chili ⊅og Ham on Rye	00.E
Biscuts	1.00	Bologni	2.00
White	0.50	Peanuts	1.00
Wheat	0.75	Ham	1.00
Cookies	0.50	Hamburger	2.00
Soda Crackers	1.00	Steak	2.50
Doughnuts	2.00	Chicken	1.50
Oatmeal	1.00	Eggs	• 50
Pancake	1.00	Bacon	1.50
Cinnamon Roll	1.50	Tuna	2.00
FRUITS	0.50	Fish	1.00
Ørange	1.00	Beef Pie	3.50
Raisins	0.50	Sardines	1.00
Apple	1.00	Chile	3.00
Peaches	1.00	Lobster	2.00
Yogurt	1.50	LIQUIDS	
Pineapple	1.00	Canned pop	0.50
CANNED		Milk	2.00
Peaches	1.50	Beer	1.50
Pineapple	2.00	Wine	1.00
Spaghetti	2.50	Booze, most	0.50
Potato Salad	1.50	Scotch	3.00
Beets	1.50	Brandy	3.00
Corn	1.50	Rum	3.00
Vegetables	1.00	Maple Syrup	1.00
HAIN DISH		Hot Chocolate	1.50
Liverwurst	2.50	Butter	1.00
Egg Salad	5.00	Chocolate	3.00
Turkey	2.50	RATIONS	
Tuna Salad	3.00	Liquid	5.00
Hot Dog	2.00	Cake	2.50
Creamed Beef	3.50	Meal Pack	8.00



Alternate Worlds

Creating the alternate worlds necessary to play Fringeworthy is the hardest task confronting the GM. In the hope of aiding the GM in this area we have listed below the first eight alternates from the first playtesting campaign. Always bear in mind that all of these worlds must remain accessible to the GM in case the players decide to reenter one sometime in the future.

I. Somewhere in the remote history of this world the sun captured a wandering stary drastically changing the solar system in the process. The earth in this alternate has moved closer to the sun and in fact has an extra sun in it's sky. The first and only IDET member to enter through the warp was lucky to return a few moments later with only a severe sunburn.

II. In this world the British empire never dwindled. In fact it had continued to expand until it consisted of a sizable portion of the world. The ring station which the first team stepped out of was located in the colonial Americas where the technology is circa 1870s and thoughts of rebellion against the British Crown are once again growing.

III. This third alternate was quickly found to be the city of Chicago buried under almost a mile of glacial ice. The last records fopnd in the city showed that the ice had overtaken it around 1957 A.D. The site is now the location of a semi-permanent IDET scientific base.

IV. The fourth portal warp opened into a semi-rural area of Minnesota in the United States. The first all American team to step through found a world of conquered people under the rule of a harsh communistic government. They returned with their report after only minor incidents. The next team was not as lucky.

V. The first team to this world stepped out of a full ring station into a world that had been shattered by war. Investigation showed that this had probably been a minor home world of the Tehrmelern. It was here that the Mellor were first encountered. There were few survivors.

VI. Stepping out of a solid ring the first team to enter here found a small, easily circumnavigated world that apparently had only one exit. This was the first of many artificial universes known as "pocketstops." Several interesting objects were found in this world which was later identified as having an earth origin. This garbage dump of material from other worlds is suspected to be still pulling people and objects from the close alternate earths.

VII. A portal warp leads one into a dense rain forest where one can easily lose sight of the warp. The indigenous savages killed all but two of the first IDET investigation. VIII. This world is taken out of Earth's past. The portal ring lets one into a large building{lodge?} that extends into an immense pine forest. Once thought to be a hunting lodge the world is inhabited by large furry humanoids and dinosaurs.

"SOME WHERE BETWEEN HEAVEN AND HELL IS THE FRINGE" Hatsumi

The Fringes are taken for granted or considered a waste of taxpayers money by the press. They fail to see the spinnoffs and the apparent world peace that began after the Antarctic ring station was discovered. Now even as I lecture to you, a thousand researchers are finding new ways to improve the lot of mankind with technologies secured from those useless portals to the universe. Useless Portals?

Even if only one in a hundred thousand is able to travel the pathways, the cost is worth it.

Can we turn back now?

Humanity has inherited the stars from the Tehrmelern. We know about the Mellor, the spiders on Proxima, and the 9D closest worlds. Can we turn our back on the suffering on Alternate +7,7? Should we aid a plague ridden world that we can help without their knowledge? Do we shut the door on the responsibility of aid to needy cultures that may become extinct without us?

There is no turning back.

We are the Tehrmelern now.

The fringe as we have named it is a mixture of heaven and the horrors of any hell you could believe in.

I've lost good friends to the fringe and escaped death many times. I've known adventure that most men will never know.

Regardless of what the papers say. I'm going out there again.

I'm glad I was born Fringeworthy.

Col. Edward Powers "Portals and Pathways" lecture University of Michigan, May 1994

FRINGEWORTHY will be supported by a wide variety of playing aids, including; THE FRINGEWORTHY GM'S SHIELD WORLD LOG BOOKS ADVENTURE PACKS PORTALS AND PATHWAYS The quarterly book of new information and worlds.

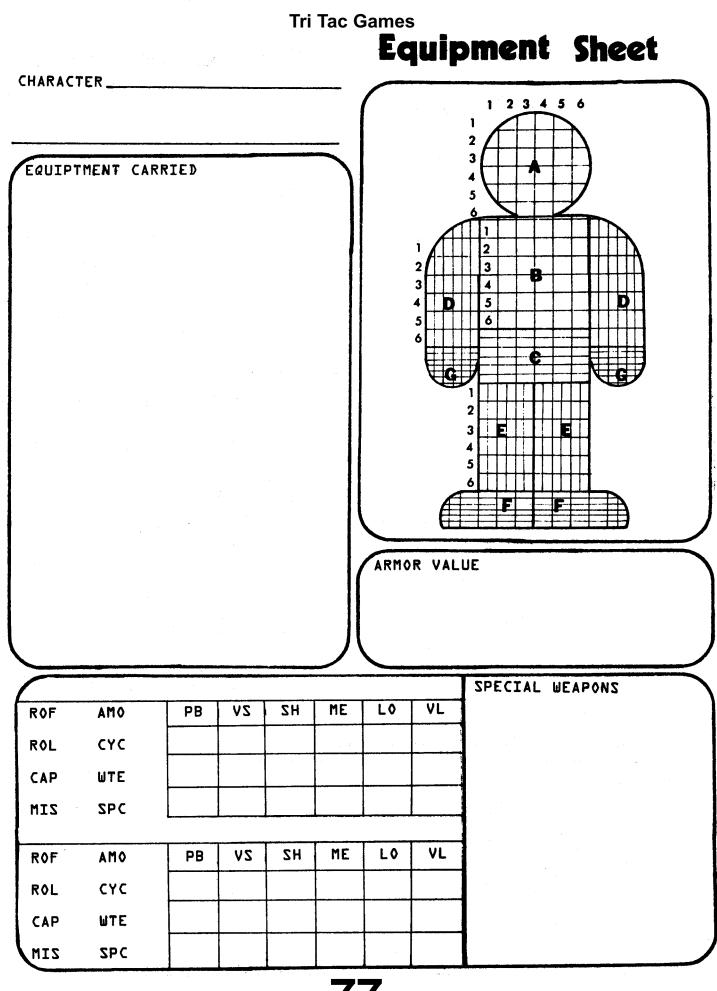
Look For WEIRDZONE, THE MELLOR ATTACK ON EARTH in November of 82.

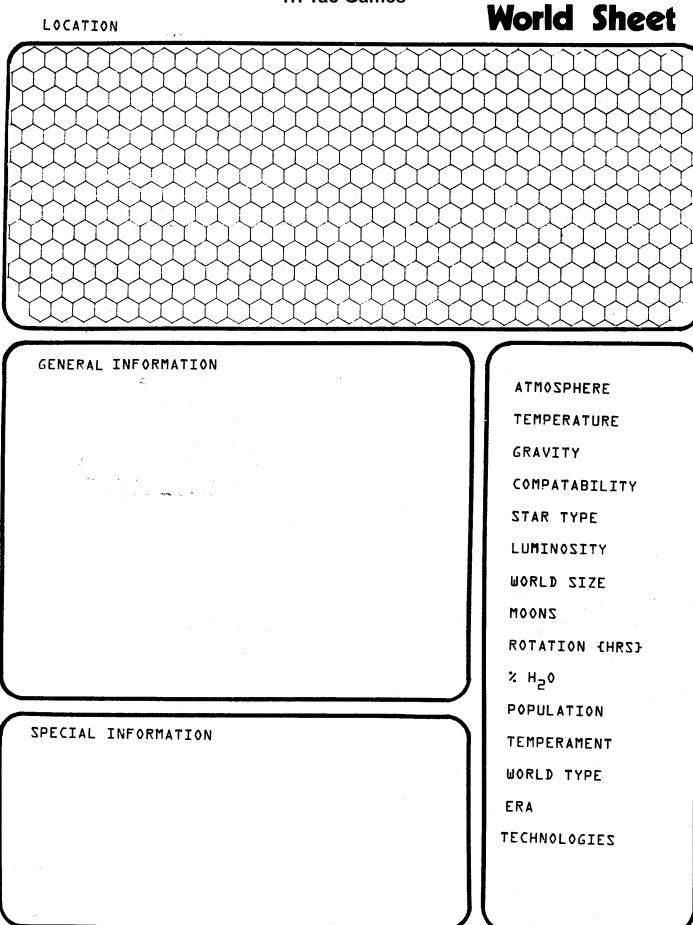
AMAGE		PLIER •50 0	S .75 l	•00 J	.25]	.50 l	.75 2	.00
l.		0],	ī ī	1 1		ב ב נו וויי	 2 E
2		0 N	J.	2	2 2	2	 ≫\$\$\$ 7	-
4 5	l L	2 2	3 3	4 5	5 6	ь 7	r 8 340	10
?	ŗ	3 3	5	7	8	10	12 14	1.4 1.6
8	2 E	4 ***		Å	10	12	<u>.</u> 5 🕬	20
10 11	2 2	5 5	7 8	10 11 \$##	13 13	15 16	17 19	55 55
12 13		500 E	9	13	16 17	19	22	28 26
14	E	7	70 70	1,4 345	50	21 24	24 26	32 32
16 17	4 4	8	75 75	16 17	51	25	29	34
19	4	9	14	19	23	58	33 35	38 40
50	5 S	10 38	15	20 20	25	30 31 31	36	44 44
23	5 5	11 11	16 17	22 23	27 28 30	33 34 38	38 40 4 1	44 46
25	ь.	75	18 18	25	31	37	43	50 52
5P 5P	. Ь Эмерикан	13 13	19	5P 5P	32	39 80	45 #2	S 4
28 29	7 7	14 14	57 57 57	85 P5	35 36	42 43	49 50 52	56 58
30 31	7	15	23	30 31	37 38	45 45	54	65
32 33	8 	16 8 16	24 24	32 8 6	40 ***	48	56 57	ьч Жана,
34 35	8 8	17 17	25 26	34 35	42 43	51 52	59 61	Ь8 70
36 37	9 9	18	27 27	з ь 37	45 45	5 5	64 54	74
а е Зача	9 *****	19	85 85	38 3 1	47	57	66 66	76 76
40 41	70 70	50 50	30 30	40 41	50 51	60 61	70 71	08 58
42 43	10	57 57	55 56	43	52 53	≫ ына ≪ ЬЧ	75 75	84 85
44 ###	11 ****	22 8 8	33 •••••••••••••••••••••••••••••••••••	44 845	55 S	ьь ••••	77	88
46 47	77 77	53 53	34 35	ᄖᄂ	57	69 70 72	08 58	92 94
45 49	15 15 75	24 24	36	49	Ы	73	85	98
50 51	12		37 56	50 \$ 5	P5	76	87	705
52 53	73 73	- 5P - 5P	99 39	52 53	65 66	78 79	19 59	104 106
\$ # 55	13	27	41	55	Ьð	82	96	110
56 57],4 	85 8 8	42 42	56 57		84 85	49	
58 59	<u>ጌ</u> 4 ጌ 4	29 29	43 44	58 59	57 73	87 88	101 103	116 118
50		31 31	45	ь 1 Бј	7Ь	91	105 105	755
52 63	15	ĪĒ	46	55 52	77	93	108 119	124 126
ын 64 65	16 16	92 32 32	48 48	64 65	80 81	96 97	113 115	730 759
₽3 ₩₩				∭ <mark>Б</mark> Б Б7	S 58 83	100	3 155 117	132 134
ьс Ба	17	34	51 51	ь А (с. 16)	85	102	119	136
16:31:000 70		35	52	70	87	105	755	140

Roll Origo Origo <tho< th=""><th>DAMAGE</th><th></th><th>PLIERS</th><th>5 {(0)</th><th>NTINU</th><th>ED} .25 l</th><th>.50 l</th><th>.75 2</th><th>.00</th></tho<>	DAMAGE		PLIERS	5 {(0)	NTINU	ED} .25 l	.50 l	.75 2	.00
1/2 1/2 1/2 1/2 1/2 1/2 1/2 1/2 1/2 1/2 1/2 1/2 1/2 1/2 1/2 1/2 1/2 1/2 1/4 1/4 3/7 5/5 7/4 9/2 1/2 1/2 1/2 1/2 1/4 3/7 5/5 7/5 9/7 1/1 1/2 1	ROLL].25 U	-58 0						
$ \begin{array}{cccccccccccccccccccccccccccccccccccc$									
74 16 37 55 74 92 112 133 150 75 16 37 55 75 93 112 131 150 76 17 38 57 77 15 134 154 154 76 17 38 57 77 16 115 134 154 76 17 38 57 77 17 135 134 154 76 17 38 58 78 78 16 128 144 145 80 20 40 60 60 101 121 141 142 83 20 41 62 63 103 124 144 144 83 22 83 84 84 161 130 152 174 84 21 43 64 64 107 129 150 172 84 22 44 64 710 112 133 155 176 </td <td></td> <td></td> <td></td> <td></td> <td>23</td> <td></td> <td>107</td> <td>127</td> <td>194</td>					23		10 7	127	194
12 13 14 17 17 13 15 13 15 15 76 19 36 57 77 16 115 134 154 76 19 37 58 73 46 116 136 136 80 20 40 60 60 100 120 140 140 81 20 40 60 60 100 121 141 142 83 20 41 62 103 124 145 146 84 21 43 64 66 107 127 150 172 85 23 42 43 64 111 133 155 174 86 21 43 64 111 133 155 176 87 22 44 64 111 133 155 176 88 88 <td< td=""><td>74</td><td></td><td></td><td></td><td></td><td>•</td><td></td><td></td><td></td></td<>	74					•			
77 19 36 57 77 76 117 136 136 74 19 37 58 73 76 117 136 136 80 20 40 60 80 100 120 140 140 81 20 40 60 80 100 121 141 142 83 20 41 63 103 124 145 146 84 21 42 53 63 103 124 145 146 84 21 43 65 106 130 152 174 84 84 84 111 133 155 174 84 84 84 111 133 155 174 84 84 84 111 133 155 174 84 84 84 111 133 155 174 84 84 84 111 133 141 144 84		10 10				45		133	152
12 13 24 34 37 24 36 126 140 140 11 12 141 12 141 121 141 142 12 14 12 141 122 141 142 12 141 12 141 121 141 142 13 20 41 12 131 124 145 144 14 14 14 14 143 124 144 144 14 14 14 143 155 174 15 14 14 144 144 145 147 146 14 14 14 143 133 155 174 14 14 144 143 133 155 174 12 13 13 133 155 174 14 14 143 133 155 174 14 14 144 144 144 144 14 147 </td <td>77</td> <td></td> <td></td> <td></td> <td></td> <td></td> <td></td> <td></td> <td></td>	77								
60 20 40 60 60 100 121 141 162 81 20 40 60 61 101 121 141 162 82 20 41 62 63 103 124 144 164 84 21 42 63 65 106 127 148 147 85 23 43 64 86 107 129 150 177 86 21 43 64 86 130 152 177 87 22 44 66 70 112 135 157 180 90 22 44 64 71 113 133 154 142 91 23 45 67 710 112 135 157 160 93 23 45 77 70 112 135 142 144 93						- 58	1.1.8	138	355
B2 CC B2 B2 B2 B2 B2 B3 B4 B4<	80	05	40			100			
b3 20 41 b2 b3 b4 105 124 147 1b3 b5 21 42 b3 64 107 127 148 127 b5 21 43 b4 65 107 127 148 127 b7 21 43 b4 64 107 127 148 127 b7 21 43 b5 174 121 133 155 174 b7 22 44 b6 70 112 133 155 174 b1 22 44 b1 67 121 133 155 140 12 23 45 97 116 137 122 164 13 23 44 77 13 120 144 163 192 14 23 47 147 191 123 144 137 148				*********************		102	123	143	Second and the second
37 27 10 127 148 370 Ab 21 43 64 85 105 127 148 370 A7 21 43 65 A7 108 130 132 134 137 A7 22 44 66 A1 133 135 174 A8 22 44 64 A1 133 134 155 176 A0 22 44 69 92 115 136 161 164 A3 44 69 92 115 137 141 142 166 A3 47 71 95 116 144 147 149 A4 72 97 122 144 171 195 A7 49 73 98 122 147 171 195 A7 103 123 146 172 194 106	83	20							
Bb 21 43 64 66 107 129 150 174 B1 21 43 65 87 108 130 152 174 B2 44 64 84 130 155 176 G0 22 45 67 90 112 133 155 176 G0 22 45 67 90 112 133 155 176 G1 22 45 67 90 112 133 157 180 G2 23 46 69 91 161 139 162 164 G3 23 47 71 95 164 142 164 171 194 G4 24 47 73 98 122 144 164 273 193 G4 24 47 74 99 123 144 164 204									
ar br br <th< td=""><td></td><td></td><td></td><td>64</td><td>86</td><td></td><td></td><td></td><td></td></th<>				64	86				
85 22 44 66 87 112 135 155 176 90 22 45 67 90 112 135 135 136 92 23 46 67 92 115 138 134 144 93 23 46 67 92 116 137 141 144 144 93 23 46 67 93 116 137 141 144 146 93 23 47 71 95 118 142 166 170 94 47 73 98 122 147 171 196 94 47 73 98 122 147 171 196 101 25 50 75 101 124 151 176 202 102 25 51 76 102 127 153 178 204 101 25 56 78 104 130 157 163 210									
9D 22 45 67 9D 112 135 157 160 91 123 134 134 134 134 134 134 92 93 45 69 92 115 138 161 164 93 23 45 69 93 116 142 166 166 94 23 47 71 95 118 142 166 190 94 24 48 72 95 126 144 168 190 97 24 49 73 98 122 147 171 171 174 98 24 49 73 98 126 127 173 174 204 97 24 49 74 99 123 145 174 204 101 25 57 101 126 151 126 206 <tr< td=""><td></td><td></td><td></td><td>ЬЬ</td><td>89</td><td>777</td><td>133</td><td>155</td><td>178</td></tr<>				ЬЬ	89	777	133	155	178
23 46 67 92 115 138 161 164 93 23 46 69 93 116 137 162 166 94 23 47 71 95 118 142 164 166 91 24 48 72 95 128 144 164 173 91 24 48 72 95 128 144 144 144 93 24 47 73 98 122 147 171 195 94 24 47 74 97 123 146 173 200 101 25 50 75 101 126 151 175 202 102 25 76 102 127 153 176 204 104 25 77 103 126 131 157 163 210 104 26 <td>90</td> <td>52</td> <td></td> <td></td> <td></td> <td></td> <td></td> <td></td> <td></td>	90	52							
93 23 46 69 93 116 137 141 144 144 95 23 47 70 94 147 141 144 146 95 23 47 71 95 118 142 164 144 164 192 94 24 49 72 94 121 144 164 192 97 24 49 73 98 122 144 164 173 198 98 24 49 74 99 123 148 173 198 101 25 50 75 101 124 151 176 204 102 25 50 75 101 121 157 163 210 104 24 53 80 107 131 157 143 210 105 24 53 80 107 131 157 143 214 106 27 54 81 104							138		
95 23 47 71 95 118 142 166 170 96 24 48 72 95 120 144 168 172 97 24 49 73 98 122 144 148 148 144 173 196 98 24 49 74 99 123 148 173 196 101 25 50 75 101 126 151 176 204 102 25 51 76 102 127 153 178 204 103 25 77 103 128 157 163 210 104 26 52 78 105 131 157 163 210 105 25 74 104 130 155 162 214 108 27 54 81 104 135 162 189 214 108 27 54 81 104 137 165 16	93	23							
qL 24 48 72 9L 120 144 168 192 77 24 49 72 92 121 145 146 192 98 24 49 73 98 122 144 173 198 99 24 49 74 91 123 148 173 198 101 25 50 75 101 126 151 176 202 102 25 51 76 102 127 133 140 206 104 26 52 78 105 131 157 163 210 105 26 52 78 105 131 157 163 214 108 27 54 101 133 160 167 214 108 27 54 31 133 141 143 222 108 2	~~~~~~~~~~~~~~~~~~~~~~~~~~~~~~~~~~~~~~~								190
78 24 49 73 98 122 147 171 196 99 24 49 74 99 123 148 173 196 101 25 50 75 101 126 151 176 202 102 25 51 76 102 127 153 178 204 104 25 51 76 102 127 153 178 204 104 25 52 78 104 130 155 163 210 104 25 52 78 105 131 157 163 210 105 25 74 107 133 160 167 214 108 27 54 81 107 133 160 167 214 108 27 55 83 111 136 164 147 222 113 28 57 65 111 137 165 147 224		24	48	72	96	750			
90 24 49 74 99 123 148 173 194 101 25 50 75 101 124 151 176 200 102 25 51 75 101 124 151 176 200 102 25 51 76 102 127 153 178 201 102 25 52 78 105 131 157 143 208 104 26 52 78 105 131 157 143 214 105 24 53 80 107 133 160 167 214 108 27 54 81 103 344 143 141 214 108 27 54 81 107 145 144 147 27 224 110 27 55 83 111 136 146 147									
IOI 25 50 75 IOI 124 153 176 204 102 25 51 76 IO2 127 153 178 204 104 26 52 78 IO4 30 155 142 208 104 26 52 78 IO4 131 157 143 210 106 25 74 107 133 140 167 214 107 26 53 60 107 133 140 167 214 108 27 54 61 108 135 143 141 168 214 108 27 54 61 108 135 143 141 168 214 108 27 55 83 111 138 144 145 144 222 114 28 57 65 114 142 171 149 223 113 28 56 87 115 143	•			74	99	753	148	143	786
102 25 51 76 102 127 153 178 204 103 25 51 76 104 130 155 180 206 105 26 52 78 105 131 157 183 210 106 26 53 80 107 133 160 187 214 106 27 54 81 107 133 160 187 214 108 27 54 81 107 133 160 187 214 108 27 54 81 107 133 160 187 214 108 27 54 81 107 133 160 187 214 108 27 55 82 110 137 165 197 220 111 27 55 83 111 136 164 194 222 112 28 55 114 142 171 197 204	**********								
113 25 113 328 129 120 206 104 26 52 78 105 131 157 183 210 105 25 52 78 105 131 157 183 210 106 26 53 97 105 131 157 183 214 107 25 53 80 107 133 160 187 214 108 27 54 81 108 135 162 187 214 108 27 54 81 108 135 162 187 214 108 27 54 81 108 135 165 192 220 111 27 55 82 110 137 165 174 228 111 28 57 85 114 142 171 197 226 114 28 57 85 114 142 171 197 228			51			752			
105 26 52 76 105 131 157 163 210 106 24 13 94 106 132 157 163 214 107 26 53 60 107 133 160 167 214 108 27 54 61 108 135 162 168 214 100 27 54 62 110 137 165 192 220 111 27 55 62 110 137 165 192 220 112 27 55 63 111 138 166 194 222 113 26 56 64 113 141 169 197 226 114 28 57 65 114 142 171 197 226 114 28 57 65 114 142 171 293 232 115 164 57 68 71 171 146 173	113	25	- 5			358			
105 105 107 26 53 80 107 133 160 167 214 106 27 54 61 106 135 162 189 214 108 27 54 61 106 135 162 189 214 100 27 55 62 110 137 165 194 220 111 27 55 63 111 136 164 194 222 112 26 55 63 111 136 164 194 222 113 26 56 64 113 141 169 197 226 114 28 57 65 114 142 171 199 226 114 28 57 65 117 146 177 201 234 116 29 58 67 117 146 177 204 234 116 29 59 89 119 148					-				
10.6 27 54 61 10.6 135 162 1.89 21.6 10.7 27 55 62 110 137 1.65 192 220 111 27 55 63 1.11 138 1.64 194 222 112 27 55 63 1.11 138 1.64 194 222 113 28 56 64 1.13 1.41 1.64 194 222 114 28 57 65 1.14 1.42 1.71 1.97 226 114 28 57 65 1.14 1.42 1.74 203 232 114 28 57 65 1.14 1.45 1.74 203 232 115 29 58 67 1.17 1.46 1.75 204 234 117 29 58 67 1.17 1.46 1.75 204 234 120 30 60 90 120 150 1.60<				N	106	132	157	185	
100 17 54 12 101 137 165 192 220 110 27 55 62 110 137 165 192 220 111 27 55 63 111 136 166 194 222 112 28 56 64 113 141 169 197 226 114 28 57 65 114 142 171 199 226 114 28 57 65 114 142 174 203 232 116 29 58 87 115 143 147 203 232 117 29 58 87 117 146 175 204 234 120 30 60 90 120 150 140 210 240 121 30 60 90 120 150 140 213 244 123 30 61 92 153 164 213 244 </td <td></td> <td></td> <td></td> <td></td> <td></td> <td></td> <td></td> <td></td> <td></td>									
110 27 55 A2 110 137 165 142 220 111 27 55 A3 111 138 166 144 222 112 28 56 64 113 141 169 197 226 114 28 57 65 114 142 171 197 228 114 28 57 65 114 142 171 197 228 114 28 57 65 117 146 175 204 234 116 29 58 67 117 146 175 204 234 117 29 58 67 117 146 175 204 234 120 30 60 90 120 150 180 200 236 123 30 61 91 122 152 183 213 244 123 30 61 91 122 155 164 213							163	140	21 A
113 28 54 142 141 169 197 226 113 28 56 64 113 141 169 197 226 114 28 57 65 114 142 171 199 228 114 28 57 65 114 142 171 199 228 114 28 57 65 117 146 175 204 234 116 29 58 67 117 146 175 204 234 117 29 58 67 117 146 175 204 234 118 29 59 89 119 148 177 206 236 120 30 60 90 120 150 180 213 244 123 30 61 91 123 153 184 215 244 124 31 62 93 125 156 167 218 250 <	110		-						
113 28 56 84 113 141 169 197 226 114 28 57 85 114 142 171 199 228 114 28 57 85 114 142 171 199 228 116 29 58 87 116 145 174 203 232 117 29 58 87 117 146 175 204 234 118 29 58 87 117 146 175 204 234 117 29 58 87 117 146 175 204 234 119 29 59 89 119 148 177 206 236 120 30 60 90 120 150 180 210 240 121 30 61 91 122 152 183 213 244 123 30 61 91 122 152 183 217									
114 16 17 16 13 143 174 203 232 116 29 58 67 116 145 174 203 232 117 29 58 67 117 146 175 204 234 117 29 58 67 117 146 175 204 234 119 29 59 69 117 146 175 204 234 120 30 60 90 120 150 180 210 240 121 30 60 90 121 151 141 242 122 30 61 91 122 152 163 214 244 123 30 61 92 123 153 164 215 246 124 31 62 93 125 155 167 218 250 125 31 62 93 125 155 167 268 250 <td>113</td> <td>85</td> <td>56</td> <td>84</td> <td>113</td> <td></td> <td></td> <td></td> <td></td>	113	85	56	84	113				
116 29 58 87 116 145 174 203 232 117 29 58 67 117 146 175 204 234 118 29 59 69 117 146 175 204 234 119 29 59 69 119 146 176 208 238 120 30 60 90 120 150 180 210 240 123 30 60 90 120 150 180 210 240 123 30 61 91 122 152 183 213 244 123 30 61 92 123 153 184 215 246 124 31 62 93 125 185 166 217 246 125 31 62 93 125 155 167 218 250 125 31 62 93 125 155 167 218	114	85	57 ******	85 Somess					
114 24 54 45 147 177 204 234 119 29 59 89 119 148 178 204 236 120 30 60 90 120 150 180 210 240 121 30 60 90 120 150 180 210 240 123 30 61 91 122 152 183 213 244 123 30 61 91 122 153 184 215 246 123 30 61 92 123 153 184 215 246 123 30 61 92 123 155 184 213 244 123 30 61 92 123 155 184 213 246 124 31 63 94 136 157 189 220 252 126 31 63 94 126 160 192 224 256 </td <td></td> <td>29</td> <td>58</td> <td>87</td> <td></td> <td>1,45</td> <td>174</td> <td>E02</td> <td>535</td>		29	58	87		1,45	174	E02	535
119 29 59 89 119 148 178 208 238 120 30 60 90 120 150 180 210 240 121 30 60 90 121 151 181 211 240 122 30 61 91 122 152 183 213 244 123 30 61 92 123 153 184 215 244 123 30 61 92 123 153 184 215 244 123 30 61 92 123 155 184 215 244 123 30 61 92 123 155 184 217 246 125 31 63 93 125 164 167 216 257 126 31 63 94 126 160 192 224 256 127 32 64 96 126 193 227 260	117	29	58		117	146	175	204	
120 30 60 90 120 150 180 210 240 121 30 60 90 121 151 161 211 240 122 30 61 91 122 152 163 213 244 123 30 61 92 123 153 184 215 244 123 30 61 92 123 153 184 215 244 123 30 61 92 123 153 184 215 246 124 31 62 93 125 156 187 218 250 125 31 63 94 156 157 189 220 252 126 31 63 94 126 160 192 224 256 127 32 64 96 128 160 192 224 256 129 32 64 96 129 161 193 226				89	119	1,48	178	805	865
122 30 61 91 122 152 163 213 244 123 30 61 92 123 153 164 215 246 124 31 62 93 125 155 164 215 246 125 31 62 93 125 155 167 218 250 125 31 63 94 136 157 169 220 252 127 131 63 94 136 157 169 220 252 127 131 63 94 136 157 169 224 256 129 32 64 96 129 161 193 225 256 130 32 65 97 130 162 195 227 260 131 32 65 98 131 163 196 231 264 132 33 64 99 132 165 198 231	150				120			210	240
123 30 61 92 123 153 184 215 246 124 31 62 93 125 155 186 217 246 125 31 62 93 125 156 187 218 250 126 31 63 94 136 157 189 220 252 127 31 63 94 136 157 189 220 252 128 31 63 94 136 157 189 220 252 129 32 64 96 129 161 193 225 256 129 32 64 96 129 161 193 227 260 131 32 65 97 130 163 196 237 260 132 33 65 97 130 163 196 231 264 133 34 164 91 133 165 196 231					155	152	183	573	244
125 31 62 93 125 156 187 218 250 126 31 63 94 136 157 189 220 252 127 13 63 94 136 157 189 220 252 127 13 63 94 136 157 189 220 252 128 32 64 96 128 160 192 224 256 129 32 64 96 129 161 193 225 258 130 32 65 97 130 162 195 227 260 131 32 65 98 131 163 196 231 264 132 33 66 99 132 165 198 231 264 133 34 169 103 134 164 197 231 264 134 33 67 100 133 166 197 234	753	30	Ь]	92	1,23	153	ጌቆዓ	215	246
126 31 63 94 136 157 189 220 252 127 13 63 94 136 157 189 220 252 128 32 64 96 128 160 192 224 256 129 32 64 96 129 161 193 225 258 130 32 65 98 131 163 196 227 260 131 32 65 98 131 163 196 229 266 132 33 66 99 132 165 198 231 264 133 33 66 99 132 165 198 231 264 133 34 67 100 135 164 231 264 134 33 67 101 135 168 201 234 268 135 33 67 101 135 168 202 234 268						≱##3≷].5L			250
127 13 14 15 327 145 370 244 254 128 32 64 96 128 160 192 224 256 129 32 64 96 129 161 193 225 256 130 32 65 97 130 162 196 227 260 131 32 65 98 131 163 196 227 260 132 33 65 97 130 163 196 237 260 132 33 65 98 131 163 196 237 260 132 33 65 98 131 163 196 231 264 133 34 169 133 166 197 232 264 134 33 67 100 134 167 201 234 264 135 33 67 101 135 168 202 234 264	126	31	63	94	136	157	189	220	252
129 32 54 96 129 151 193 225 258 130 32 55 97 130 162 195 227 260 131 32 55 98 131 163 196 229 262 132 33 55 98 131 163 196 239 262 132 33 56 99 132 155 198 231 254 133 33 56 99 132 155 198 232 256 133 33 56 99 132 155 198 232 256 133 33 57 100 134 157 201 234 258 134 33 57 101 135 168 202 236 270 135 34 57 101 135 168 202 236 274 137 34 58 102 137 171 205 239	127				_ 1,2 27	្រុំ ដូតុំ 1.L.N	⊗ 3:58 ິ ງ.92	224	
130 32 15 97 130 142 195 227 260 131 32 65 98 131 163 196 229 262 132 33 65 98 131 163 196 229 262 132 33 65 99 132 165 198 231 264 133 33 64 99 132 165 198 232 266 133 33 67 100 134 167 201 234 266 134 33 67 100 134 167 201 234 266 135 33 67 101 135 168 202 236 270 136 34 167 101 135 168 202 236 272 137 34 68 102 137 171 205 239 274 136 34 69 103 138 172 207 241	75J 752	35	64	96	158	լել	193	225	258
132 33 66 99 132 165 198 231 264 133 34 56 99 133 166 199 232 264 133 34 55 100 134 167 201 234 264 134 33 67 100 134 167 201 234 264 135 33 67 101 135 168 202 234 264 135 33 67 101 135 168 202 234 264 135 33 67 101 135 168 202 234 264 136 34 168 102 137 171 205 239 274 136 34 69 103 138 172 207 241 276 139 144 194 139 173 208 243 274	130	32	b 5	77	728	395			
133 34 55 44 133 146 144 232 264 134 33 67 100 134 167 201 234 264 135 33 67 101 135 166 202 234 264 135 33 67 101 135 168 202 235 270 135 34 67 101 135 168 202 236 270 136 34 168 102 137 171 205 239 274 136 34 69 103 138 172 207 241 276 139 144 194 137 173 208 243 274				99	735	յրջ	198	531	264
135 33 67 101 135 168 202 236 270 135 34 168 102 135 168 202 236 272 136 34 168 102 137 171 205 239 274 136 34 69 103 138 172 207 241 275 138 34 69 103 138 172 207 241 276 139 34 64 103 138 172 207 241 276 139 34 64 103 138 173 208 243 276	133	33	.	49	133	366	199	-232	266
135 34 18 102 145 170 204 236 172 137 34 68 102 137 171 205 239 274 136 34 69 103 138 172 207 241 276 138 144 69 103 138 172 207 241 276 139 144 64 104 134 173 208 243 274			67 17		134				
137 34 68 102 137 171 205 239 274 138 34 69 103 138 172 207 241 275 139 34 69 103 138 172 207 241 275		دد #34	ы (118			178	204	23A	272
134 I4 E4 104 134 174 208 243 278	137	34	68	105	_1,37	171	205		
					ם ביו 1 12 נו	םיע. דיע.			27A
									280

Tri Tac Games								
		FRINGENORTH						
CHARACTER NAME	RACE							
OCCUPATION	COUNTRY							
COMMAND								
		AGE SEX EXPERIENCE						
STR INT	THR							
CON WIS	D O D							
DEXLCK	ACC							
AGL C RZ	НРТ							
SKILLS	LEVEL	SKILLS	LEVEL					
· · · · · · · · · · · · · · · · · · ·								
			· · · · · · · · · · · · · · · · · · ·					
			<u> </u>					
	<u> </u>							
	-							
			·					
			· · · · · · · · · · · · · · · · · · ·					
			<u> </u>					
	·							

FRINGEWORTHY CHARACTER SHEET 🕝 1982 Tri Tac





FRINGEWORTHY INDEX

Because of the popularity of Many of the Tri Tac RPG's that have been out of print and the Requests by Gamers and Fans, Tri Tac Games has brought back the 1983 edition of the original **FRINGEWORTHY** INDEX in this PDF Format.

Fringeworthy ©1983 ©2001 by Richard Tucholka & Tri Tac Games

You are allowed to print this PDF for personal use but not for Resale. You may produce up to 12 copies of this book for your players. These files may not be transferred by any electronic media or on the Internet in any shape or form.

TRITAC GAMES.COM

Tri Tac Games

tritacgames.com tritacgamers.com tritacsystems.podbean

FRINGEWORTHY INDEX

A

Abdomen (hit locations), 58 Accuracy (ACC), 7 Accuracy Modifiers, 45 Agility (AGL), 6 Air Vehicles, 72 Alternate Notes Sheet, 6 BO Alternate Platform, 20, 21, 24 Alternate Worlds, 24, 74 Animal Attacks, 32 Animal Fast Kill, 55 Animals, 62 Antarctica, 16 Appendix, 64 Arm (hit locations), 58 Armor, 43 Armor Map, 7 BO Asphyxiation, 31 Atmosphere, 33

В

Bilingual Breakdown, 3 BO Blade Effects, 33 Blade Weapons, 67-69 Blast, 4 BO Body Hits, see Detailed Body Areas Bone Danage, 60 Bows, 53 Bug 33, 71 Burns, 34

С

Character Generation, 5 Character Sheet, 76 Character Stats, 6-7 Charisma (CRZ), 7 Charisma Use, 64 Chest (hit locations), 57 Clarifications, 2 B0 Constitution (CON), 6 Control Pylons, 22 Corrections, 2 B0 Corrosive Atmospheres, 33 Crystal Keys, 22 Crystal Use, 23

D

Damage animals, 32, 62 arrow, 53 asphyxiation, 31 atmosphere, 33 blade, 33 burns, 34 electrical 34 explosives, 54 exposure, 39 falling, 36 fire, 34 head, 35, 57 impact, 35 projectiles, 51 radiation, 36 shotgun, 52 starvation, 37 strength Related, 37 vehicle Impact, 39 Damage Multipliers, 75 Detailed Body Areas, 56-60 Dexterity (DEX), 6 Dice Rolls, 3 Difficulty Modifiers, 11-12 Difficulty Randomization, 11 Disease, 40-41 Doctor's Experience, 15 Doctor's Special Abilities, 15 Dodge (DOD), 7

Ε

Early Mellor, 30 Ed Powers Story, 2, 5, 10, 11, 13, 19, 35, 36, 37, 42, 43, 74, 3 B0 Electrical Damage, 34 Emree, 8 B0 Equipment, 73 Equipment Sheet, 77 Experience, 13 Explosions, 35 Explosive Damage, 54 Exposure, 39 Extra-Legal Skills, 9 \mathbf{F}

Falling, 36 Fast Kill, 55 Fire Damage, 34 Food, 73 Foot (hit locations), 59

G

Generation character, 5-7 skill, 8-9 technology world, 61 Great Mellor, 29 Grenades, 54 Gyrocopter, 72

Η

Hand (hit locations), 60 Handguns, 46-48 Head (hit locations), 57 Healing, 41 High Mellor, 29 Hit Locations, 56 Hit Points (HPT), 7 Hot Air Balloon, 72 Human Fast Kill, 55

Ι

Impact, 35
 vehicle, 39
Intelligence (INT), 6
Introduction, 1

L

Language, 10 Language +, 3 B0 Least Mellor, 28 Leg (hit locations), 59 Lesser Mellor, 28 Levels character, 13 medical, 15 of play, 31 skill, 11 Low Mellor, 28 Luck (LCK), 6

М

Machineguns, 49-50 Misfires, 51 Materials Needed, 2 Medical Skills, 14 Medium Mellor, 28 Mellor, 27 Abilities, 30 types, 28-29 Moskovi, 70

N

New Weapons, 2 BO Notes to the GM, 4 Notes on Mellor, 30

0

Other Than Human, 5 BO

р

Pathways, 21 Photocopying, 2 Platforms, 19-20 Platorm Mapping, 21 Portals, 17 Prime Platforms, 20 Projectile J, 2 B0 Projectiles, 51

R

Radiation, 36 Rifles, 48-49 Rocket Types, 1 B0

S

Shotguns, 50 Skills extra-legal, 9 generation, 8-9 levels, 11 medical, 14-15 types, 7 Slargs, 5 B0 Somers ATV, 71 Special Weapons, 53 Star Platforms, 20 Starvation, 37 Strength (STR), 6

,

•

Strength Related Damage, 37 Stun, 4 BO System Platforms, 20

Т

Technology, 65-66 Tehrmelern Worlds, 24 Temperament, 63 Terms, 2-3 Throw (THR), 7 Toxins, 38 Toxin Effects, 39 Transit Portals, 18 Transit Warps, 18

U

Ultralight, 72

v

Vehicles, 70-72 Vehicle Impact, 39

W

Weapon Information, 46 Weapons, 46-50, 67-69 Weaponsfire, 42, 44-45 Wind-Up, 5 B0 Wisdom (WIS), 6 World Generation, 61 World Sheet, 78 Wound Shock, 4 B0

XYZ

XM906 Explorer, 70

Portals to Infinity...

This games within this of portions and clinical with what nervors of portions and perturned what the crosses demonstration for ten what the Tennistern traveled and traded horing these loss of course

 $(\mathbb{R}^{1} \times \mathbb{N}^{1})$

intercolly contract teams situation to prosicheough the intercolly contract only one is one housens thousand costs into the transition onto the meth set. A descenarie worldwide as in a loss regulate the high allowed the property of the beginning description of a loss block with the set property of the gates the world press names frames. They come here every talk of the and outson, the volume the output of property. The provide the volume the set of the output of the property talk of the set of the set of the output of the property of the set of the set of the output of the property of the set of the set of the set of the output of the property of the set of the set of the set of the output of the property of the set of the set of the set of the output of the property of the set of the set of the set of the set of the output of the property of the set of the set of the set of the output of the set of the output of the set of the