

### INTRODUCTION

INCOMING

MESSAGE

SEND

SAVE

CANCEL

DELETE

1

#### Introduction

#### Lord Brewer,

As per your request, I have completed a basic survey and comparative analysis on the current state of military research and development across the Alliance and abroad. I have included with this a gamut of similar reports by non-Defiance sources for you to review at your leisure, my duke, though the document immediately attached to this message reflects the highlights of our own inhouse survey. As ever, of course, this should not be regarded as a full and complete analysis, if only because there can be hundreds of prototype projects underway across the realm by our own facilities and those of our competitors.

With the above in mind, I submit a total of thirteen unique new military unit designs that are currently being tested by our own engineers, and those of several close competitors. It is interesting, of course, to see how—even as we all recover from the horrific damage of the Jihad—the arms race that has raged since the tech renaissance of the 3030s and 3040s continues to play itself out. The Jihad has only exacerbated this, in fact, since the salvage from various Word of Blake assaults and occupations has actually served to spread otherwise proprietary technologies across the Inner Sphere and Periphery. (Worth noting, by the way, even "boondock worlds" and the Periphery have seen tech surges of late, a trend we simply cannot ignore.)

Although the war still rages on our borders, and the political machines of Devlin Stone and the other state leaders are in overdrive about the post-Blake Protectorate, I know you would agree that Defiance will remain the dominant player in heavy military technology for the Lyran state. There can be no doubt that further exploring the cutting edge of the new and recovered weapons and defensive systems of today can only improve our standing with the Archon and his efforts to rebuild the armed forces.

Ever at your service,

—Asst. Director Edgar McKinnley, Defiance Industries, 18 November 3080

### INTRODUCTION

### HOW TO USE THIS BOOK

The 'Mechs, combat vehicles, and fighters described in *Experimental Technical Readout: Steiner* provide players with a sampling of the various custom designs that have arisen in the technical divisions of the military manufacturers of the Lyran Alliance. The designs featured in this book reflect limited-run prototypes and "one-offs" that have yet to reach full factory production—and most likely never will.

The rules for using 'Mechs, vehicles and fighters in *BattleTech* game play can be found in *Total Warfare*, while the rules for their construction can be found in *TechManual*. However, the experimental nature of these designs also draws upon the Experimental-level rules presented in *Tactical Operations*. Thus, none of the units featured in this volume are considered tournament legal, and their use in introductory games is discouraged. Furthermore, the extreme rarity of these machines is such that none of them should occur in a BattleTech campaign as a chance encounter, but the capture or destruction of any one of these prototypes could be potential objective for *BattleTech* scenarios, tracks and role-playing adventures.

### CREDITS

Project Development Herbert A. Beas II Development Assistance Randall N. Bills BattleTech Line Developer Herbert A. Beas II Assistant Line Developer Ben H. Rome Primary Writing Herbert A. Beas II Production Staff Cover Design and Layout Ray Arrastia Illustrations **Doug Chaffee** Brent Evans Duane Loose Justin Nelson Matt Plog Brian Snoddy Franz Vohwinkel **Record Sheets** Rav Arrastia Joel Bancroft-Connors "BV Smasha!" Sebastian Brocks Christopher "Chunga" Smith "Techno Wizard" Jason Tighe BattleTech Logo Design Shane Hartley, Steve Walker and Matt Heerdt

Factchecking/Playtesting: Joel Bancroft-Connors, Roland "ColBosch" Boshnack, Joshua "NCKestrel" Franklin, William "Mad Capellan" Gauthier, Keith "Xotl" Hann, Johannes "jymset" Heidler, Daniel "DarklSI" Isberner, Chris "Alexander Knight" Marti, Luke "Jellico" Robertson, Chris "Chunga" Smith, Peter Smith, Chris Wheeler, Patrick Wynne.

**Special Thanks:** Herbert Beas would like to thank all of the freelancers, fact-checkers, and playtesters, and the Catalyst Game Labs staff who help make these are the rest of the BattleTech game line possible—as well as the fans, without whom, all of this would be for nothing. And a big thanks, as ever, to the understanding woman who still lets him to this job after all these years of chaos and struggle: Beckie J Beas. (Oscar, Annie, Meggie, Blaze, and Kurita—as well as the canine, Logan—approve this message.)



**Under License From** 



©2011 The Topps Company, Inc. All Rights Reserved. Experimental Technical Readout: Steiner, Classic BattleTech, BattleTech, BattleMech, Mech and the Topps logo are registered trademarks and/or trademarks of The Topps Company, Inc., in the United States and/or other countries. Catalyst Game Labs and the Catalyst Game Labs logo are trademarks of InMediaRes Productions, LLC.

CAT35XT007



trader

INCOMING

MESSAGE

SEND

SAVE

CANCEL

DELETE

# **STO-6X STILETTO**

Field Testing Summation: Prototype STO Refit Producer/Site: Coventry Metal Works, Coventry Supervising Technician: Dr. Johann Schmidt Project Start Date: 3078

#### **Non-Production Equipment Analysis:**

Supercharger BattleMech Turrets (Shoulder) **Bloodhound Active Probe** 

#### **Overview**

Coventry Metal Works' experimental redesign of the Stiletto light 'Mech is clearly intended to develop a machine with enhanced speed, survivability, and adaptability to a fluid battlefield. Based directly on the STO-4A's chassis, the so-called 6X prototype employs a standard 245-rated fusion engine instead of the VOX 280 Light plant of the base machine. Though this sacrifices a little over 10 kilometers of ground speed per hour at a normal cruise, Coventry's engineers added a supercharger that can provide sprints up to 151 kilometers per hour.

More noteworthy, however, are the radical structural changes that make the 6X instantly recognizable in combat. Dropping the centerline LRM launcher, and trading in the Streak SRM launchers for ammo-free extended-range lasers mounted in twin barreled shoulder turrets, this Stiletto gains the benefits of unlimited weapon endurance, improved medium-range punch, and a field of fire that enemy targets will find almost impossible to evade. In addition, this configuration allowed for the adaptation of fully actuated arms and hands, which enables this 'Mech to engage in close guarters combat or even to help haul cargo.

As a final feature, the 6X *Stiletto* trades in its Guardian ECM suite for a state of the art Bloodhound Active Probe. Although this removes the defensive benefits of electronic countermeasures, it provides this new *Stiletto* prototype with the ability to penetrate these same countermeasures and spot hidden enemy units before they can spring an ambush. While this makes the Stiletto a more powerful scout, some test pilots and tactical advisors have suggested that the trade-off robs the machine of its ability to "break" hostile C<sup>3</sup> networks—a trait found particularly useful during the fires of the Jihad.

Even allowing for the sophisticated electronics of the Bloodhound probe, virtually all of the systems employed on the Stiletto 6X have proven ready for widespread production, and it appears as though Coventry Metal Works is considering a full-scale run of the new 6Xs for general sale. At this time, however, the two lances already completed have been restricted to Coventry's test ranges.

#### Type: Stiletto

Technology Base: Inner Sphere (Experimental) Tonnage: 35 Battle Value: 1,192

Equipment	
Internal Structure:	

Equipment			Mass
Internal Structure:	Endo St		2
Engine:	245		12
Walking MP:	7		
Running MP:	11 [14	1]	
Jumping MP:	0		
Heat Sinks:	10 [20	)]	0 🚺
Gyro:			3
Cockpit:			3
Armor Factor (Ferro):	116		6.5
	Intern	al Armo	or St
	Structu	ire Valu	e 🕅
Head	3	9	<b>N</b> P
Center Torso	11	16	
Center Torso (rear)		5	
R/L Torso	8	12	RAAT
R/L Torso (rear)		4	
R/L Arm	6	12	SPILL
R/L Leg	8	15	
-			
Weapons and Ammo	Location	Critical	Tonnage
2 ER Medium Laser*	RT	2	2
BattleMech Turret	RT	1	.5
(Shoulder)			
Bloodhound Active Probe	RT	3	2
Supercharger	СТ	1	1.5
2 ER Medium Laser*	LT	2	2
BattleMech Turret	LT	1	.5
(Shoulder)			6
			, 10°
Notes: *Mounted in Battle	Mech Turrets	(Shoulder)	
			$\langle \rangle$
			M



## **STH-5X STEALTH**

Field Testing Summation: Custom STH Hybrid Refit Producer/Site: Blue Shot Weapons, Loxley Supervising Technician: Dr. Heinrich Schultz Project Start Date: 3076

#### Non-Production Equipment Analysis:

Composite Structure Chameleon Light Polarization System Clan Streak SRM-6s Clan ER Medium Lasers Clan Active Probe Clan ECM Suite


#### Overview

The experimental refit of the *Stealth* BattleMech produced by Blue Shot Weapons of Loxley is clearly not a native-born design. The two chasses spotted to date appear instead to be battlefield salvage that has been extensively refit in order to serve as a test bed for hybrid technologies, including a new composite-structure frame, Clan-spec weaponry, and a functional copy of one of the most impressive stealth equipment of the first Star League: the Chameleon Light Polarization Shield.

The prevailing theory holds that the Lyrans captured enough components of the light-bending Chameleon system from the wreckage of Blakist 'Mechs left behind on key worlds like Tharkad and Hesperus II, enabling their engineers to piece together working samples adapted for new machines. But while this technology proved devastatingly effective in the Star League era, the Null-Signature system that added electronic stealth to the unit was not duplicated here. Instead, a Clan-spec ECM suite was installed. The result amounts to providing the *Stealth-5X* with a large-scale version of the Word of Blake's mimetic battle armor system, backed up by a straightforward countermeasures suite to defeat advanced electronics. While not quite as effective as the lostech Null-Signature system or the Void-Signature system the CCAF has been experimenting with, this prototype nevertheless has a distinct ability to avoid enemy detection when properly deployed.

The remainder of the *Stealth*-5X's capabilities are made possible through the miracle of Clan technology (either procured from salvage or perhaps even reverse-engineered by Alliance engineers). Including a Clan Active Probe for spotting hidden units, and Clan-tech medium lasers and a Streak-6 for hard-hitting and ammunition-efficient firepower, the new extended-range flamers intended for anti-infantry work are almost an afterthought.

Still, given the non-proprietary make of this machine, coupled with the scarcity of Clan-spec equipment and the extreme sophistication of the Chameleon system, it remains wholly unlikely that a production-grade version of the *Stealth-5X* is in Blue Shot Weapons' future. In all probability, the two machines observed to date are merely test beds for these hard-toacquire technologies, to gauge future marketability, and whether it is worth the company's efforts to replicate on their own designs.



....

#### Type: Stealth

Technology Base: Inner Sphere – Mixed (Experimental) Tonnage: 45 Battle Value: 2,222

Equipr	nent	

Equipment		Mass
Internal Structure:	Composite	2.5
Engine:	315 XL	11
Walking MP:	7	
Running MP:	11 [14]	
Jumping MP:	7	
Heat Sinks:	10 [20]	0
Gyro:		4
Cockpit:		3
Armor Factor (Ferro):	143	8
	Internal	Armor
	Structure	Value
Head	3	9
Center Torso	14	20
Center Torso (rear)		6
R/L Torso	11	17
R/L Torso (rear)		5
R/L Arm	7	12
R/L Leg	11	20

Weapons and Ammo	Location	Critical	Tonnage
Chameleon LPS	*	6	0
ER Flamer	RA	1	1
ER Flamer	LA	1	1
Streak SRM-6 (C)	RT	2	3
Ammo (Streak) 15	RT	1	1
Active Probe (C)	RT	1	1
ECM Suite (C)	RT	1	1
3 ER Medium Laser (C)	LT	3	3
MASC	LT	2	2
Jump Jets	RT	3	1.5
Jump Jets	RT	3	1.5
Jump Jet	СТ	1	.5

**Notes:** \*Chameleon Light Polarization System occupies 1 critical slot each in the LA, RA, LL, RL, LT, and CT locations.

### AXM-6X AXMAN

Field Testing Summation: Prototype AXM Refit Producer/Site: Defiance Industries, Furillo Supervising Technician: Dr. Hansel Zinser Project Start Date: 3074

#### **Non-Production Equipment Analysis:**

Clan XL Engine Supercharger Handheld Weapon

#### Overview

While some consider the *Axman* a testament to the tragic and failed experiment that was the Federated Commonwealth, the current Archon of the Lyran Alliance, Adam Steiner, is particularly fond of the design. Perhaps it was with that in mind that our R&D operations on Furillo opted to use the AXM-2N chassis as the basis for one of their latest experimental refits.

Currently designated the AXM-6X variant, this prototype takes a similar approach to a number of experimental designs that have been fielded across the Inner Sphere lately. Built with an eye toward handling self-contained "weapon pods", the 6X joins the ranks of the "poor man's OmniMechs" we have seen elsewhere in the market—such as Earthwerks' recent redesign of the venerable Quickdraw. To facilitate this design philosophy, the Axman drops its trademark hatchet and receives a more powerful and supercharged fusion engine (designed to Clan standards at tremendous expense) to maintain mobility and keep its hands free. Even without its handheld weapons, the 6X boasts a solid pavload consisting of twin shoulder-mounted Thunderbolt 15 launchers. Though the magazines for each launcher are deliberately small the better to encourage fielding the Axman with some form of disposable backup—CASE protects these bins to maximize the design's survivability in the event of a breach. The leg mounted lasers, meanwhile, provide ammo-free backup firepower, so even if the 'Mech expends all of its Thunderbolts and drops its handheld, it can continue to deliver a medium-range punch.

Furillo's engineers have developed eight distinct handheld weapon pods for their prototype *Axmans*, each tailored to a distinct fighting style. The Light Autocannon weapon, for instance, packs a 20-shot reduced-weight standard autocannon that can be loaded with a variety of specialty munitions. A Heavy Flamer weapon, built for incendiary and anti-personnel work, is also offered that packs a trio of enhanced vehicle flamethrowers in the same 6.5-ton mount. There is even a Fluid Gun handheld weapon, which provides less conventional options for missions that can range from firefighting to non-lethal crowd control.

Although all six of the Axman-6X prototypes built to date employ the same equipment, many of their capabilities can be attained with less expensive and more readily available Inner Sphere components. The engine architecture in the current configuration demonstrated our ability to copy Clan tech, but the savings in bulk have proven fairly unnecessary in practice. Thus, we feel that a production-grade adaptation of this "pseudo-Omni" Axman could be started in less than a year. Many of the weapon pods can begin full-scale production immediately.

#### Type: **Axman**

Technology Base: Inner Sphere – Mixed (Experimental) Tonnage: 65 Battle Value: 2,132

Mass

#### Equipment

Equipment			111022
Internal Structure:	Endo Steel		3.5
Engine:	325 XL (C)		12
Walking MP:	5		
Running MP:	8 [10]		
Jumping MP:	0		
Heat Sinks:	10 [20]		0
Gyro:			4
Cockpit:			3
Armor Factor:	192		12
	Internal	Armor	
	Structure	Value	
Head	3	9	
Center Torso	21	25	
Center Torso (rear)		10	
R/L Torso	15	20	
R/L Torso (rear)		10	
R/L Arm	10	19	
R/L Leg	15	25	

Weapons and Ammo	Location	Critical	Tonnage
Thunderbolt-15	RT	3	11
Ammo (Thunderbolt) 4	RT	1	1
CASE	RT	1	.5
Thunderbolt-15	LT	3	11
Ammo (Thunderbolt) 4	LT	1	1
CASE	LT	1	.5
2 ER Medium Laser	RL	2	2
2 ER Medium Laser	LL	2	2
Supercharger	СТ	1	1.5

Notes: Equipped with Full-Head Ejection System



### AXM-6X AXMAN



#### Handheld Weapon Configurations Weapons and Ammo Light Autocannon Weapon (6.5 tons) Light AC/5

Ammo (LAC) 20 Armor (8 points) Battle Value: 86	1 .5
Enhanced LRM Weapon (6.5 tons) NLRM-10 Ammo (NLRM) 6 Battle Value: 111	6 .5
ER Medium Laser Weapon (6.5 tons) ER Medium Laser Heat Sinks Armor (8 points) Battle Value: 78	1 5 .5

Heavy Flamer Weapon (6.5 tons) 3 Heavy Flamers Ammo (Flamer) 20 Armor (16 points) Battle Value: 81

Mass 5 1	Fluid Gun Weapon (6.5 tons) 2 Fluid Guns Ammo (Fluid Gun) 40 Armor (8 points) Battle Value: 28	4 2 .5
.5		
	LRM Weapon (6.5 tons)	-
	3 LRM-5s	6
	Ammo (LRM) 12	.5
6	Battle Value: 138	
.5		
	MML Weapon (6.5 tons)	
	MML-7	4.5
	Ammo (MML) 17/14	1
1	Armor (16 points)	1
5	Battle Value: 107	
.5		
	Streak SRM Weapon (6.5 tons)	
	Streak SRM-6	4.5
	Ammo (Streak) 15	1
4.5	Armor (16 points)	1
1	Battle Value: 132	
1		

### **BGS-4X BARGHEST**

Field Testing Summation: Prototype BGS Refit Producer/Site: TharHes Industries R&D Annex, Gibbs Supervising Technician: Dr. Gloria Crater Project Start Date: 3078

#### **Non-Production Equipment Analysis:**

Improved Heavy Gauss Rifle PPC Capacitors CASE II BattleMech Turret (Quad)

#### Overview

Despite heavy damage to its BattleMech factories on Tharkad, TharHes Industries continued an active refit and research operation on nearby Gibbs, devoted to supporting the Lyran war effort against the Word of Blake, while also keeping an eye on their long-term development goals. One of the fruits of these efforts is an experimental refit of their distinctive *Barghest* heavy BattleMech design.

Initially intended as a simple test platform for an experimental heavy Gauss rifle design with improved stability and damage yield, TharHes' *Barghest-4X* variant evolved to incorporate a unique dorsal turret design to give its secondary weapon systems a full 360-degree field of fire. Housing two light particle cannons in this mount—each augmented by experimental PPC capacitors—this turret can engage enemies no matter which direction they attempt to approach the *Barghest* from. An advanced, improved form of CASE further protects this 'Mech from catastrophe in the event of an armor-breaching hit to its heavy Gauss weapon, making it much more salvageable and—thanks to the standard-style fusion engine—durable in combat.

Internal space—always at a premium on quadruped designs like this—have forced TharHes' designers to economize on a variety of other components in order to give their prototype its capabilities. This includes the use of a cramped small-size cockpit. The saved tonnage from this design feature, however, enabled them to add a C<sup>3</sup> Slave system to the design. This curious addition lends credence to the prevailing belief that, at some point, TharHes may be putting these machines into standard production. After all, the presence of a slave unit essentially requires a lancemate with the master computer in order to even test battlefield-coordinating technologies, and such equipment is rare in the Lyran armed forces, even today.

Should a final production version of this machine ever stride onto the battlefield, however, TharHes would need to resolve several shortcomings apparent in the prototype, most notably its lack of staying power. With only two tons allocated to the magazine for its improved Gauss rifle, the *Barghest*-4X can find itself down to its secondary weapons in short order during a pitched fight. Unfortunately, given the limited room for modifications left to the chassis, any production model that addresses this weakness will likely create another for potential enemies to exploit.

#### Type: Barghest

Technology Base: Inner Sphere (Experimental) Tonnage: 70 Battle Value: 1,667

Mass

3.5

16

0

3

2

12.5

Armor

Value

9

28

9

21

6

25

25

Equipment	
Internal Structure:	Endo Steel
Engine:	280
Walking MP:	4
Running MP:	6
Jumping MP:	0
Heat Sinks:	10 [20]
Gyro:	
Cockpit (Small):	
Armor Factor:	200
	Internal
	Structure
Head	3
Center Torso	21
Center Torso (rear)	
R/L Torso	15
R/L Torso (rear)	15
R/L Front Legs	15
R/L Rear Legs	15
ive near Legs	15

#### Weapons and Ammo Location Critical Tonnage Improved Heavy Gauss RT 11 20 CASE II RT 1 1 Ammo (Gauss) 8 CT 2 2 Light PPC IT\* 2 3 **PPC** Capacitor IT\* 1 1 Light PPC LT\* 2 3 **PPC** Capacitor IT\* 1 BattleMech Turret (Ouad) LT 1 C<sup>3</sup> Slave Н 1

Notes: \*Mounted in BattleMech Turret (Quad)

## **BNC-11X BANSHEE**

Field Testing Summation: Prototype BNC Refit Producer/Site: Defiance Manufacturing Annex, Kwangjong-ni Supervising Technician: Kevin Johannsen Project Start Date: 3076

#### **Non-Production Equipment Analysis:**

Armored Components (Cockpit, Shoulders, Hips) Clan XL Engine Modular Armor Silver Bullet Gauss Rifle Bombast Lasers

#### **Overview**

The fact that the *Banshee* exists at all in the modern age is perhaps as much a testament to the design's sheer luck as it is our own stubbornness in supporting this ancient assault 'Mech. As if to further demonstrate the latter, our engineers at the Kwangjong-ni manufacturing annex decided to retrofit the venerable BNC with a new generation of enhanced technologies.

The three sample Banshees built so far (which we have designated BNC-11X) are a "proof concept" focused on survivability over almost all other concerns. Where some of the latest variants on the Banshee frame have been monuments of armor, the combination of a Clan-tech extralight engine, cockpit armor, reinforced hip and shoulder joints, and seven tons of additional modular armor applied across the entire design produce a final result that is only slightly more vulnerable to enemy fire than the Word of Blake's Archangel OmniMech. Although all of this protection slows the 11X to a crawl, it still manages the maneuverability of the Atlas, while simultaneously being able to weather even more punishment than that king of the assault 'Mechs.

All of this protection still leaves room for the Banshee's payload, which consists of a "Silver Bullet" Gauss rifle prototypecapable of shredding vehicles and fighters alike with its hypersonic flechettes—backed up by a pair of bombast lasers that allow the MechWarrior to tailor his heat load and damage output for the situation. With these weapons mounted exclusively in the torso (and an extended-range small laser placed in the head for good measure), the Banshee-11X lacks the field of fire many other 'Mechs enjoy. Even so, enemy units that are able to get into the slowmoving 11X's flanks or aft arcs may find themselves hard-pressed to bring this armored "zombie" down before it ponderously swings around to return fire.

### Type: Banshee

Technology Base: Inner Sphere – Mixed (Experimental) Tonnage: 95 Battle Value: 2,030

Mass

5

20.5

4

4

4

18

#### ...... Eq

Equipment		
Internal Structure:	Endo Steel	
Engine:	380 XL (C)	
Walking MP:	3	
Running MP:	5	
Jumping MP:	0	
Heat Sinks:	14 [28]	
Gyro:		
Cockpit (Armored):		
Armor Factor:	288	
	Internal	Armor
	Structure	Value
Head	3	9
Center Torso	30	40*
Center Torso (rear)		19
R/L Torso	20	30*
R/L Torso (rear)		10
R/L Arm	16	32*
R/L Leg	20	38*
-		

\*Modular Armor provides an additional 10 points to these locations, decreases Walk MP by 1, and applies a +1 Piloting Skill target modifier

Weapons and Ammo	Location	Critical	Tonnage	
Modular Armor	RA	1	1	
Modular Armor	RL	1	1	
2 Bombast Lasers	RT	6	14	
Modular Armor	RT	1	1	
Modular Armor	СТ	1	1	
Silver Bullet Gauss Rifle	LT	7	15	
Ammo (Gauss) 8	LT	1	1	
Modular Armor	LT	1	1	
Modular Armor	LL	1	1	
Modular Armor	LA	1	1	
ER Small Laser	Н	1	.5	
Armored Shoulders	RA/LA	0	1	
Armored Hips	RL/LL	0	1	

## **SLG-X "SLAGMAIDEN"**

Field Testing Summation: Experimental Hybrid Prototype Producer/Site: Arc-Royal MechWorks, Arc-Royal Supervising Technician: Dr. Hope Stevens Project Start Date: 3076

#### **Non-Production Equipment Analysis:**

Composite Internal Structure Supercharger Large Shield Clan Heavy Large Laser Laser Insulator CASE II

#### **Overview**

One of the most unusual experimental designs to emerge in Lyran space recently has got to be the medium-weight duelist that meshes Clan technology with a hodgepodge of prototype equipment and even a few lostech items for good measure. Only two of these hybrid machines exist as of this writing, and it seems unclear if Arc-Royal MechWorks will be producing any more, especially as the design appears far better suited to the modern arena than it could ever be on the battlefield.

Dubbed the "Slagmaiden" by its designers (who apparently considered the name "Shieldmaiden" at one point), the SLG-X features a distinctive chassis that vaguely evokes images of the valkyries from Norse mythology. This emphasis on style-at a time when most of Arc-Royal's military production was working hard to re-arm LAAF, Exiled Wolf, and mercenary forces-has led us to believe that the design was intended as much as a showpiece as it was a concept model for mixed and experimental components. Yet, even if the goal of the Slagmaiden is primarily morale boosting and to serve as a flashy showpiece for Arc-Royal's small and informal dueling circuit, the engineering team who put these prototypes together managed to balance form and function fairly well.

A composite internal structure and small cockpit allows the Slagmaiden to cut a slimmer profile while still saving tonnage for other equipment, while an extralight engine—enhanced with a supercharger—keeps it mobile. This is particularly useful, as the bulky large-size battle shield has a noticeable effect on the machine's overall mobility, yet provides good protection against incoming fire, if used properly.

The Slagmaiden's firepower is what gives it its name. Combining a Clan-made heavy large laser—presumably appropriated from the Exiled Wolves' salvage inventory—a pair of twin-tube Streak SRM launchers, and two extended-range flamers, this 'Mech has a hard punch with incendiary potential. A lostech laser insulator lightens the heat load for the heavy laser, while cutting-edge CASE II ensures that any ammunition explosions will not render the Slagmaiden an expensive heap of rubble.

Full-scale production of the *Slagmaiden* is rather doubtful at the moment, simply because of its obvious niche as an arena duelist and "showpiece" design. The use of the relatively fragile composite structure, expensive XL engine, and reliance on Clan technology for its main firepower are but a few of the factors that could hinder future deployment as anything more than a curious one-off.

#### Type: Slagmaiden

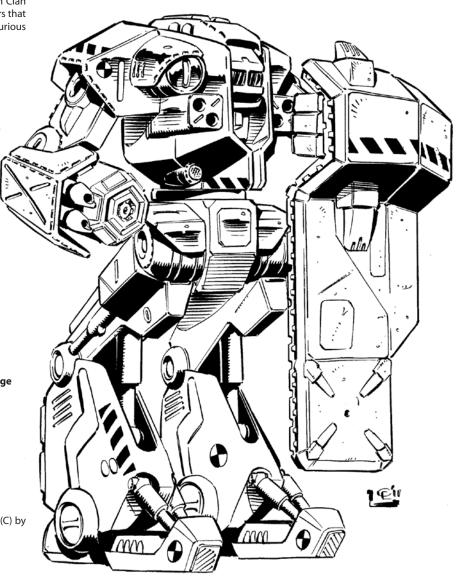
W

Technology Base: Inner Sphere – Mixed (Experimental) Tonnage: 55 Battle Value: 1,780

		Mass
Composite		3
330 XL		12.5
6 (5)		Í
9 (10)		- 1
0		
14 [28]		4
		4
		2
168		10.5
Internal	Armor	
Structure	Value	
3	8	
18	23	
	9	
13	16	
	8	
9	16	
13	24	
	330 XL 6 (5) 9 (10) 0 14 [28] 168 <i>Internal</i> Structure 3 18 13 9	330 XL 6 (5) 9 (10) 0 14 [28] 168 <i>Internal Armor</i> Structure Value 3 8 18 23 9 13 16 8 9 16

Weapons and Ammo	Location	Critical	Tonnage	
Heavy Large Laser (C)	RA	3	4	
Laser Insulator*	RA	1	.5	
2 ER Flamers	RA	2	2	
Streak SRM 2	RT	1	1.5	
Supercharger	RT	1	1.5	
Streak SRM 2	LT	1	1.5	
Ammo (Streak) 50	LT	1	1	
CASE II	LT	1	1	
Large Shield**	LA	7	6	

Notes: \*Laser Insulator reduces heat for Heavy Large Laser (C) by 1 point; \*\*Large Shield decreases Walk MP by 1



### **CENTIPEDE COMMANDO**

Field Testing Summation: Prototype Centipede Refit Producer/Site: ScolTek Associates R&D, Inarcs Supervising Technician: Dr. Duran Muldon Project Start Date: 3074 Non-Production Equipment Analysis:

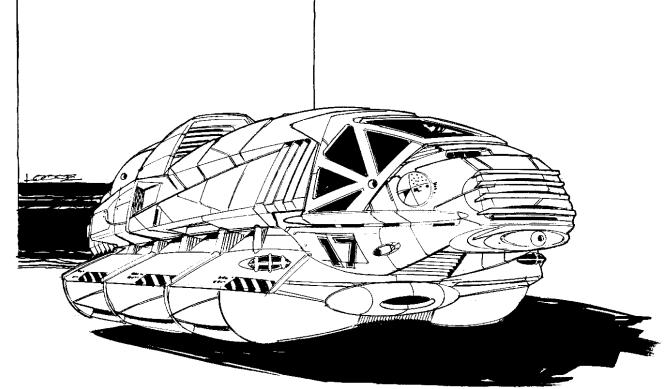
Armored Motive System Laser Reflective Armor

#### Overview

Gienah Combat Vehicles' popular Centipede scout car nearly met its end in the early years of the Jihad when Gienah Automotives' combat vehicles division was flattened by Blakist-aligned mercenaries. And yet, six years later, ScolTech Associates R&D on Inarcs unveiled this promising development that actually stands a good chance of entering widespread deployment. Clearly based on Gienah's Centipede, with the same base construction and frame, the ScolTek variant takes advantage of recent innovations in combat vehicle design, many of which merely await a more comprehensive factory retooling effort to make standardization and mass production possible. Curiously, we have not heard much complaint from Gienah's legal department over this development, even though ScolTek's facilities have churned out no less than two full companies' worth of their so-called Centipede Commando hover-scout have rolled off the factory's lines since 3074. We can thus only surmise that Gienah has willingly granted ScolTek a license to produce one of their signature hovercraft, either for the good of the state, or under a partnership agreement.

One of the most important changes to the Centipede's design is the swapping of its classic VOX Type 75 internal combustion engine for a combat-grade Nissan Electric 95 fuel cell, which offers significantly more power for the same tonnage. This gives the Centipede Commando a top speed of 151 kilometers per hour—a sixteen percent increase over the original model. Reasoning that, at such speeds, the Centipede would most likely draw fire from energy-based weaponry, ScolTek's engineers opted to provide their refit with a skin of laser-reflective armor, rather than the standard ProtecTech 6 found on the Gienah model. Adding further resiliency, the motive system has been further armored in an effort to protect the fragile airskirts and fans that give hovertanks their life-saving speed.

For equipment, the Centipede Commando drops the scout car's fixed-mount medium laser and flamer for a pair of MagShots in a dorsal turret. Though this now renders the vehicle's firepower ammo-dependent, the choice of ballistic weaponry reduces the need for power amplifiers and heat sinks. Besides which, the Centipede Commando is not intended for line combat, but as a stealthy eyes-on recon unit and spotter. This is particularly apparent in the exchange of its Beagle Active Probe for a sensor-defeating Guardian ECM suite. This combination of equipment gives the Centipede Commando the ability to approach by stealth or lie in ambush, then make quick and survivable departures to report its findings to allied forces—all for a fairly low price tag.



#### Type: Centipede Commando

Technology Base: Inner	Sphere (Experimental)
Movement Type: Hover	
Tonnage: 20	
Battle Value: 455	

Equipment		Mass	R/L Side	14/14	
Internal Structure:		2	Rear	14	
Engine:	95	4	Turret	8	
Type:	Fuel Cell				
Cruising MP:	9		Weapons and Ammo	Location	Tonnage
Flank MP:	14		2 MagShot Gauss Rifles	Turret	1
Heat Sinks:	1	0	Ammo (MagShot) 50	Body	1
Control Equipment:		1	Guardian ECM Suite	Front	1.5
Lift Equipment:		2	Armored Motive System	Body	3
Power Amplifier:		0			

Equipment

Front

Armor Factor (Glazed):

Turret:

Mass

.5

4

64

Armor

Value

14

# **ROMMEL HOWITZER**

Field Testing Summation: Prototype Rommel Refit Producer/Site: Defiance Manufacturing Annex, Kwangjong-ni Supervising Technician: Dr. Oscar Logansburg Project Start Date: 3077 Non-Production Equipment Analysis:


Long Tom Cannon

#### Overview

As part of a vehicular modernization project based on the lessons of the Jihad, Doctor Oscar Logansburg, one of our R&D managers in Combat Vehicle Design, proposed a series of heavy vehicles built around the concept of short-range bombardment. Citing the rise in effective anti-missile technologies and electronic countermeasures, Logansburg's concept revolves around "dead-fire" weapons such as artillery, heavy autocannons, and the like. Offensively, such units—with adequate support—may be used to lay siege to fixed enemy positions such as trench works, fortifications, and grounded DropShips, with enough firepower to "share the love" across a wide swath, maximizing the sheer volume of potential damage. Defensively, these same units can break up massed enemy formations, especially those comprised of infantry intent on breaching similar fixed defenses.

The Rommel Howitzer is one proof concept of Logansburg's ideas as applied to main battle tanks. Based on the successful hull of our Rommel and Patton tanks, the "Howitzer" trades in the devastating, but shortranged power of its Defiance 'Mech Hunter autocannon for a larger and more far-reaching Long Tom artillery cannon. Though this cannon lacks the kilometers-long effective range of the even larger artillery piece, it can be deployed on an active battlefield quickly and easily, allowing for a powerful area-effect weapon that can be directed much more efficiently against enemy targets both mobile and stationary. A Thunderbolt-5 launcher likewise replaces the Rommel's five-tube LRM system, sacrificing range for a more concentrated punch. Together, these weapons make the Rommel Howitzer a potentially deadly support tank-all with no impact on the vehicle's mobility (thanks to the use of an extra-light fusion plant). In fact, the Rommel's armor protection even improves with this configuration, as the design shifts from standard to heavy ferro-fibrous armor, and thus gains in overall protection.

Designed to operate in lances, with additional support from other vehicles or BattleMechs, we have released few of these "Howitzer" Rommels to the battlefield. Even though their most sophisticated equipment are very nearly within the realm of standard production, there are some economical and logistical concerns that we would like to resolve before we can commit these vehicles to the assembly lines here. In the meantime, the six prototypes we have manufactured so far have been relegated to the factory defense reserve at the Kwnagjong-ni manufacturing annex.



Type: <b>Rommel Howitzer</b>
Technology Base: Inner Sphere (Experimental)
Movement Type: Tracked
Tonnage: 65
Battle Value: 1,507

Equipment Internal Structure:		<b>Mass</b> 6.5	
Engine:	260 XL	10.5	
Type:	Fusion		
Cruising MP:	4		
Flank MP:	6		
Heat Sinks:	10	0	
Control Equipment:		3.5	
Lift Equipment:		0	
Power Amplifier:		0	

Equipment		Mass
Turret:		2.5
Armor Factor (Heavy Ferro):	238	12
	Armor	
	Value	
Front	50	
R/L Side	48/48	
Rear	45	
Turret	47	
Weapons and Ammo	Location	Tonnag
Long Tom Artillery Cannon	Turret	20
Ammo (Cannon) 20	Body	4
Thunderbolt 5	Turret	3
Ammo (Thunderbolt) 12	Body	1
2 FR Medium Lasers	Front	2

## **DEMOLISHER II-X**

Field Testing Summation: Custom Demolisher II Hybrid Refit Producer/Site: Defiance Manufacturing Annex, Kwangjong-ni Supervising Technician: Dr. Oscar Logansburg Project Start Date: 3077

**Non-Production Equipment Analysis:** 

Clan Ultra Autocannon/10s Improved Heavy Gauss Rifle

#### Overview

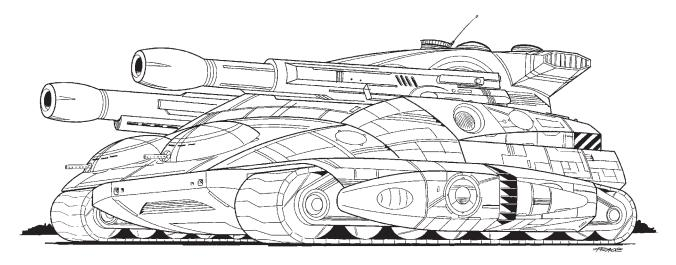
Designed to fulfill the role of an assault-grade counterpart to the Rommel Howitzer configuration, the Demolisher II-X is also the brainchild of our own Doctor Logansburg. Once more focusing on massive, directfired power that cannot be confounded by anti-missile systems and electronics, this refit of the already devastating Demolisher II assault tank boosts the effective combat range of the base model by employing state of the art weapons, including an improved form of the heavy Gauss rifle and a pair of heavy Ultra autocannons manufactured to Clan specifications.

In execution, the Demolisher II-X shares many similarities with the Rommel Howitzer's design. Like Logansburg's Rommel refit, it employs an upgraded engine to maintain the base model's mobility while freeing tonnage for larger weapons. Also like the Rommel, it sports improved armor by installing heavy ferro-fibrous. The protection of CASE is retained, which is a definite advantage given the amount of ammunition and other explosive components the vehicle features.

For firepower, the Demolisher II-X takes a more focused damage profile than the Rommel Howitzer. Where the Rommel deals out massive "splash" damage from its Long Tom cannon, the Demolisher II-X delivers a much more surgical strike combination of Gauss slugs and autocannon shells. The use of Clan-spec Ultra autocannons in the turret allows the Demolisher II-X to obtain the most powerful damage potential possible for the vehicle's remaining tonnage. This can be used to either target enemy units who manage to evade the fixed-mount heavy Gauss, or help to enhance and focus damage delivered by the main gun of a partnered Rommel.

The reliance on Clan technology will make production of the Demolisher II-X somewhat less likely than the Rommel Howitzers Defiance is already looking into. To address this, our most likely tack would be to redesign this particular refit to accommodate more attainable (and maintainable) Inner Sphere components. Until then, the four samples we have manufactured as of this writing will remain the only ones in existence, and have—like the Rommels—been relegated to the defense of our Kwangjong-ni operations.

Turret:



Type: <b>Demolisher II-X</b> Technology Base: Inner Spher Movement Type: Tracked Tonnage: 100	e – Mixed (Expe	erimental)	<b>Equipment</b> Armor Factor (Heavy Ferro):	267 Armor Value	<b>Mass</b> 13.5
Battle Value: 1,927			Front	55	
			R/L Side	53/53	
Equipment		Mass	Rear	52	
Internal Structure:		10	Turret	54	
Engine:	300 Light	22			
Туре:	Fusion		Weapons and Ammo	Location	Tonnage
Cruising MP:	3		Improved Heavy Gauss	Front	20
Flank MP:	5		Ammo (Gauss) 16	Body	4
Heat Sinks:	10	0	2 Ultra AC/10s (C)	Turret	20
Control Equipment:		5	Ammo (Ultra) 30	Body	3
Lift Equipment:		0	CASE	Body	.5
Power Amplifier:		0			

2



## **RPR-300X RAPIER**

Field Testing Summation: Experimental RPR Aeroframe Refit Producer/Site: Bauer Flight Range November, Tharkad Supervising Technician: Adept Karl Grayson Project Start Date: 3070

Non-Production Equipment Analysis:

Hyper-Velocity AC/10s Extended LRM 10

#### Overview

Not all of the experimental refits we've been seeing in the Jihad were developed by Lyran engineers. Such is the case of the RPR-300X *Rapier* prototypes currently flying out of the still-recovering aerospace factories of Lockheed/CBM on Tharkad. Initiated by a Blakist engineering team during the Word of Blake's occupation of House Steiner's capitol world, the appearance of new *Rapiers* initially led many observers to surmise that the Word had somehow resurrected the destroyed Bauer Enterprises factories that produced the original fighters during the Star League era. In actuality, however, the Word of Blake had managed to capture Lockheed/CBM's production lines in the city of Cold Creek and—armed with a number of vintage Star League specifications—decided to resurrect the venerable heavy fighter for the modern age. Having destroyed the original factory during the occupation—it was either as an act of snide defiance to enemy spies, or as a sign of reverence to the original creators, that the Blakists dubbed the newest wing of Lockheed's Tharkan operations the Bauer Flight Range.


Recognizing the original *Rapier's* lack of staying power—a consequence of the limited ammunition devoted to its single LRM 10 and superheavy autocannon—the Blakists reduced the fighter's engine weight by installing an extra-light plant of equal rating, resulting in a craft that could maintain the same flight characteristics, but which had more room for payload. Trading in the old, short-ranged autocannon for a pair of prototype hyper-velocity heavy autocannons, and then swapping the conventional LRM for an experimental extended-range version, the Word's designers instantly vastly improved the fighter's offensive reach, while sacrificing almost none of the damage potential. Larger magazines even enabled this refit to stay in the fight longer, a fact further aided by the use of heavier ferro-aluminum armor, which increases the fighter's protection by almost forty percent.

Even with all these improvements, the Blakists made certain to retain the strafing capability of the *Rapier's* energy weapons. Dropping the twin nose-mounted particle cannons of the original design, the new *Rapier-*300X now sports wing-mounted extended-range medium lasers that can deliver the same damage at the same distances, for a fraction of the tonnage. To be sure, the new *Rapier* can hardly fire all of its weapons at once in a single strike, but wise use of this firepower can make the 300X a deadly contender, should Lockheed find a way to make their unexpected windfall from the Word of Blake into a bona fide production model.

#### Type: Rapier

Technology Base: Inner Sphere (Experimental) Tonnage: 85 Battle Value: 2,007

Equipment		Mass
Engine:	340 XL	13.5
Safe Thrust:	6	
Maximum Thrust:	9	
Structural Integrity:	8	
Heat Sinks:	15 [30]	5
Fuel: 400	5	
Cockpit:		3
Armor Factor (Heavy Ferro):	267	13.5
	Armor	
	Value	
Nose	80	
Wings	66/66	
Aft	65	
13		



Location	Tonnage	Heat	SRV	MRV	LRV	ERV
Nose	14	7	10	10	10	_
Nose	14	7	10	10	10	
—	3					
Nose	8	6	6	6	6	6
—	2					
Left Wing	2	10	10	10		
<b>Right Wing</b>	2	10	10	10		—
	Nose Nose Nose Left Wing	Nose         14           Nose         14           —         3           Nose         8           —         2           Left Wing         2	Nose         14         7           Nose         14         7           —         3         3           Nose         8         6           —         2         10	Nose         14         7         10           Nose         14         7         10           —         3         3         3           Nose         8         6         6           —         2         10         10           Left Wing         2         10         10	Nose         14         7         10         10           Nose         14         7         10         10           —         3	Nose         14         7         10         10         10           Nose         14         7         10         10         10           —         3



## **CLAYMORE INTERCEPTOR**

Field Testing Summation: Custom Claymore Hybrid Refit Producer/Site: Shipil Refit Base, Skye Supervising Technician: Owen Romanov Project Start Date: 3070 Non-Production Equipment Analysis:

Clan ER Large Lasers Clan ER Medium Lasers Clan Large Pulse Lasers Silver Bullet Gauss Rifles Extended LRMs Laser Anti-Missile Systems

#### Overview

Shipil Company's refit of their own *Claymore*-class assault DropShip is a fairly simple upgrade, when one gets down to it. Reportedly requested by the office of Duke Robert Kelswa-Steiner himself, the design is a simple weapons-swap upgrade that leaves all other features of the vessel completely untouched. Little expense is spared, however, on what was changed in the payload, as the enhancements include some of the latest weapons tech to emerge from Inner Sphere labs, combined with several examples of prime Clan technology.

Improving both the reach and the focus of the *Claymore's* eclectic weapons mix seems to have been the driving goals of this refit. For example, while the original Claymore placed an example of virtually every class of conventional weapon in its forward mounts-including lasers, pulse lasers, particle cannons, long- and short-range missile launchers, and even an LB-X autocannon-the Interceptor configuration (as Shipil's designers have dubbed her) combines a trio of experimental bombast lasers with an equal number of Clan-made medium lasers and a pair of "Silver Bullet" Gauss rifles. Together, these weapons have a slight edge in damage—particularly at short and medium combat ranges—though this advantage tapers off at greater distances. As if to make up for this shortcoming, however, paired extended-range LRMs and Clan-spec large lasers comprise the forward wing weapons. In addition to inflicting more overall damage to enemy units, these weapons can acquire targets at extreme ranges, giving the Claymore Interceptor the chance to deliver telling hits even before an incoming enemy can respond in kind. In the event that this DropShip is tailed, either by faster attack craft or while attempting to disengage from battle itself, a mix of Clan-made pulse and extended-range lasers helps to discourage loitering in the Claymore's aftward arc.

In addition to these weapons, the *Claymore Interceptor* also packs a total of seven laser anti-missile systems. These batteries can not only help the ship weather or even defeat incoming missile fire, but even be employed to protect friendly ships this craft may be escorting. This last feature is of primary importance in a space battlefield that has—in recent years—become uncomfortably crowded with ship-killing nuclear ordnance.

Shipil Company has managed to refit at least five *Claymore* DropShips to the *Interceptor's* standard since the first of these vessels was deployed in 3075, but the cost and difficulties in acquiring the experimental and Clan-tech weapons are clearly taking their toll on further refits. Service issues have also been cited as a limiting factor, as few DropShip crews in

Skye's aerospace reserves are well versed in the advanced equipment the *Interceptors* are using. For this reason, most of the constructed ships have been assigned to protective details in the Skye solar system, where they can be close to Shipil and the engineers behind the refit's capabilities. Nevertheless, if future vessels of this design are going to appear, Shipil may have to resort to using less sophisticated components to lighten their logistical and maintenance burdens.

### Claymore Interceptor-class DropShip

Type: Military Aerodyne Use: Assault Ship Tech: Inner Sphere – Mixed (Experimental) Introduced: 3075 Mass: 1,400 tons Battle Value: 6,975

#### Dimensions

Length: 87 meters Width: 74 meters Height: 25 meters

Fuel: 80 tons (4,000) Tons/Burn-day: 1.84 Safe Thrust: 6 Maximum Thrust: 9 Heat Sinks: 110 (220) Structural Integrity: 12

#### Armor

Nose: 250 Left/Right Wings: 200 Aft: 150

#### Cargo

Bay 1: Cargo (263.5 tons) 2 Doors

#### Life Boats: 2

Escape Pods: 0

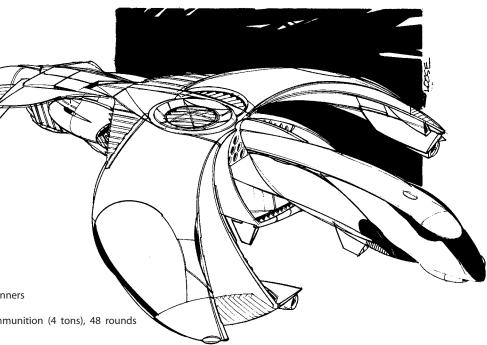
Crew: 3 officers, 7 enlisted/non-rated, 5 gunners

Ammunition: 24 rounds Silver Bullet ammunition (4 tons), 48 rounds ELRM 15 ammunition (8 tons)

Notes: Equipped with 47 tons of standard armor.

### Weapons:Capital Attack Values (Standard)

Arc (Heat) Type	Heat	Short	Medium	Long	Extreme	Class
Nose (74 Heat)						
3 Bombast Lasers	51	6 (57)	6 (57)	_	_	Laser
3 ER Medium Lase	rs (C)					
2 Silver Bullet	2	2 (18)	2 (18)	2 (18)	_	LB-X AC
Gauss Rifles (24 ro	unds)					
3 Laser AMS	21	_	_	_	_	Point
						Defense
LW/RW (40 Heat)						
2 ER Large Lasers (C	24	2 (20)	2 (20)	2 (20)	2 (20)	Laser
2 ELRM 15s (24 roun	ds)16	2 (18)	2 (18)	2 (18)	2 (18)	LRM
LW/RW Aft (14 Hea	at)					
2 Laser AMS	14	_	_	_	_	Point
						Defense
Aft (40 Heat)						
2 Large Pulse Lasers	(C)20	2 (20)	2 (20)	2 (20)	_	Pulse
4 ER Medium Lasers	(C)20	3 (28)	3 (28)	_	_	Laser





# **GRAY DEATH "STRIKE SUIT"**

Field Testing Summation: Custom GDT Standard Hybrid Refit Producer/Site: Gray Death Technologies, Glengarry Supervising Technician: Brian Kinnison Project Start Date: 3073 Non-Production Equipment Analysis:

Clan Advanced SRM 3 Launcher

#### Overview

During the early days of the Jihad, Word of Blake forces sacked the Gray Death Technologies battle armor factory on Glengarry, causing widespread damage and wiping out the factories attached defenders, Brewer's Legion. Curiously, while the attack effectively crushed the last embers of the famous Gray Death Legion mercenary command (many of whom served in our detached security force to look after our Glengarry investments), it did not shut down all production at GDT. During the post-raid clean-up, the company managed to devote some of its resources to producing more potent battle armor to fight the Word, one of which was a hybrid-tech variant on the standard Gray Death battlesuit.

Dubbed the Gray Death Strike Suit, this new version of GDT's signature medium battle armor boasts the same mobility and armor of the base model, but eschews the improved sensors and modular weapon mount that made the standard a solid answer to the Clan Elemental. In place of this equipment, the GD Strike Suit carries a hard-mounted light TAG system to spot for friendly artillery and semi-guided weapons, backing up a three-tube improved SRM launcher of Clan design. (These weapons *were* produced in-house here at Defiance, based on captured Clan technology, but given the time and costs involved, it would simply be more economical to request captured Clan technology from LAAF sources and/or purchase them direct from Kell's Wolves or Diamond Shark sources. That is, if we opt to pursue a production series without changes.)

With greater reach than standard SRMs, the GD Strike Suits that debuted in 3073 were able to strike at incoming enemy forces earlier than expected, and with a three-flight magazine, the suits were even able to maintain sufficient firepower to scatter infantry and give pause to lighter 'Mechs. The surprise factor of these suits briefly threw off the assault by Precentor Berith's elite Opacus Venatori, and may have prompted his more diligent sweep of the surrounding cities and countryside for further resistance. With room for a second battle claw, and retaining their anti-personnel mounts, the GD Strike Suits could even manage better against infantry forces in close quarters, and often inflicted significant casualties among the supporting troops that accompanied Berith's 3074 attack. Massive damage to the GDT production lines in 3074, coupled with our efforts to move the entire operation to Furillo now that the legalities have been cleared up, have left the future of the GD Strike Suit up in the air, but should production resume at some point in the future, one likely alteration is the exchange of the Clan-spec SRMs for more easily adapted Inner Sphere launchers, or—as remarked above—we could look into establishing a steady source with the more Inner Sphere-friendly Clans.


Type: Gray Death "Strike Suit" Manufacturer: Gray Death Technologies Primary Factory: Glengarry

Tech Base: Mixed (Experimental) Chassis Type: Humanoid Weight Class: Medium Maximum Weight: 1,000 kg Battle Value: 63

Swarm/Leg Attack/Mechanized/AP: Yes/Yes/Yes/Yes Notes: The Advanced SRM must be jettisoned before the GD Strike Suit can make anti-BattleMech Leg or Swarm Attacks

Equipment		Slots	Mass
Chassis:			175 kg
Motive System:			
Ground MP:	3		80 kg
Jump MP:	0		0 kg
Manipulators:			•
Right Arm:	Battle Claw		15 kg
Left Arm:	Battle Claw		15 kg
Armor:	Standard		450 kg
Armor Value: 9 + 1 (T	rooper)		-

		Slots	
Weapons and Equipment	Location	(Capacity)	Mass
Light TAG (60 shots)	RA	1	35 kg
Anti-Personnel Weapon Mount	LA	1	5 kg
Detachable			-
Advanced SRM-3 (C) (3 shots)	Body	4	220 kg



### FENRIR "LONGSHOT"

Field Testing Summation: Custom Fenrir Standard Hybrid Refit Producer/Site: TharHes Industries, Tharkad Supervising Technician: Dr. Norman Mundayne Project Start Date: 3076 Non-Production Equipment Analysis:

Battle Armor C<sup>3</sup> System Clan LRM 5 Launchers

#### Overview

TharHes Industries of Tharkad unveiled their experimental refit of the Fenrir battlesuit in 3076, introducing the LAAF to a design that offered its operator a much greater attack range and even a forty percent increase in armor protection, plus the benefit of unprecedented lance-level battlefield coordination.

Based on specifications uncovered after the liberation of Tharkad from Blakist occupation forces, TharHes' resident battle armor technologies experts reverse engineered a working example of battle armor  $C^3$  gear which was quickly adapted to the Fenrir's assault-size frame. This equipment, which makes it possible for a battlesuit squad so equipped to act as its own element in a  $C^3$  network, worked well in aiding friendly 'Mech forces through numerous tactical simulations.

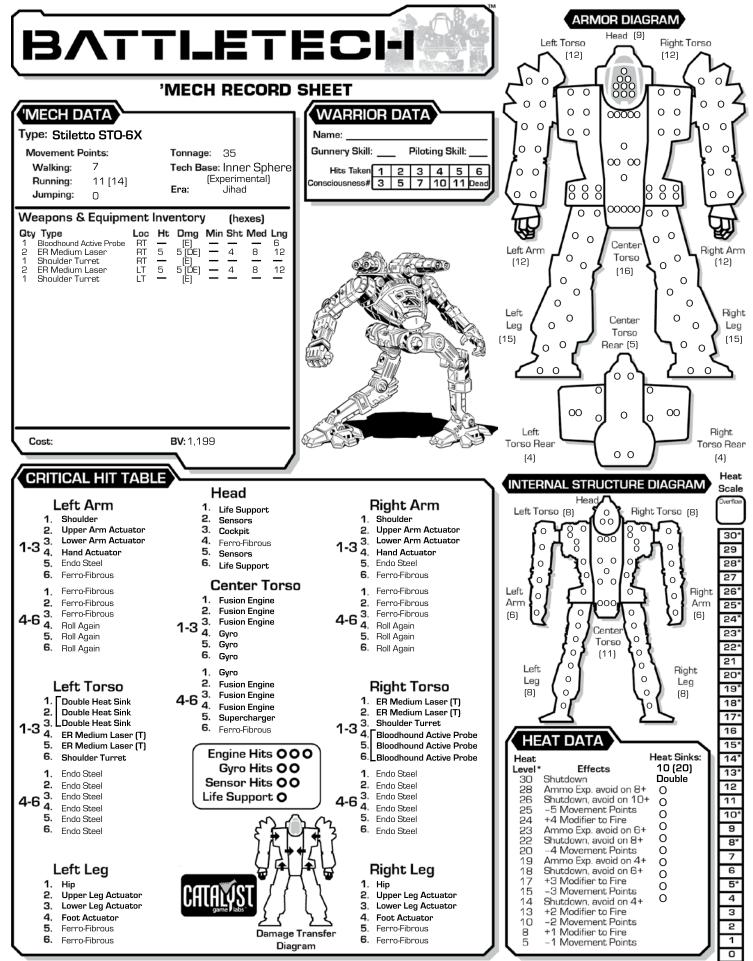
In addition, TharHes engineers removed the Fenrir's trademark configurable dorsal turret, and replaced it with a fixed mount for a pair of Clan-spec five-tube LRM launchers. These weapons enable the Fenrirs to engage targets at distances greater than most opponents expect from armored infantry, while also allowing the suits to deliver accurate fire at point-blank range. This last feature is what gives these Fenrir prototypes their "Longshot" designation, and makes a well-coordinated squad of these suits as dangerous as many fire support vehicles.

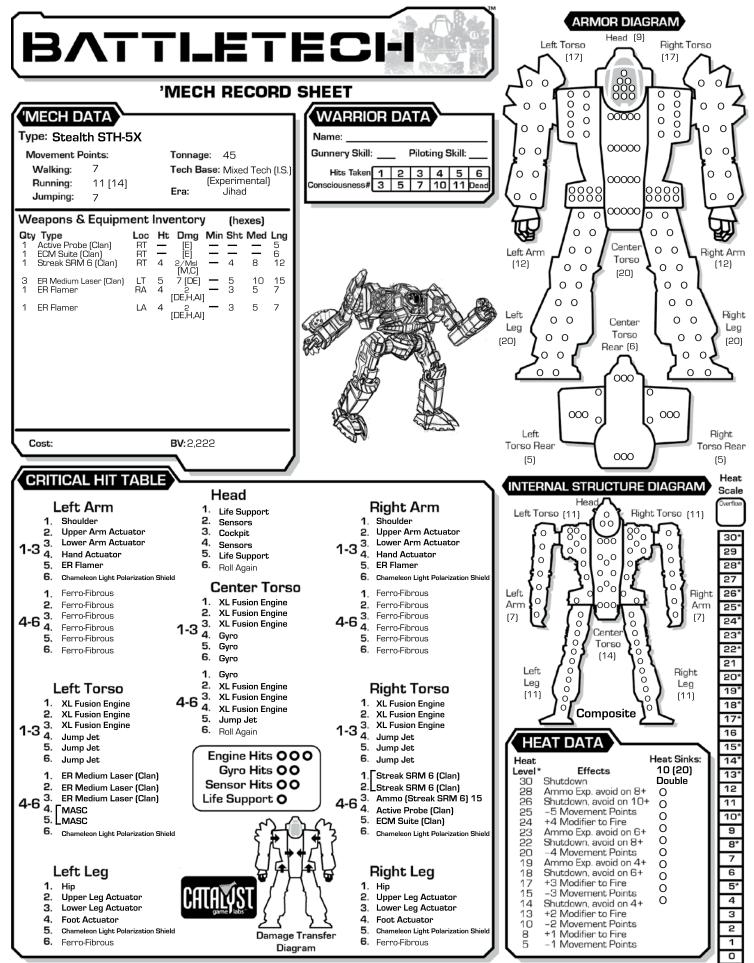
Not surprisingly, TharHes has been hard-pressed to manufacture even a full platoon of their prototype Fenrir Longshot suits, thanks to the technological sophistication of the Clan-spec launchers and the resource-expensive, distributed-node battlesuit C<sup>3</sup> gear. Indeed, given the company's ongoing focus on post-occupation recovery, it may be some time before we see full scale production of anything approximating the Longshots' capabilities. Type: Fenrir "Longshot" Manufacturer: TharHes Industries Primary Factory: Tharkad

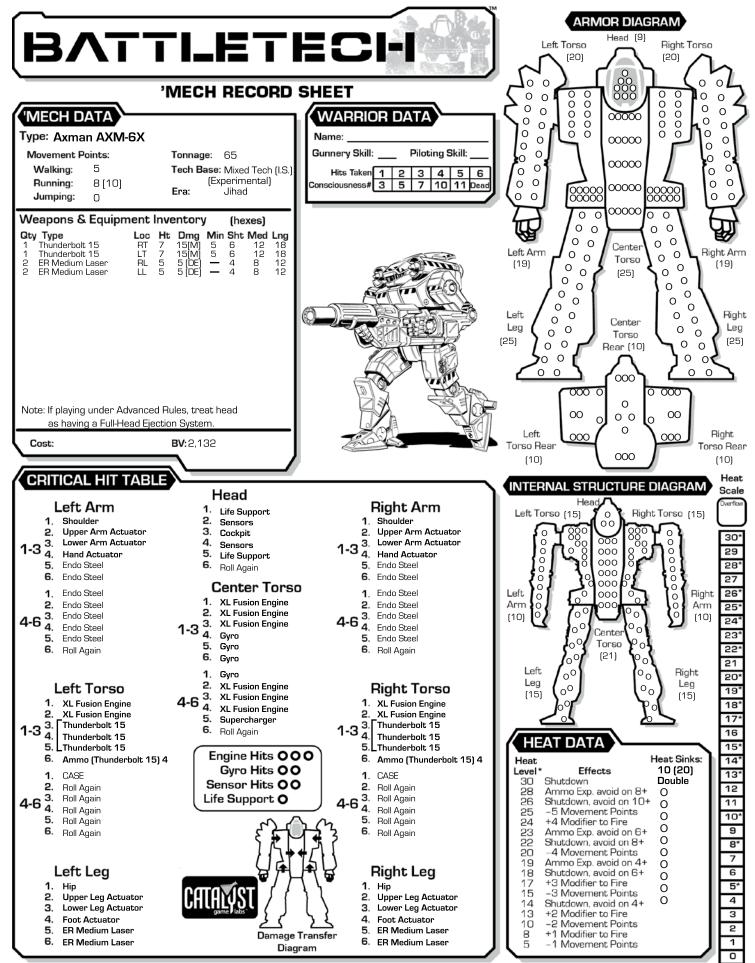
Tech Base: Inner Sphere (Experimental) Chassis Type: Quad Weight Class: Assault Maximum Weight: 2,000 kg Battle Value: 120 Swarm/Leg Attack/Mechanized/AP: No/No/No/No Notes: None

Equipment		Slots	Mass
Chassis:			550 kg
Motive System:			
Ground MP:	4		320 kg
Jump MP:	0		0 kg
Manipulators:			
Right Arm:	N/A		0 kg
Left Arm:	N/A		0 kg
Armor: Armor Value: 7 + 1 (Trooper)	Standard		350 kg

		Slots	
Weapons and Equipr	nent Locatio	n (Capacity)	Mass
2 LRM 5s (C) (2 shots e	each) Body	10	516 kg
Battle Armor C <sup>3</sup> Syster	n Body	1	250 kg

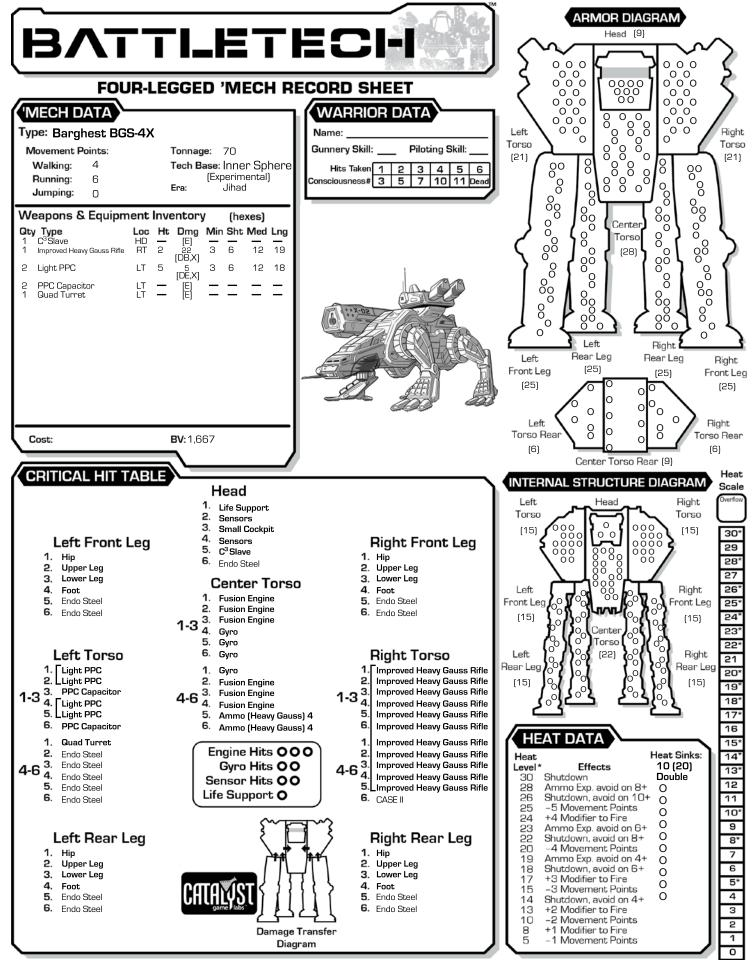


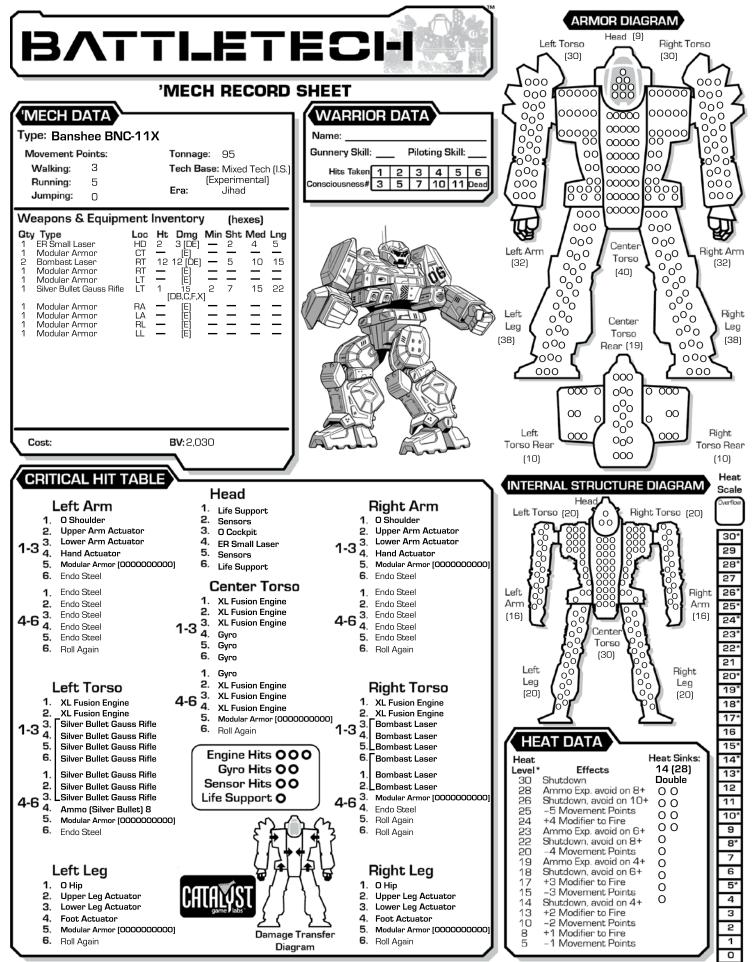


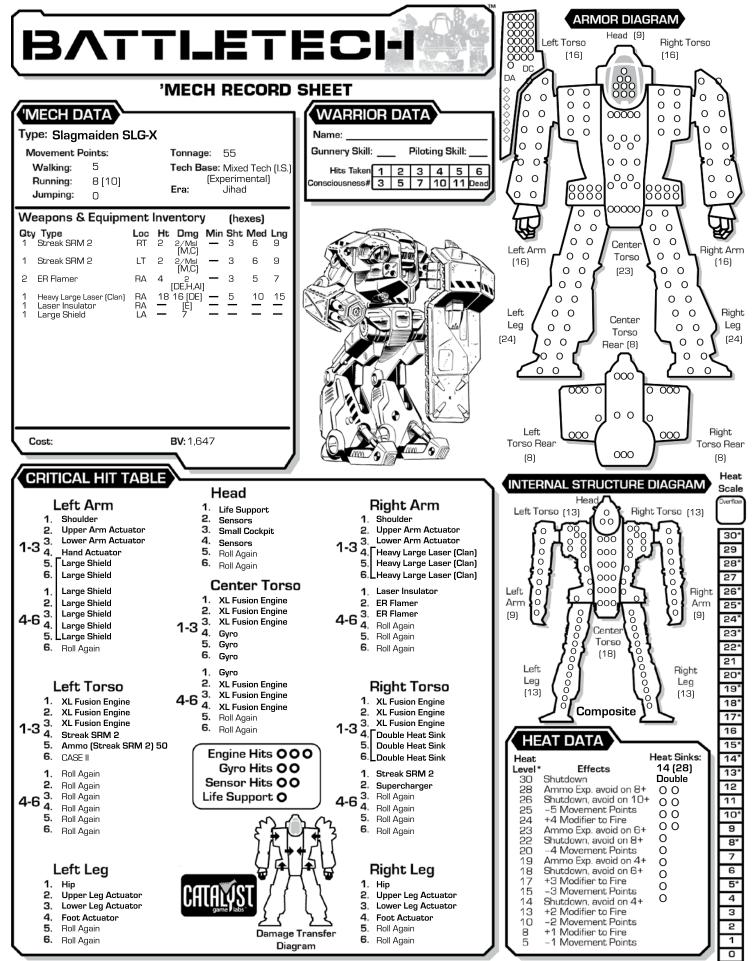


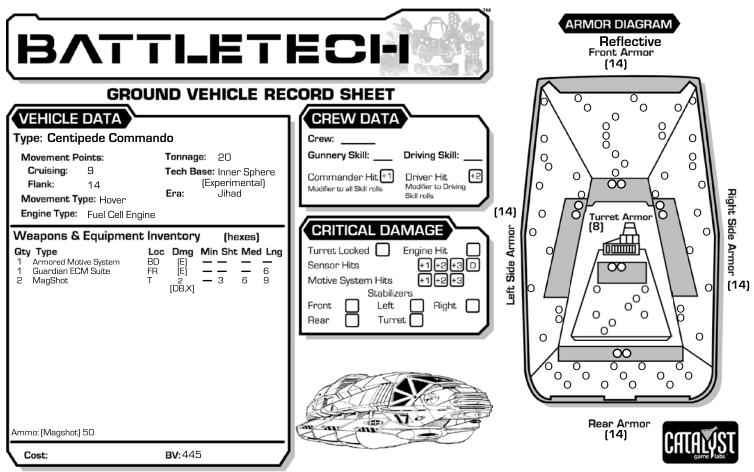
BATTLETECH	HANDHELD WEAPONS	CATAXIST
Light Autocannon Weapon (6.5 tons)		

Light Autocannon Weapon (6.5 tons) Weapons & Equipment Inventory (hexes) Qty Type Ht Dmg Min Sht Med Lng 1 Light AC/5 1 5 [DB] — 5 10 15	
Enhanced LRM Weapon (6.5 tons)         Weapons & Equipment Inventory       (hexes)         Gty Type       Ht       Dmg       Min       Sht       Med       Lng         1       NLRM 10       2       1/Msl.       3       7       14       21         [M,C,S]	
ER Medium Laser Weapon (6.5 tons)Weapons & Equipment Inventory(hexes)Gty TypeHtDmgMinShtMedLng1ER Medium Laser55 [DE]-4812	'IStandard () () () () () () () () []
Heavy Flamer Weapon (6.5 tons)Weapons & Equipment Inventory(hexes)Qty TypeHtDmgMinShtMedLng3Heavy Flamer54-234[DE,H,AI]	Armor:         BV: 81           16         16           Standard         0
Fluid Gun Weapon (6.5 tons)         Weapons & Equipment Inventory (hexes)         Qty Type       Ht Dmg Min Sht Med Lng         2 Fluid Gun       0 * - 1 2 3         [DB,S]	Armor:         BV: 28           Standard         O
LRM Weapons (6.5 tons)         Weapons & Equipment Inventory       (hexes)         Oty Type       Ht       Dmg       Min       Sht       Med       Lng         3       LRM 5       2       1/Msl.       6       7       14       21         [M,C,S]	
MML Weapon (6.5 tons)         Weapons & Equipment Inventory (hexes)         Gty Type       Ht       Dmg       Min       Sht       Med       Lng         1       MML 7       4       [M,C,S]       LRM       1/Msl.       6       7       14       21         SRM       2/Msl.       —       3       6       9	
Streak SRM Weapon (6.5 tons)         Weapons & Equipment Inventory       (hexes)         Gty Type       Ht       Dmg       Min       Sht       Med       Lng         1       Streak SRM 6       4       2/Msl.       -       3       6       9         [M,C,S]       -       -       3       6       9	Armor:         BV: 132           16         0         <
Weapons & Equipment Inventory         (hexes)           Qty Type         Ht         Dmg         Min         Sht         Med         Lng	Armor: Ammo: BV: O O O O O O O O O O O O O O O O O









		ATTACK DIRECTION		2D6 Roll	EFFECT*		
2D6 Roll	FRONT	REAR	SIDES	2–5	No effect		
2*	Front (critical)	Rear (critical)	Side (critical)	6-7		+1 modifier to all Driving Skill	
3	Front†	Rear†	Side†	8–9		age; -1 Cruising MP, +2 modif	ier to a
4	Front	Reart	Side†		Driving Skill Rol		
5	Right Side <sup>†</sup>	Left Side†	Front	10-11		only half Cruising MP (round the	fraction
6	Front	Rear	Side			all Driving Skill Rolls	
7	Front	Rear	Side	12+		no movement for the rest of	the gan
8	Front	Rear	Side (critical)*		Vehicle is immo	bile.	
9	Left Side†	Right Side†	Rear†	Attack Direction	Modifier:	Vehicle Type Modifiers:	
10	Turret	Turret	Turret	Hit from rear	+1	Tracked, Naval	+0
11	Turret	Turret	Turret	Hit from the sides	+2	Wheeled	+2
12*	Turret (critical)	Turret (critical)	Turret (critical)			Hovercraft, Hydrofoil	+3
						WiGE	+4
or 8 for side attacks on the Ground Com sult of 12 on the Gro imret, a 12 indicates a vehicle may suffer section, but the attac <i>Warfare</i> for more i e hits strike the side	apply damage normally to the abat Vehicle Critical Hits Table be ound Combat Vehicles Hit Locati the chance of a critical hit on ti motive system damage even if it acking player also rolls once on t nformation). Apply damage at th	armor in that section. The at low (see <i>Combat</i> , p. 192 in i on Table may inflict critical hit he side corresponding to the s armor remains intact. Apply he Motive System Damage Ta e end of the phase in which ti tion. For example, if an attaci	/ damage normally to the armor in ble at right (see <i>Combat</i> , p. 192 in he damage takes effect. < hits the right side, all Side results	modifier can only be : a +1 modifier, that is has no additional effe inflicted from the Mol to 0, it cannot move addition, all motive sy occurred. For exampl Weapon Attack Phas immobile target modi	spplied once. For exa the only time that pa ct. This means the m tive System Damage for the rest of the ga stem damage takes is and the first unit in fier would not apply fi Physical Attack Phas	ies are cumulative. However, each I mple, if a roll of 6-7 is made for a w ritcular +1 can be applied; a subsec assimum Driving Skill Roll modifier th Table is +6. If a unit's Cruising MP is me, but is not considered an immot effect at the end of the phase in whi cacking the same Combat Vehicle du flicts motive system demage and rol or the second unit. However, the -4 se. If a hover vehicle is rendered immit ka and is destroyed.	ahicle, infl quent roll at can be s reduced bile target ch the da ring the ls a 12, t modifier

### GROUND COMBAT VEHICLE CRITICAL HITS TABLE

LOCATION HIT


2D6 Roll	FRONT
2–5	No Critical Hit
6	Driver Hit
7	Weapon Malfunction
8	Stabilizer
9	Sensors
10	Commander Hit
11	Weapon Destroyed
12	Crew Killed

SIDE No Critical Hit Cargo/Infantry Hit Weapon Malfunction Crew Stunned Stabilizer Weapon Destroyed Engine Hit Fuel Tank\* REAR No Critical Hit Weapon Malfunction Cargo/Infantry Hit Stabilizer Weapon Destroyed Engine Hit Ammunition \*\* Fuel Tank \*

### TURRET

No Critical Hit Stabilizer Turret Jam Weapon Malfunction Turret Locks Weapon Destroyed Ammunition \*\* Turret Blown Off

\*If Combat Vehicle has ICE engine only. If Combat Vehicle has a fusion engine, treat this result as Engine Hit. \*\* If Combat Vehicle carries no ammunition, treat this result as Weapon Destroyed.



		ATTACK DIRECTION		2D6 Roll	EFFECT*		
2D6 Roll	FRONT	REAR	SIDES	2–5	No effect		
2*	Front (critical)	Rear (critical)	Side (critical)	6–7		+1 modifier to all Driving Skill	
3	Front	Rear†	Side†	8–9		age; -1 Cruising MP, +2 modif	ier to all
4	Front	Reart	Side†		Driving Skill Rol		
5	Right Side <sup>†</sup>	Left Side†	Front†	10-11		only half Cruising MP (round the	fractions
6	Front	Rear	Side			all Driving Skill Rolls	
7	Front	Rear	Side	12+		no movement for the rest of	the game
8	Front	Rear	Side (critical)*		Vehicle is immo	bile.	
9	Left Side†	Right Side†	Rear†	Attack Direction	Modifier:	Vehicle Type Modifiers:	
10	Turret	Turret	Turret	Hit from rear	+1	Tracked, Naval	+0
11	Turret	Turret	Turret	Hit from the side	s +2	Wheeled	+2
12*	Turret (critical)	Turret (critical)	Turret (critical)			Hovercraft, Hydrofoil	+3
						WiGE	+4
*A result of 2 or 12 (or an B if the attack strikes the side) may inflict a critical hit on the vehicle. For each result of 2 or 12 (or 8 for side attacks), apply damage normally to the armor in that section. The attacking player then automatically rolls once on the Ground Combat Vehicle Htts Table below (see <i>Combat</i> , p. 192 in <i>Total Warfare</i> for more information). A result of 12 on the Ground Combat Vehicle Htts Table below (see <i>Combat</i> , p. 192 in <i>Total Warfare</i> for more information). The vehicle may suffer motive system damage even if its armor remains intact. Apply damage normaly to the armor in that section, but the attacking player also rolls once on the Motive System Damage Table at right (see <i>Combat</i> , p. 192 in <i>Total Warfare</i> for more information). Apply damage at the end of the phase in which the damage takes effect. Side the sinke the right side armor. If the vehicle has no turret, a turret hit strikes the armor on the side attacked.							

	GROUND	COMBAT VEHICLE	CRITICAL HITS TAB	LE
		LOCA	TION HIT	
11	FRONT	SIDE	REAR	TURRET

2D6 Roll	FRONT
2-5	No Critical Hit
6	Driver Hit
7	Weapon Malfunction
8	Stabilizer
9	Sensors
10	Commander Hit
11	Weapon Destroyed
12	Crew Killed

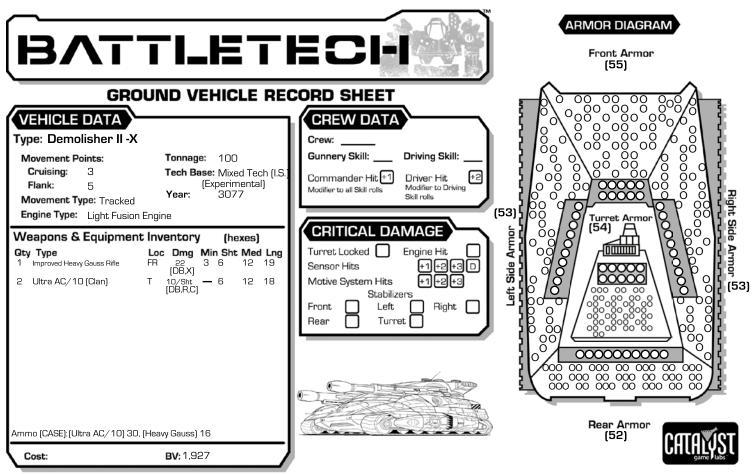
SIDE No Critical Hit Cargo/Infantry Hit Weapon Malfunction Crew Stunned Stabilizer Weapon Destroyed Engine Hit Fuel Tank\*

No Critical Hit Weapon Malfunction Cargo/Infantry Hit Stabilizer Weapon Destroyed Engine Hit Ammunition \*\* Fuel Tank \*

#### TURRET No Critical Hit

Stabilizer Turret Jam Weapon Malfunction Turret Locks Weapon Destroyed Ammunition \*\* Turret Blown Off

\*If Combat Vehicle has ICE engine only. If Combat Vehicle has a fusion engine, treat this result as Engine Hit. \*\* If Combat Vehicle carries no ammunition, treat this result as Weapon Destroyed.



		ATTACK DIRECTION		2D6 Roll	EFFECT *		
2D6 Roll	FRONT	REAR	SIDES	2–5	No effect		
2*	Front (critical)	Rear (critical)	Side (critical)	6-7		+1 modifier to all Driving Skill	
3	Front†	Rear†	Side†	8–9		age; -1 Cruising MP, +2 modif	ier to a
4	Front	Rear†	Side†		Driving Skill Rol		
5	Right Side <sup>†</sup>	Left Side†	Front	10-11		only half Cruising MP (round the	fraction
6	Front	Rear	Side			all Driving Skill Rolls	
7	Front	Rear	Side	12+		no movement for the rest of	the gan
8	Front	Rear	Side (critical)*		Vehicle is immo	bile.	
9	Left Side†	Right Side†	Rear†	Attack Direction	Modifier:	Vehicle Type Modifiers:	
10	Turret	Turret	Turret	Hit from rear	+1	Tracked, Naval	+0
11	Turret	Turret	Turret	Hit from the side		Wheeled	+2
12*	Turret (critical)	Turret (critical)	Turret (critical)			Hovercraft, Hydrofoil	+3
						WiGE	+4
(or 8 for side attacks ce on the Ground Con result of 12 on the Gr turnet, a 12 indicates he vehicle may suffer it section, but the att al Warfare for more ide hits strike the side	s), apply damage normally to the obst Vehicle Critical Hits Table be ound Combat Vehicles Hit Locati s the chance of a critical hit on ti motive system damage even if it acking player also rolls once on ti information). Apply damage at th	armor in that section. The at low (see <i>Combat</i> , p. 192 in J on Table may inflict critical hit he side corresponding to the s armor remains intact. Apply he Motive System Damage Ta e end of the phase in which t tion. For example, if an attaci	y damage normally to the armor in able at right (see <i>Combat</i> , p. 192 in he damage takes effect. k hits the right side, all Side results	modifier can only be a +1 modifier, that is has no additional eff inflicted from the Mt to D, it cannot move addition, all motives occurred. For examy Waapon Attack Pha immobile target moo take effect during th	applied once. For exa s the only time that pa ect. This means the n brive System Damage for the rest of the ga system damage takes ole, if two units are at se and the first unit in difier would not apply fi	jes are cumulative. However, each I mple, if a roll of 6-7 is made for a virticular +1 can be applied; a subsec naximum Driving Skill Roll modifier th Table is +6. If a unit's Cruising MP is me, but is not considered an immot effect at the end of the phase in whi cacking the same Combat Vehicle du flicts motive system damage and noi no the second unit. However, the -4 se. If a hover vehicle is rendered im is and is destroyed.	ehicle, infl quent roll of at can be reduced bile target ich the da uring the lls a 12, the modifier

### GROUND COMBAT VEHICLE CRITICAL HITS TABLE

LOCATION HIT

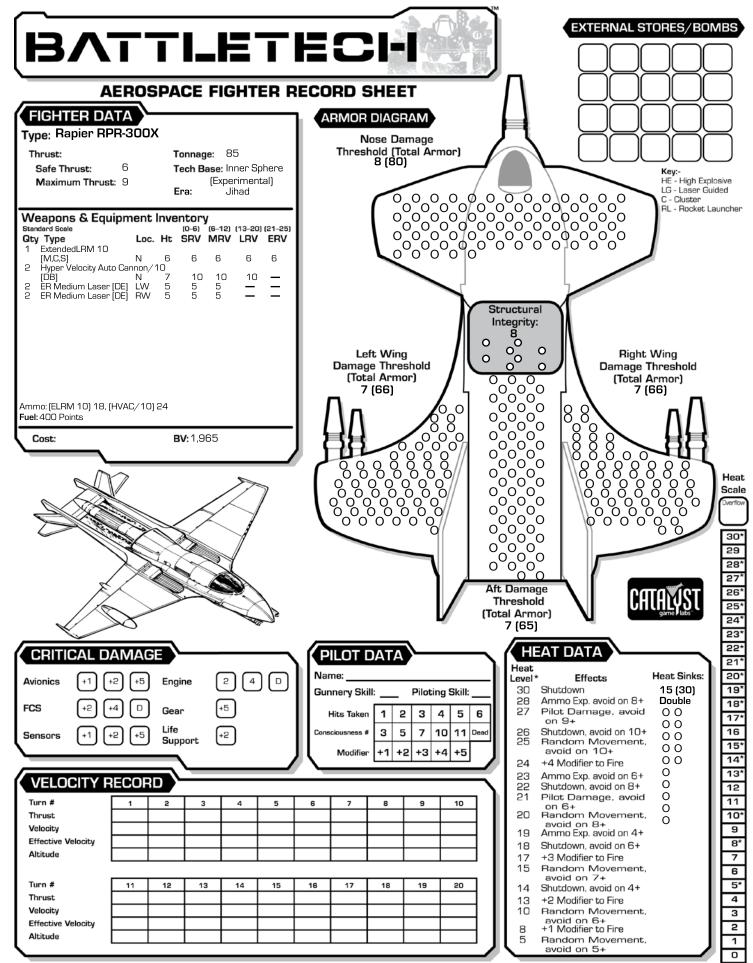
2D6 Roll	FRONT
2-5	No Critical Hit
6	Driver Hit
7	Weapon Malfunction
8	Stabilizer
9	Sensors
10	Commander Hit
11	Weapon Destroyed
12	Crew Killed


SIDE No Critical Hit Cargo/Infantry Hit Weapon Malfunction Crew Stunned Stabilizer Weapon Destroyed Engine Hit Fuel Tank\* REAR No Critical Hit Weapon Malfunction Cargo/Infantry Hit Stabilizer Weapon Destroyed Engine Hit Ammunition\*\* Fuel Tank\*

#### TURRET No Critical Hit Stabilizer Turret Jam Weapon Malfunction Turret Locks Weapon Destroyed Ammunition \*\*

Turret Blown Off

\*If Combat Vehicle has ICE engine only. If Combat Vehicle has a fusion engine, treat this result as Engine Hit. \*\* If Combat Vehicle carries no ammunition, treat this result as Weapon Destroyed.





BATTLET	TECH	BATTLE ARMOR RECORD SHEET (Experimental)
BATTLE ARMOR: SQUAD/POINT 1         Type: Gray Death "Strike Suit"Era: Jihad         Gunnery Skill:         Anti-'Mech Skill:         Ground MP: 3         Weapons & Equip.       Dmg Min Sht Med Lng         Advanced SRM 3 (Clan) [Body]2/Msl [M.C]       4       8       12         Ammo 0 0 0       5       5	1 000000000 2 0000000000 3 000000000	LEG ATTACKS TABLEBATTLE ARMORBASE TO-HITTROOPERS ACTIVEMODIFIER4-603+22+51+7
Battle Claw (2) [E] IS Light TAG D [S] - 3 6 9 Mechanized: Swarm: Leg: AP: C BATTLE ARMOR: SQUAD/POINT 2 Type: Gray Death "Strike Suit"Era: Jihad	4 ∰ ●00000000 Cost: BV: 329/63 1 ∰ ●000000000	SWARM ATTACKS TABLEBATTLE ARMORBASE TO-HITTROOPERS ACTIVEMODIFIER4-6+21-3+5
Gunnery Skill:       Anti-'Mech Skill:         Ground MP:       3         Weapons & Equip.       Dmg Min Sht Med Lng         Advanced SRM 3 [Clan] (Body)2/Msl [M.C]       4       8       12         Advanced SRM 3 [Clan] (Body)2/Msl [M.C]       4       8       12         Ammo 0 0 0       Battle Claw (2)       [E]       —       —       —         IS Light TAG       0 [S]       —       3       6       9         Mechanized:       Swarm:       Leg:       AP:       P	2 000000000 3 000000000 4 000000000	SWARM ATTACK MODIFIERS TABLEATTACKING ENEMY BATTLE ARMOR TROOPERS ACTIVEFRIENDLY MECHANIZED BATTLE ARMOR TROOPERS ACTIVE1234566+0+0+0+1+25+0+0+0+1+2+34+0+0+1+2+3+43+0+1+2+3+43+0+1+2+3+4
BATTLE ARMOR: SQUAD/POINT 3         Type: Gray Death "Strike Suit"Era: Jihad         Gunnery Skill:       Anti-'Mech Skill:         Ground MP:       3         Weapons & Equip.       Dmg Min Sht Med Lng         Advanced SRM 3 (Clan) (Body) 2/Msl [M,C]       4       8       12         Ammo 0 0 0       0	Cost: BV: 329/63	2         +1         +2         +3         +4         +5         +6           1         +2         +3         +4         +5         +6         +7           BATTLE ARMOR EQUIPMENT           Claws with magnets         -1           SITUATION *           'Mech prone         -2           'Mech or vehicle immobile         -4           Vehicle         -2           *Modifiers are cumulative
Battle Claw (2) [E] IS Light TAG D [S] - 3 6 9 Mechanized: Swarm: Leg: AP: AP: AP: AP: AP: AP: AP: AP: AP: AP	4 ∰ ●00000000 Cost: BV: 329/63 1 ∰ ●00000000	SWARM ATTACKS HIT LOCATION TABLE           2D6         BIPEDAL LOCATION         FOUR-LEGGED LOCATION           2         Head         Head           3         Rear Center Torso         Front Right Torso           4         Rear Right Torso         Rear Center Torso           5         Front Right Torso         Rear Right Torso
Ground MP: 3 Weapons & Equip. Dmg Min Sht Med Lng Advanced SRM 3 (Clan) (Body)2/Msl (M.C) — 4 8 12 Ammo 0 0 0 Battle Claw (2) [E] — — — — IS Light TAG 0 [S] — 3 6 9 Mechanized: Swarm: Leg: AP: C		<ul> <li>6 Right Arm Front Right Torso</li> <li>7 Front Center Torso</li> <li>8 Left Arm Front Center Torso</li> <li>9 Front Left Torso</li> <li>10 Rear Left Torso</li> <li>11 Rear Center Torso</li> <li>12 Head Head</li> </ul> TRANSPORT POSITIONS TABLE
BATTLE ARMOR: SQUAD/POINT 5 Type: Gray Death "Strike Suit"Era: Jihad Gunnery Skill: Anti-'Mech Skill: Ground MP: 3 Weapons & Equip. Dmg Min Sht Med Lng Advanced SRM 3 (Clan) [Body] 2/Msl [M.C] — 4 8 12 Ammo 0 0 0	Cost: BV: 329/63 1 ∰ ●000000000 2 ∰ ●000000000 3 ∰ ●000000000	TROOPER     'MECH     VEHICLE       NUMBER     LOCATION     LOCATION       1     Right Torso     Right Side       2     Left Torso     Right Side       3     Right Torso (rear)     Left Side       4     Left Torso (rear)     Left Side       5     Center Torso (rear)     Rear       6     Center Torso     Rear       TROOPER       NUMBER     LARGE SUPPORT       1     Right Side (Unit 1/Unit 2)
Battle Claw (2)       [E]       —       …	<b>4 € 0</b> 0000000000000000000000000000000	1       Hight Side [Unit 1/Unit 2]         2       Right Side [Unit 1/Unit 2]         3       Left Side [Unit 1/Unit 2]         4       Left Side [Unit 1/Unit 2]         5       Rear [Unit 1/Unit 2]         6       Rear [Unit 1/Unit 2]         *Unit 1 and Unit 2 represent two battle armor units

BATTLET		BATTLE ARMOR RECORD SHEET (Experimental)
BATTLE ARMOR: SQUAD/POINT 1	<u> </u>	LEG ATTACKS TABLE
Type: Fenrir "Longshot" Era: Jihad		BATTLE ARMOR BASE TO-HIT
Gunnery Skill: Anti-'Mech Skill:		TROOPERS ACTIVE MODIFIER
Ground MP: 4	2 🐁 • • • • • • • • • • • • • • • • • •	4-6 O 3 +2
Weapons & Equip.         Dmg Min Sht Med Lng           BC <sup>3</sup> [E]         7         7           LBM 5 (Clan)         1/Mel/MCSI         7         14         21		2 +5
Ammo O O	3 🎄 🖸 0000000	1 +7
LRM 5 (Clan) 1/Msi (M.C.S) — 7 14 21 Ammo 0 0	4 🍕 • 00000000	SWARM ATTACKS TABLE
Mechanized: Swarm: Leg: AP:		BATTLE ARMOR BASE TO-HIT
	Cost: BV: 624/120	TROOPERS ACTIVE MODIFIER
BATTLE ARMOR: SQUAD/POINT 2		4-6 +2 1-3 +5
Type: Fenrir "Longshot" Era: Jihad	1 4 0000000	
Gunnery Skill: Anti-'Mech Skill:	2 4 0000000	SWARM ATTACK MODIFIERS TABLE
Ground MP: 4 Weapons & Equip. Dmg Min Sht Med Lng		ATTACKING ENEMY FRIENDLY MECHANIZED BATTLE
BC3         EI         —         …	3 50000000	BATTLE ARMOR ARMOR TROOPERS ACTIVE TROOPERS ACTIVE 1 2 3 4 5 6
Ammo D O LRM 5 (Clan) 1/Ms (M.C.S) 7 14 21		6 +0 +0 +0 +0 +1 +2 5 +0 +0 +0 +1 +2 +3
Ammo O O	4 🍕 • 0000000	4 +0 +0 +1 +2 +3 +4
Mechanized: Swarm: Leg: AP:		3 +0 +1 +2 +3 +4 +5 2 +1 +2 +3 +4 +5 +6
	Cost: BV: 624/120	1 +2 +3 +4 +5 +6 +7
BATTLE ARMOR: SQUAD/POINT 3		BATTLE ARMOR EQUIPMENT
Type: Fenrir "Longshot" Era: Jihad	1 4 0000000	Claws with magnets -1
Gunnery Skill: Anti-'Mech Skill:		SITUATION*
Ground MP: 4 Weapons & Equip. Dmg Min Sht Med Lng	2 🖗 0000000	Mech prone –2 Mech or vehicle immobile –4
BC <sup>3</sup> [E]         —         #         #         #         #         #         #         #         #         #         #         #         #         #         # </td <td>3 4 0000000</td> <td>Vehicle –2</td>	3 4 0000000	Vehicle –2
Ammo D O LRM 5 (Clan) 1/Ms (M.C.S) 7 14 21		*Modifiers are cumulative
Ammo O O	4 . 0000000	
Mechanized: Swarm: Leg: AP:		SWARM ATTACKS HIT LOCATION TABLE
	Cost: BV: 624/120	2D6 BIPEDAL FOUR-LEGGED ROLL LOCATION LOCATION
BATTLE ARMOR: SQUAD/POINT 4		2 Head Head 3 Rear Center Torso Front Right Torso
Type: Fenrir "Longshot" Era: Jihad	1 5 0000000	4 Rear Right Torso Rear Center Torso 5 Front Right Torso Rear Right Torso
Gunnery Skill: Anti-'Mech Skill:	2 4 0000000	6 Right Arm Front Right Torso
Ground MP: 4 Weapons & Equip. Dmg Min Sht Med Lng		7 Front Center Torso Front Center Torso 8 Left Arm Front Left Torso
BC <sup>3</sup> [E]	3 4 0000000	9 Front Left Torso Rear Left Torso 10 Rear Left Torso Rear Center Torso
Ammo O O LRM 5 (Clan) 1/Msi (M.C.S) — 7 14 21		11 Rear Center Torso Front Left Torso 12 Head Head
Ammo O O	4 4 0000000	
Mechanized: Swarm: Leg: AP:		TRANSPORT POSITIONS TABLE
	Cost: BV: 624/120	TROOPER 'MECH VEHICLE
BATTLE ARMOR: SQUAD/POINT 5	14.0000000	NUMBER         LOCATION         LOCATION           1         Right Torso         Right Side
Type: Fenrir "Longshot" Era: Jihad		2 Left Torso Right Side 3 Right Torso (rear) Left Side
Gunnery Skill: Anti-'Mech Skill: Ground MP: 4	2 4 0000000	4 Left Torso (rear) Left Side 5 Center Torso (rear) Rear 6 Center Torso Rear
Weapons & Equip. Dmg Min Sht Med Lng		6 Center Torso Rear
BC <sup>3</sup> [E]	3 🦓 • 0000000	TROOPER LARGE SUPPORT NUMBER VEHICLE LOCATION*
LRM 5 [Clan] 1/Msi [M.C.S] — 7 14 21 Ammo O 0 LRM 5 [Clan] 1/Msi [M.C.S] — 7 14 21	3 🍇 • 0000000	NUMBER         VEHICLE LOCATION*           1         Right Side (Unit 1/Unit 2)           2         Right Side (Unit 1/Unit 2)
LRM 5 (Clan) 1/Msi [M.C.S] — 7 14 21 Ammo 0 0	3 × •0000000 4 × •0000000	NUMBER         VEHICLE LOCATION*           1         Right Side (Unit 1/Unit 2)