

Design and print your own professional quality poster maps with Adventure Maps!

Just one poster map created from Adventure Maps 1.0 can provide the inspiration for many nights of game play. Simply print your choice of each poster section (A,B,C,D,E, and F), cut them out along the straight edges, and tape them together or mount them on poster board.

A	В	С
D	Е	F

The poster sections in this set were designed with these e-Adventure Tiles sets -

Cave Chambers - Cave Passages
Fungus Caves - Cave Details Vol. 1
Flooded Caves - Multi-Level Caves



Adventure Maps 1.0 - A1



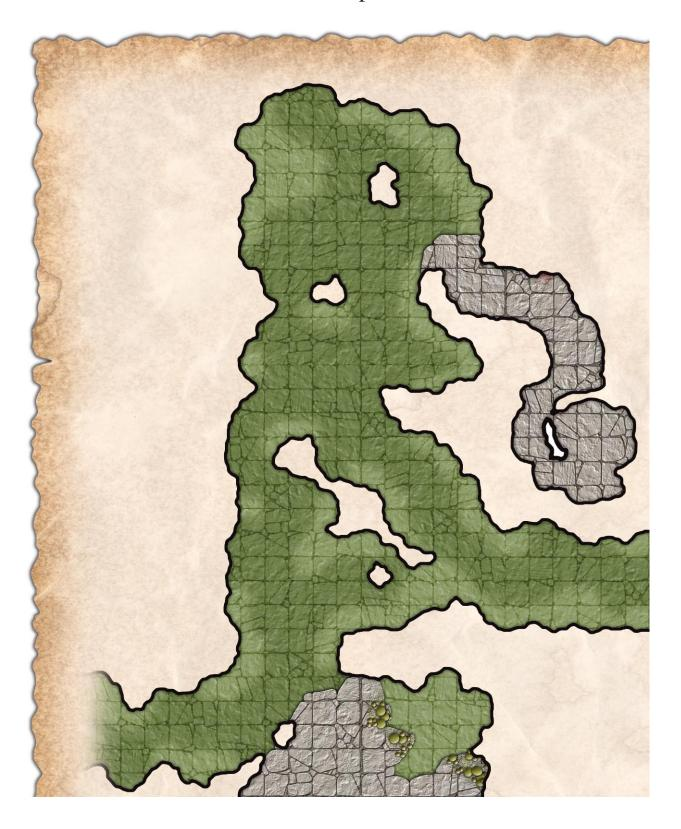
Trim map along straight edges.

Adventure Maps 1.0 - A2




Trim map along straight edges.

Adventure Maps 1.0 - A3



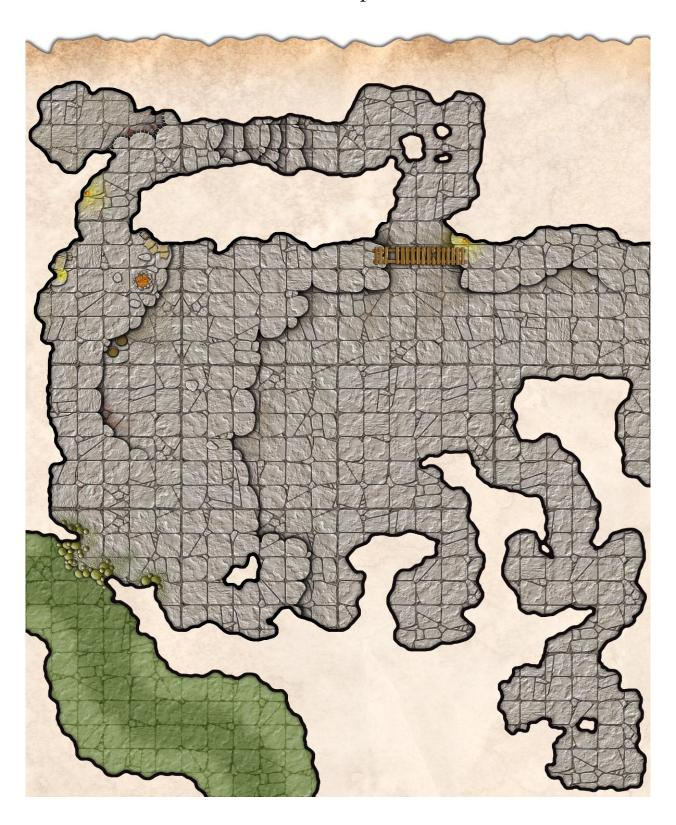
Trim map along straight edges.

Adventure Maps 1.0 - B1




Trim map along straight edges.

Adventure Maps 1.0 - B2




Trim map along straight edges.

Adventure Maps 1.0 - B3




Trim map along straight edges.

Adventure Maps 1.0 - C1




Trim map along straight edges.

Adventure Maps 1.0 - C2




Trim map along straight edges.

Adventure Maps 1.0 - C3



Trim map along straight edges.

Adventure Maps 1.0 - D1




Trim map along straight edges.

Adventure Maps 1.0 - D2




Trim map along straight edges.

Adventure Maps 1.0 - D3



Trim map along straight edges.

Adventure Maps 1.0 - E1



Trim map along straight edges.

Adventure Maps 1.0 - E2




Trim map along straight edges.

Adventure Maps 1.0 - E3




Trim map along straight edges.

Adventure Maps 1.0 - F1




Trim map along straight edges.

Adventure Maps 1.0 - F2



Trim map along straight edges.

Adventure Maps 1.0 - F3



Trim map along straight edges.