

Ptolus

DELUXE SPIRE MAP

Welcome to the **Ptolus Deluxe Spire Map**. Inside you will find twenty five map tiles detailing the dungeons of Goth Gulgamel and the towers of Jabel Shammar. When printed and assembled, these map tiles will create a 32.5 x 47.5 inch version of the Spire poster map included with *Ptolus: Monte Cook's City by the Spire*.

In addition to the twenty five tiles, a single full sized map has been provided for those with access to large format printing.



Ptolus

DELUXE SPIRE MAP

Cartography and design

ED BOURELLE

Ptolus logo and cover pattern illustration

TODD LOCKWOOD

Ptolus created by

MONTE COOK

Editorial assistance

SUE WEINLEIN COOK



For more material on the City by the Spire visit

WWW.PTOLUS.COM

Print:

- The Ptolus Deluxe Spire Map is designed to be printed on your home printer.
- Print all the tiles or only the tiles you need - it is completely up to you.
- Each tile is offered on its own page so you can be selective and print only what you need.
- When printing, make sure that the *Print to Fit Page* option is clicked OFF so that the tiles will retain their scale.

Trim:

- Trim out your Ptolus Deluxe Spire Map tiles with a sharp blade and a strait edge on a safe cutting surface.
- Where indicated, cut the tiles to the dashed line.

Connect:

- Use tape on the back of your Ptolus Deluxe Spire Map tiles to hold them together.
- Spray adhesive can be used to mount your tiles to a poster board.
- Mount the tiles to magnetic sheeting and trim for use on metal surfaces.

Large Format Printing:

- The **Spire Large Format** PDF can be printed by a service provider with large format printing capability. Many copy centers have this capability.
 - The dimensions of this file is 32.5 inches wide by 47.5 inches high.
-

Ptolus Deluxe Spire Map ©2006 Edward Bourelle. All illustration and cartography is ©2006 Monte J. Cook and is used under license. **Ptolus** is a trademark owned by Monte J. Cook and is used here under license from Malhavoc Press. All rights reserved. **SkeletonKey Games** is a trademark owned by Edward Bourelle. All rights reserved. The reproduction or retransmission of any part of this product, without written permission of the copyright holder is expressly forbidden, except for the purpose of reviews. Permission is granted to print this material for personal use only.

Product Code: SKGPDSM01

Map Guide

0 1

0 2

0 3

0 4

0 5


1

2

3

4


5



Each of the map tiles found in this document has a numeric code that places its location within the map as a whole. The code uses the row number and column number to identify each tile as seen in the example below.

2-04


J
Sha



abel mmar



Ptolus Deluxe Spire Map - PDSM 1-03




Ptolus Deluxe Spire Map - PDSM 1-04



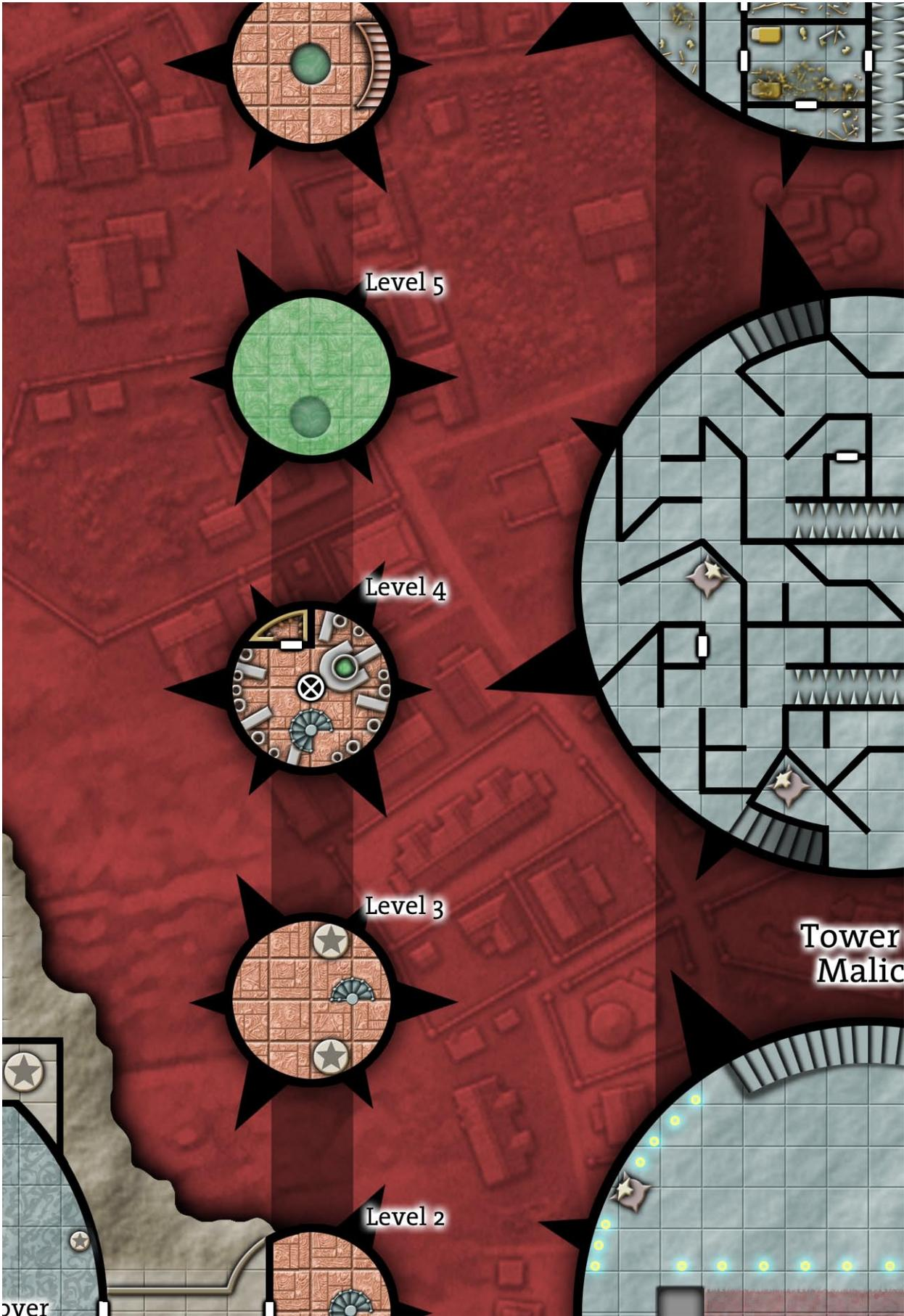
Ptolus Deluxe Spire Map - PDSM 1-05



Ptolus Deluxe Spire Map - PDSM 2-01



Ptolus Deluxe Spire Map - PDSM 2-02



Ptolus Deluxe Spire Map - PDSM 2-03








Ptolus Deluxe Spire Map - PDSM 3-01



Ptolus Deluxe Spire Map - PDSM 3-02



TR



Ptolus Deluxe Spire Map - PDSM 3-04



Ptolus Deluxe Spire Map - PDSM 3-05



Ptolus Deluxe Spire Map - PDSM 4-01



Ptolus Deluxe Spire Map - PDSM 4-02





Ptolus Deluxe Spire Map - PDSM 4-04



Ptolus Deluxe Spire Map - PDSM 4-05



Ptolus Deluxe Spire Map - PDSM 5-01



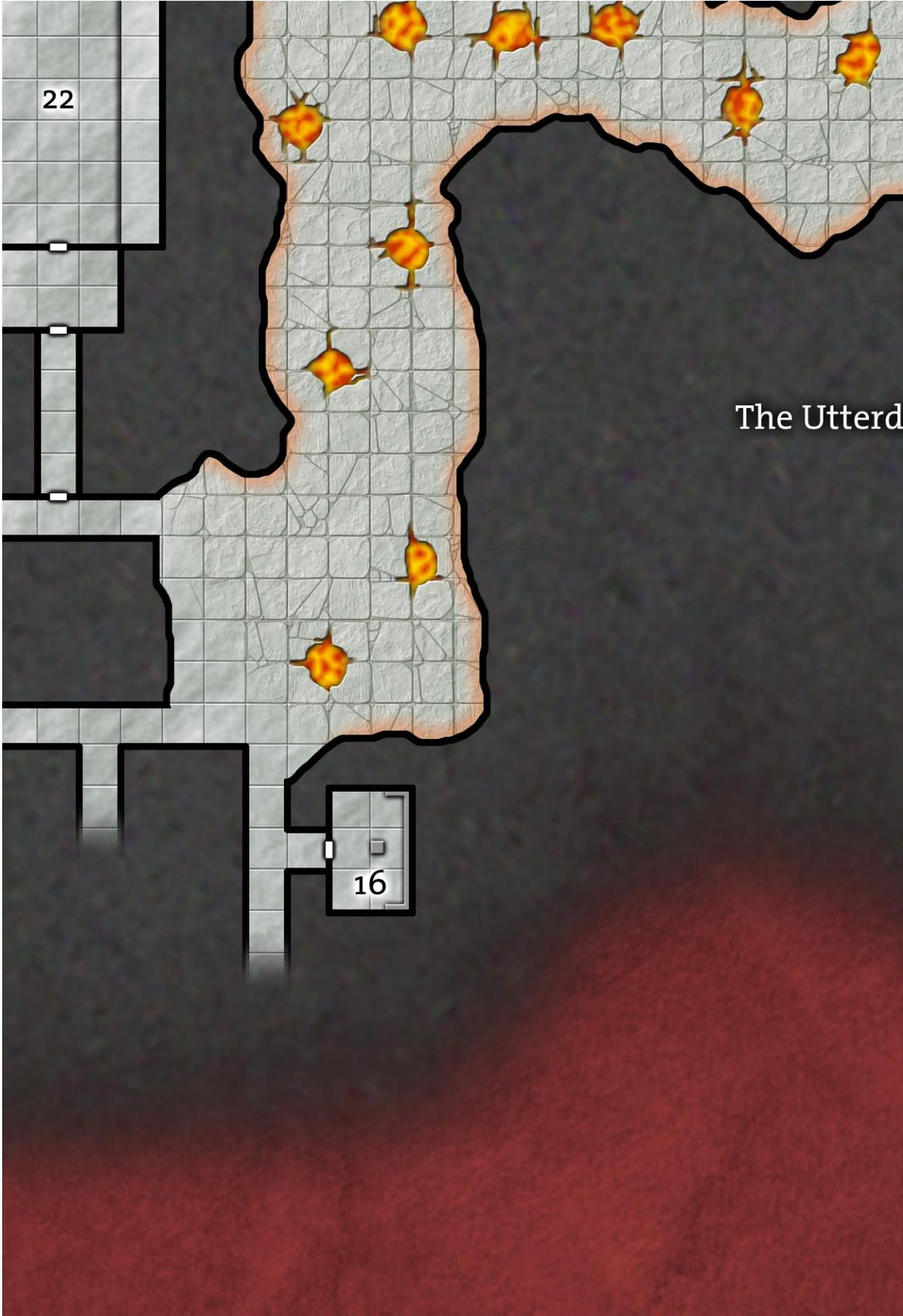
©2006 Monte J. Cook. All rights reserved.

All artwork may be reproduced for personal use only. Art ©2006 Monte J. Cook.


Ptolus Deluxe Spire Map - PDSM 5-02



Ptolus Deluxe Spire Map - PDSM 5-03



Ptolus Deluxe Spire Map - PDSM 5-04



ark

Ptolus Deluxe Spire Map - PDSM 5-05

